

3 National Championships // 8 SEC Championships // 748 All-Time Wins // 3 Heisman Trophy Winners 56 First-Round NFL Draft Picks // 71 First-Team All-Americans // 259 First-Team All-SEC Selections

2022 SCHEDULE			
SEPT. 3	NO. 7 UTAH	W, 29-26	
SEPT. 10	NO. 20 KENTUCKY	L, 16-26	
SEPT. 17	SOUTH FLORIDA	7:30 PM	
Sept. 24	at Tennessee	TBA	
OCT. 1	EASTERN WASHINGTON	12 PM	
OCT. 8	MISSOURI (Homecoming)	TBA	
OCT. 15	LSU	TBA	
Oct. 22	Bye		
Oct. 29	vs. Georgia (Jacksonville)	3:30 PM	
Nov. 5	at Texas A&M	TBA	
NOV. 12	SOUTH CAROLINA	TBA	
Nov. 19	at Vanderbilt	TBA	
Nov. 25	at Florida State	7:30 PM	

TEAM INFORMATION

FLORIDA

Head Coach: Billy Napier

Career Record: 41-13 (27-5 Sun Belt) [5th season]

Overall: 1-1 // Home: 1-1 // Away: 0-0 // Neutral: 0-0

Record at UF: 1-1 (0-1 SEC) [1st season]

Bowl Record: 2-1

Rankings: 18 (AP) / 21 (Coaches)

2022 Record: 1-1, 0-1 SEC

SOUTH FLORIDA

Head Coach: Jeff Scott

Career Record: 4-19 (1-14 AAC) [3rd season]

Record at USF: sam Record vs. UF: 0-1 Bowl Record: N/A

Rankings: NR (AP) / NR (Coaches)

2022 Record: 1-1, 0-0 AAC

SERIES HISTORY

Overall: Florida leads, 2-0

Last Meeting: No. 13 Florida 42, USF 20

(Sept. 11, 2021 - Tampa)

Recent History: Florida, W2
In Gainesville: Florida leads, 1-0
In Tampa: Florida leads, 1-0

NUMBERS OF NOTE

273.8 / 520.0

In six non-conference games since the start of last season, Florida ranks second in the Power Five with 273.8 rushing yards per game and fifth with 520.0 scrimmage yards per game.

13

Florida has won 13-straight regular season non-conference tilts dating back to 2018.







@GatorsFB // #WeChomp







#18 Florida Gators (1-1, 0-1 SEC)

VS.

South Florida Bulls (1-1, 0-0 AAC)

September 17 // 7:30 p.m. // Gainesville, Fla. Ben Hill Griffin Stadium (88,548)

SEC Network

Play-by-Play: Tom Hart Analyst: Jordan Rodgers Reporter: Cole Cubelic Channel (Cox): 68 / 1068 [HD]

Channel (DirecTV): 611 [HD]

Gator IMG Sports Network

Play-by-Play: Sean Kelley Analyst: Shane Matthews Reporter: Tate Casey Station Freq.: Local Affiliates Sirius Channel: 158 or 192

THE STORYLINE

- Florida plays host to South Florida for the second time in school history in the third-ever meeting between the schools.
- The Gators are 2-0 in the all-time series including 1-0 in The Swamp.
- The two teams last met in Tampa in Week 2 of last season (Sept. 11, 2021) with UF prevailing, 42-20. The Gators totaled 666 yards of offense (sixth-most all-time), rushed for 363 yards and passed for 303 yards.
 - » That game represented one of four times since 1996 that UF posted 300+ yards passing and rushing in the same game. The feat has been accomplished just 11 times by Power Five schools since the start of the 2021 season.
- QB **Anthony Richardson** was 3-for-3 passing for 152 yards and two touchdowns and also rushed four times for 115 yards (28.8 YPC) and one touchdown.
- With that performance, Richardson became the first FBS player in the last 25 seasons to rush for 100-plus yards, pass for 150-plus yards and complete every pass he threw in a game.
- Richardson became the first FBS player to record an 80-plus yard rush and 75-plus yard pass in the same game since Taylor Martinez (Nebraska) in 2010 and is one of three FBS players to accomplish the feat dating back to 1996.
- Going back to the first-ever meeting between UF and USF, the Gators defeated the Bulls in The Swamp, 38-14, in 2010 thanks to 139 yards and one TD from RB Jeff Demps and an 172-yard, two TD game (18-for-31) by QB John Brantley.
- UF has outscored USF, 80-34 (+46 pts / 23.0 PPG), and out-gained USF, 1,089 to 627 (+462 yds / 231.0 YPG).
- This is the first meeting between UF's Billy Napier and USF's Jeff Scott as head coaches, although the two coached together
 at Clemson from 2008-10. Napier served as TE/RC Coach (2008) and OC/QB Coach (2009-10) while Scott was WR/RC Coach.
- Florida has won 13-straight regular season non-conference games since the start of the 2018 season.
- In six non-con games since 2021, Florida ranks fifth among P5 schools with 520.0 YPG and second with 273.8 YPG.
- Florida opened the season with a 29-26 upset of No. 7 Utah, which tied for UF's highest-ranked victory in a season opener in program history (Florida 59, No. 7 Houston 34 Sept. 20, 1969).
- Florida is the only team in the nation to face opponents ranked in the AP Top 25 during each of the first two weeks this season. Florida is the only team in the nation that has faced two opponents ranked in the current AP Top 25.
- Paired with Week 1's attendance of 90,799 (10th all-time, most ever for home opener), Florida's Week 2 attendance of 89,992 equated to a combined 180,792 fans through two games.
- » Florida's 180,792 fans represented the fourth-largest two-game attendance start in program history.
- UF HC **Billy Napier** is the first UF HC to defeat a ranked opponent in his first game at the helm.
- Florida has only allowed a total of 22 rushing yards in the first half this season (59 vs. Utah, -37 vs. Kentucky).
- Florida boasts a 351-112-13 (.751) all-time record at The Swamp, holding the third-highest home winning percentage in the nation since 1990 with a 170-33 (.837) record.
- » The Gators have outscored opponents 7,648 to 3,256 in 203 games since 1990 inside The Swamp, putting the average outcome at 37.7 to 16.0 (21.7 points).
- Florida has scored in 425-consecutive games dating back to 1988 -- an NCAA record and 56 games longer than any other college football team in the history of the sport.

WEEK 3 MEDIA SCHEDULE

SundayNo Media Availability

11:30 a.m.
Billy Napier Press
Conference, Student-Athlete
Interviews

6-7 p.m. Gator Talk with Billy Napier 13 Tuesday
No Media Availability

14 Wednesday 11:20 a.m. Billy Napier on SEC Teleconference

6:30 p.m.Napier Midweek Press,
Select Student-Athletes

15 Thursday No Media Availability

16 Friday No Media Availability 17 Saturday Post-Game

Billy Napier Press Conference, Student-Athlete Interviews

COACH NAPIER INTERVIEWS

Please coordinate all requests for telephone and personal interviews with Coach Napier through Rick Hurtado in the Communications Office. Coach Napier is available Monday (weekly press conference at 11:40 a.m. ET) and Wednesday on the SEC Teleconference at 11:20 a.m. ET, as well as post-practice. Contact the SEC Office at (205)-458-3010 for phone number and passcode. Coach Napier also hosts the Gator Talk show 8/29, 9/5, 9/12, 9/19, 9/26, 10/3, 10/10, 10/26, 11/7, 11/14 and 11/21 from 6-7 p.m. ET.

STUDENT-ATHLETE / ASSISTANT COACH INTERVIEWS

Please coordinate all student-athlete interviews through Matthew Hutchison and all assistant coach interviews via Rick Hurtado in the Communications Office. Select student-athletes will be available Monday at the weekly press conference and again each Wednesday. Freshmen are not available for interviews. All student-athlete interviews will conclude Wednesday during game weeks. Assistant coaches are available upon request.

Telephone interviews should be booked at least one day in advance and are typically limited to the times reserved for general interview sessions. The Communications Office will not give out phone numbers for any student-athletes, and student-athletes may not be contacted directly by phone, text, e-mail, or social media. Members of the media are not permitted in team areas. Team locker room, training room and strength complex are considered private areas. These areas, as well as student-athletes' housing (campus and off-campus) are off limits to media representatives.

WEEKLY PRESS CONFERENCE

Florida's weekly press conference will be each Monday during the season. Coach Napier is scheduled for 11:40 a.m. with select student-athletes to follow at approximately 12 p.m. Video of the press conference will be posted on FloridaGators.com, and it will avaliable to download via XOS.

XOS DIGITAL EXCHANGE

The Florida Athletics Department utilizes the XOS Digital XChanged media exchange platform to post press conferences and interviews from coaches, selected student-athletes, and assistant coaches on game weeks. For more information about XOS Digital XChange and how to access the service, contact Creative Video's Dennis Black (DennisB@gators.ufl.edu).

Please note these feeds are intended solely for regulary-scheduled news programs or news organizations' websites. Organizations are limited to posting three minutes of content per provided video. If any person or syndicator would like to use additional portions of these feeds, please contact the Creative Video Office at (352) 375-4683, ext. 6629, for rights, permission, and associated fees. In addition, use of organization-filmed video from weekly press conferences and post-practice media availabilities is limited to three minutes daily.

MEDIA-ONLY INFORMATION SOURCES

For credential requests, please utilize: http://www.SportsSystems.com/Florida.

To be added to the Gators Football e-mail list, please e-mail Rick Hurtado (RickH@gators.ufl.edu). To be added to the SEC Football e-mail list, please e-mail Chuck Dunlap (cdunlap@sec.org) of the SEC Media Relations Office.

For the most up to date media schedules and game week information, please utilize CollegePressBox.com -- which has rosters, depth charts, season stats, game notes, media guides, credential information, flip cards, box scores, and more. You can also visit www.FloridaGators.com/football-media to access more Florida media resources.

COMMUNICATIONS OFFICE

Phone: (352) 375-4683, ext. 6100 **Website:** FloridaGators.com

Rick Hurtado | Director of Football Communications

COACH INTERVIEWS

Office: (352) 375-4683, ext. 6199 Mobile: (786) 712-1484 E-Mail: RickH@gators.ufl.edu

Matthew Hutchison | Assistant Director of Communications

STUDENT-ATHLETE INTERVIEWS

E-Mail: MatthewH@gators.ufl.edu

Sullivan Bortner | Assistant Director of Communications

GAME RELEASE / STATISTICS

Office: (352) 375-4683, ext. 6175 Mobile: (352) 318-6680 E-Mail: SullivanB@gators.ufl.edu

Alesha Busch | Executive Assistant, Communications

CREDENTIALS

Office: (352) 375-4683, ext. 6123 E-Mail: AleshaB@gators.ufl.edu

2022 Gators Sports Network

Market	Station	Frequency
Belle Glade	WAFC-FM	92.5
Clearwater	WDCF-AM	1350
Clewiston	WAFC-FM	100.5
Cocoa	WFLF-AM	540
Daytona	WFLF-AM	540
Ft. Myers	WBCN-AM	770 AM & 104.3 FM
Ft. Myers/Naples/Marco Island	WWCN-FM	99.3
Ft. Pierce/PSL/Stuart	WSTU-AM	1450
Ft. Walton Beach	WTKE-FM	100.3
Gainesville	WRUF-FM	103.7
Gainesville	WRUF-AM	850 AM & 98.1 FM
Griffin, GA	WKEU-FM	88.9
Griffin, GA	WKEU-AM	1450
Jacksonville	WFXJ-FM	97.3
Jacksonville	WFXJ-AM	930
Key West	WKWF-AM	1600
LaBelle	WAFC-FM	105.1
Lake City	WRUF-FM	103.7
Lake City	WRUF-AM	850 AM & 98.1 FM
Lakeland	WONN-AM	1230
Melbourne/Sebastian	WFLF-AM	540
Miami	WINZ-AM	940
Miami	WIOD-AM	610
Okeechobee	WOKC-FM	100.9
Okeechobee	WOKC-AM	1570
Orlando	WFLF-FM	93.1
Orlando	WFLF-AM	540
Palatka	WIYD-AM	1260
Panama City	WTKP-FM	95.3
Port Saint Joe	WTKP-FM	93.5
Pensacola	WTKE-FM	97.1
Pensacola	WTKE-AM	1490
Sarasota	WWMI-AM	1380
Sebring	WWTK-AM	730
St. Augustine	WAOC-FM	96.5
St. Augustine	WAOC-AM	1420
Tallahassee	WVFT-FM	93.3
Tampa	WGUL-AM	860
Vienna, Ga.	WKTF-AM	1550
Wauchula	WAUC-FM	95.3
Wauchula	WAUC-AM	1310
West Palm Beach	WRLX-FM	94.3



FLORIDA vs. USF: 2021 REWIND

- Florida's 666 yards vs. South Florida on Sept. 11 of last season stands as the sixth-most yards the Gators
 have totaled in a single game and the most since racking up 705 yards vs. The Citadel on Nov. 22, 2008.
- In the win, QB Anthony Richardson completed a 75-yard TD pass and 41-yard TD pass (both in first half), as well as an 80-yard TD rush.
- Richardson's 80-yard TD rush in the fourth quarter vs. USF tied for the ninth-longest touchdown rush in Florida football history. It was also the longest rush by a UF quarterback in the last 25 years.
- Richardson's 75-yard TD pass to Jacob Copeland in the first quarter was Florida's longest passing play since January 2, 2017 vs. lowa in the Outback Bowl – also played at Raymond James Stadium in Tampa.
 - » The 75-yard connection is tied for Florida's 16th-longest passing play since 1996.
 - » The 75-vard touchdown pass represented the longest completion of Richardson's career.
- Richardson and Copeland became the third Gators duo to connect for multiple 40+ yard touchdowns in the same game since 1996 and the first to do so since John Brantley and Andre Debose accomplished the feat vs. Furman on Nov. 19, 2011.
 - » The other duo to accomplish the feat was Tim Tebow and Riley Cooper vs. Western Kentucky on Sept. 1, 2007.
- Richardson became the first Gators quarterback with a 70+ yard touchdown run and 75+ yard touchdown pass in the same season since Jeff Driskel in 2012.
 - » Richardson remains the only FBS player in the last two seasons (since 2021) to record a 70+ yard touch-down rush and 70+ yard TD pass in the same season and he did it all in the same game.

FLORIDA'S NON-CONFERENCE DOMINANCE

- Florida has won 13-straight regular season non-conference games since the start of the 2018 season.
 - » 2022 (No. 7 Utah), 2021 (FAU, USF, Samford, FSU), 2019 (Miami, UT-Martin, Towson, FSU), 2018 (Charleston Southern, Colorado State, Idaho, FSU)
 - » Florida's last regular season non-con loss was a 22-38 defeat by FSU on Nov. 25, 2017.
- During that streak, Florida has outscored its non-con opponents by an average of 26.3 points per game and out-gained opponents by 183.2 yards per game.
- Across those 13 games, Florida is averaging 492.5 YPG (10th in P5) and 39.6 PPG (11th in P5).
- The Gators own a 156.4 passing efficiency in that time (12th in P5).
- In six non-con games since 2021, UF ranks fifth among P5 schools with 520.0 YPG and second with 273.8 YPG.
- QB **Anthony Richardson**'s 12.4 yards per carry in non-conference play since he broke into college football in 2020 is the top mark in the FBS (any position). The next closest is USC's Caleb Williams at 9.1 YPC.
- Richardson's 90.0 rushing yards per game in non-con games also ranks first in the FBS among quarterbacks since his 2020 debut. The next closest active QB is Air Force's Haazig Daniels at 73.7 YPG.
- Richardson's 173.2 passer rating in non-conference games since 2021 (four games) ranks sixth in the FBS.
- Richardson was among the best QBs in the nation vs. non-con competition last season, as he accounted for three touchdown scores of 70-plus yards in the first-two weeks (vs. FAU, at USF) and posted a 231.4 overall passer rating in non-conference play -- tied for second in the FBS among players with 15+ pass attempts.

ETIENNE + JOHNSON JR. MAKING IMMEDIATE IMPACT

- 2021 All-Sun Belt Freshman of the Year RB Montrell Johnson Jr. and freshman RB Trevor Etienne paced UF running backs in rushing for the second-straight week in Week 2.
- Johnson Jr. led the backfield with 62 yards on seven carries (8.9 YPC) while Etienne led with nine carries
 and totaled 46 yards (5.1 YPC), scoring his first-career touchdown with a go-ahead, 11-yard scamper in
 the second guarter.
- Etienne then caught a pass from Richardson for the two-point conversion, becoming one of three UF players (Kyle Trask, Anthony Richardson) to score a rushing touchdown and a two-point conversion in the same game in the last 25 years. He is the first with a rushing TD and a receiving 2-pt conversion.
- Johnson Jr. and Etienne combined for 108 rushing yards on 16 carries in Week 2 (6.8 YPC), equating to to 53.3% of carries and 79.4% of UF's rushing yardage.
- Johnson Jr. (7.2) and Etienne (7.9) are both averaging over 7.0 yards per carry.
- Etienne rushed for 64 yards on five carries (12.8 YPC) while catching both of his two targets for nine yards in his collegiate debut. Johnson Jr. scored his first touchdown as a Gator in the form of a go-ahead, 14yard touchdown rush in the fourth quarter of Week 1.
- In Week 1 vs. No. 7 Utah, Etienne and Johnson Jr. combined for 139 yards on 17 carries (49.1% of UF's rush yards).

QUICK FACTS

General Information

Location: Gainesville, Fla.
Enrollment: 61,112
President: Dr. Kent Fuchs
Athletic Director: Scott Stricklin
Conference: Southeastern (SEC)

Nickname: Gators

Colors: Orange (PMS 172) & Blue (PMS 287)

Stadium (Capacity): Steve Spurrier-Florida Field
at Ben Hill Griffin Stadium (88,548)

Surface: Grass

Press Box Number: (352) 378-9590

Football History

All-Time Record: 748-432-40 (115 years)

First Season of Football: 1906

National Championships: 3 ('96, '06, '08)

SEC Championships: 8 ('91, '93, '94, '95, '96, '00, '06, '08) **Bowl Games:** 47 appearances (24-23) **2020 Record:** 8-4 (8-2, 1st in SEC East)

2021 Record: 6-7 (2-6 SEC)

2022 Coaching Staff

Head Coach: Billy Napier

Co-Defensive Coordinator / Safeties:

Patrick Toney

Offensive Coordinator / Offensive Line:

Rob Sale

Co-Defensive Coordinator / Defensive Line:

Sean Spencer

Associate HC - Offense / Running Backs:

Jabbar Juluke

Assistant HC - Defense / Cornerbacks: Corey

Raymond

Inside Linebackers: Jay Bateman
Wide Receivers: Keary Colbert
Tight Ends: William Peagler
Outside Linebackers: Mike Peterson

Outside Linebackers: Mike Peterson

Offensive Line: Darnell Stapleton

Associate HC - Director of Strength & Conditioning:

Mark Hocke

2022 GATORS CAPSULE

LULL UNIONS CAPSU	LULL UNIONS CAPSULL				
STARTERS	Returned	Lost			
Offense	5	6			
Defense	6	5			
Specialty	2	1			
TOTAL	13	12			
LETTERWINNERS	Returned	Lost			
Offense	19	12			
Defense	19	16			
Specialty	3	2			
TOTAL	41	30			

3

GATORS OFFENSE THROUGH THE YEARS

Total Offense (Season Total)

Year	Yards	Avg.
2021	6,017	462.8
2020	6,118	509.8
2019	5,597	430.5
2018	5,547	426.7
2017	3,695	335.9
2016	4,472	344.0
2015	4,676	334.0
2014	4,411	367.6
2013	3,800	316.7
2012	4,342	334.4
2011	4,273	328.7
2010	4,561	350.8
2009	6,410	457.9
2008	6,231	445.1
2007	5,943	457.2
2006	5,545	396.1
2005	4,481	373.4
2004 2003 2002 2001	5,123 5,088 5,290 6,502	426.9 391.4 406.9 541.8

Passing Offense (Season Total)

. 4559	TICIISC (SCAS	on rotary
Year	Yards	Avg.
2021	3,304	254.1
2020	4,543	378.6
2019	3,910	300.8
2018	2,776	213.5
2017	1,975	179.5
2016	2,805	215.8
2015	2,899	207.1
2014	2,159	179.9
2013	2,051	170.9
2012	1,902	146.3
2011	2,414	185.7
	·	
2010	2,396	184.3
2009	3,305	236.1
2008	2,995	213.9
2007	3,341	257.0
2006	3,305	236.1
2005	2,720	226.7
2004	3,253	271.1
2003	3,190	245.4
2002	3,519	270.7
2001	4,913	409.4
NOI Flarida	waraaad ayar	A JE VIDE tort

- In 2021, Florida averaged over 425 YPG for the third time in the last-four seasons.
- In 2020, Florida logged the 10th season in school history in which it averaged 300-plus passing yards per game (2019, 2001, 2000, 1998, 1996, 1995, 1994, 1993, 1991).

ANTHONY RICHARDSON'S BIG WEEK 1

- QB Anthony Richardson earned SEC Offensive Player of the Week honors after setting career highs with
 three rushing TDs and 168 yards passing in Week 1, becoming the first UF QB to rush for 3+ TD and pass
 for 150+ yards in the same game since Tim Tebow accomplished the feat vs. Georgia on Nov. 1, 2008.
- Richardson is also the first UF QB to rush for three-plus TDs in a contest since Emory Jones accomplished the feat vs. Vanderbilt on Nov. 9, 2019.
 - » Richardson is one of three UF QBs since 1996 to rush for three TDs and pass for 150-plus yards in the same game, joining Jesse Palmer and Tim Tebow (twice). He is one of 10 FBS QBs to do so since 2021.
 - » Richardson is one of five UF QBs to rush for three touchdowns in a game since 1996 (Jeff Driskel, Emory Jones, Jesse Palmer, Tim Tebow twice).
- Richardson set a new career high in single-game passing yards with 168, topping his previous best of 167 at LSU on Oct. 16, 2021.
- Of Richardson's 13-career touchdowns (7 passing, 6 rushing), he has:
 - » Three 45-plus yard touchdown rushes and two 70-plus yard touchdown rushes
 - » Seven scores of 25-plus yards, three scores of 70-plus yards and five scores of 40-plus yards and
- Over half of Richardson's career touchdowns have been scored from outside the red zone.

RICHARDSON'S TIME CAPSULE

- Quarterback Anthony Richardson enters 2022 as a projected first-round pick (13th) by ESPN's Mel Kiper, having completed 59.4% of his passes for 529 yards and six touchdowns (five interceptions) last season.
- Richardson also rushed 51 times for 401 yards and three touchdowns in 2021, averaging 7.9 YPC and 50.1 YPG.
 - » Richardson's 7.9 YPC ranked fourth in the FBS among QBs with 50-plus carries last season.
- Richardson also ranked t-ninth among FBS guarterbacks with 57.3 rushing yards per game in 2021.
- Richardson's 80-yard TD rush vs. USF in Week 2 tied for the third-longest rush and third-longest touchdown rush by an FBS quarterback in 2021 (longest in the Power 5) and also tied for the 24th-longest run overall in 2021.
- In Week 7 at LSU, Richardson threw three touchdown passes for the first time in his career and set career highs with four total touchdowns (one rushing) and 167 yards passing.

GATORS' GROUND DOMINANCE SPILLS OVER TO 2022

- UF averaged 5.5 yards per rush attempt in 2021 the fourth-highest mark in program history, which ranked fourth in the FBS. Meanwhile, UF averaged 208.7 rushing YPG the 11th-highest mark in program history.
- UF is averaging 6.1 yards per carry (eighth in P5) and 209.5 rushing YPG (18th in P5) in 2022.
- In Week 1. UF posted its seventh game of 200-plus rushing yards in the last 14 contests (now last 15).
- UF has rushed for 100 yards in 13 of its last 15 games (42 of last 53).

OFFENSIVE GRAB BAG

- UF's O-Line took over six quarters to surrender its first sack of 2022, which came on Florida's first drive
 of the third quarter vs. Kentucky.
- Florida has out-gained its opponents in 13 of 15 games dating back to last season (South Carolina, UCF).
- Florida has amassed 400-plus total yards 18 times in its last 25 games including 31 of the last 44. 2022 was Florida's fifth-straight season opener with 400-plus yards.
- Over the last-four seasons, the Gators rank ninth in the Power Five with 453.0 scrimmage yards per game and 11th in the Power Five with 34.1 points per game.
 - » Those totals rank third and fourth in the SEC, respectively.
- Since 2018, UF ranks sixth in the P5 in passing efficiency (154.5) and 10th in TD-INT ratio (2.91).
- The Gators have had 500-plus yards in 12 of their last 28 games.
- UF has 18 games of 500-plus total yards in its last 53 games.
- Florida rushed for 200-plus yards 19 times in its last 53 games including seven times since 2021.
- The Gators also rushed for 100-plus yards in 42 of the team's last 53 games.
- Florida scored 40 points in four games in 2021 and 19 times total since 2018, which is seven more 40-point games than the Gators accumulated from the 2010-17 seasons combined (101 games).
- The Gators scored 30-plus points 32 times in 53 games since 2018, including scoring 30-plus in 19 of the team's last 29 games.



2021 OFFENSIVE SNAPSHOT

- Florida wrapped up the 2021 season with 11 100-plus yard rushing games, six 200-plus yard rushing games, four 290-plus yard passing games, 12 350-plus total yardage games, seven 400-plus total yardage games, four 500-plus total yardage games and two 600-plus yardage games.
- UF posted two of the top-six single-game performances in terms of total yardage in program history in 2021, erupting for 717 yards vs. Samford on Nov. 13 (second all-time) and 666 yards at USF on Sept. 11 (sixth all-time).
- UF was one of seven teams in the FBS and one of four P5 schools with over 460 YPG and 200 rushing YPG.
- UF ranked 15th in the FBS with 462.8 scrimmage YPG and 23rd in the FBS with 208.7 rush YPG.
 - » The Gators ranked fourth in the SEC in total scrimmage YPG and rushing YPG.
- UF ranked ninth in the Power Five in scrimmage YPG and 13th in the Power Five in rushing YPG.
- The Florida OL surrendered just 14 sacks all year, which tied for the fifth fewest in the FBS and ranked first in the SEC.
 - » OL Kingsley Eguakun, Richard Gouraige, Ethan White and Josh Braun return in 2022 having started 39 games in 2021. They are joined by UL transfer O'Cyrus Torrence, who started 35 G for the Cajuns from 2019-21.

DEFENSIVE TRENDS

- Florida ranks second in the SEC and four nationally in sacks since the 2018 season with 160 trailing only Clemson (194), Pittsburg (189) and Alabama (171).
 - » Last season, the Gators were only outsacked by its opponents in three games.
 - » Since 1996, the Gators are t-12th nationally with 833 sacks and rank second in the SEC only behind Alabama at 843.
- UF has held opponents to a 53.8 passing completion percentage since 1996, which ranks eighth-lowest in the FBS and third in the SEC.
- Since 1996, The Gators are third nationally in interceptions with 402 and lead the SEC with the next closest team, Alabama, 17 picks behind.
- Florida's defense has produced 542 turnovers since 2000, leading the SEC and tied for 13th in the country.
- Since the start of the 2021 season, the Gators have out-sacked its opponents by a plus-25 margin.
- For the last 22 seasons inside The Swamp, the Gators have held visitors to 112.1 rushing yards per game, which ranks eighth in the FBS and third in the SEC along with 176.9 passing yards per game to place fourth nationally and third in the conference.

STOPPING THE BIG BLUE RUSH

- In the first SEC game of the season, Florida held No. 20 Kentucky to 70 total rushing yards.
 - » The Gators held the Wildcats to 1.8 yards per attempt and the longest run was 18 yards by Kavosiey Smoke, which didn't come until the 4th guarter with the second-highest from La'Vell Wright of nine yards.
 - » It marked the first time since Sept. 10, 2016 that Florida held Kentucky to 100 or fewer rushing yards (94).
 - » The last time Florida held Kentucky to fewer rushing yards was on Sept. 28, 2013 in Lexington (48 rushing yards).
 - » The Gators allowed fewer than 100 rushing yards for the first time since holding Vanderbilt to 88 on Oct. 9, 2021.
 - » This is the fourth time since the start of the 2021 campaign that Florida has allowed 100 or fewer yards, having also accomplished the feat at home vs. Alabama and Florida Atlantic last season (in addition to Vandy).
- The Gators limited UK to -37 rushing yards in the first half, marking the lowest first-half rushing total allowed by the Gators in the last 10 years.
 - » This is the second-fewest rushing yards allowed in any half by an SEC team in the last 10 years.
 - » Florida held the Wildcats to -2.3 yards per rush in the first half.

DEFENSIVE YOUTH

- Six Florida defensive players LB Shemar James, DL Chris McClellan, S Miguel Mitchell, CB Devin Moore, DL Tyreak Sapp and S Kamari Wilson - all made their collegiate debuts in the season opener vs. Utah.
 - » James started at linebacker, becoming the first Gator true freshman to start a season opener since Marco Wilson vs. Michigan in 2017 and the first true freshman LB to do so since Daivd Reese II vs. South Carolina in 2016.
 - » James ranks sixth on the team in tackles (11) and tied second in quarterback hurries (2).
 - » Sapp (3), Wilson (2) and Moore (1) all recorded their first career tackles in the season opener.
 - » The group also all made apperances vs. No. 20 Kentucky with James starting his second-straight game.
- Georgia transfer **DB Jalen Kimber** made his UF debut and finished with two tackles.
- Florida underclassmen have accounted for 35 tackles through two games.
- Redshirt-Freshman Justus Boone registered Florida's second sack of the season, getting to Will Levis for a seven-yard loss in the first quarter.
 - » It marked the first full sack of Boone's career, moving his career total to 1.5 sacks.

2021-22 OFFENSE LOST/RETURNING

PASSING

2021: 3,304 total passing yards

E. Jones: 2,734 yards (82.7%) Richardson: 529 yards (16.0%) Whittemore: 41 yards (1.2%)

Florida **lost 82.7%** of passing offense

RUSHING

2021: 2,713 total rushing yards

E. Jones: 758 yards (27.9%)
Pierce: 574 yards (21.2%)
Davis: 487 yards (18.0%)
Richardson: 401 yards (14.8%)
Wright: 326 yards (12.0%)
Bowman: 81 yards (3.0%)
Lingard: 43 yards (1.6%)
Crawshaw: 28 yards (1.0%)
Copeland: 20 yards (0.7%
Wells: 10 yards (0.4%)
TEAM: -15 yards (-0.5%)

RECEIVING 2021: 3,304 total receiving yards

Florida lost 71.1% of rushing offense

Copeland: 642 yards (19.4%)
Shorter: 550 yards (16.6%)
Gamble: 414 yards (12.5%)
Henderson: 277 yards (8.4%)
Wells: 259 yards (7.8%)
Davis: 217 yards (6.6%)
Pierce: 216 yards (6.5%)
Whittemore: 210 yards (6.4%)
Wright: 178 yards (5.4%)

Zipperer: 133 yards (4.0%) Burke: 73 yards (2.2%) Weston: 68 yards (2.1%) Fraziars: 35 yards (1.1%) E. Jones: 28 yards (0.8%) Lingard: 9 yards (0.2%)

Reynolds: -5 yards (-0.2%)
Florida **lost 53.8%** of receiving offense

However, Florida **returns 57.3%** of its WR-specific receiving offense, as Copeland and Wells are the lone wide receivers to depart from last year's corps.

Despite being without two of the team's top-three receivers from 2021, Florida returns 10 players who caught at least one pass last year.

GATORS IN THE FBS / P5 / SEC RANKINGS (2022)

2022 Power Five Team Rushing Leaders (YPC)

Rk.	Team	YPG
1.	Alabama	7.8
2. 3.	Kansas	7.5
3.	Michigan	6.9
4.	TCŪ	6.8
5.	Maryland	6.3
6.	Vanderbilt	6.3
7.	Auburn	6.3
8.	FLORIDA	6.1

2022 Power 5 RB Rushing Leaders (YPC)

Rk.	Player, Team	YPC
1.	Jase McClellan, Alabama	10.9
2.	Devin Neal, Kansas	10.7
3.	Nicholas Singleton, Penn. State	10.6
4.	Al-Shadee Salaam, Rutgers	9.4
5.	Roman Hemby, Maryland	8.9
6.	Jordan Waters, Duke	8.2
7.	Quinshon Judkins, Ole Miss	8.0
T8.	Trevor Etienne, FLORIDA	7.9
T8.	Daniel Hishaw Jr., Kansas	7.9

2022 SEC Tackle Leaders

Rk.	Player, Team	Total
1.	Anfernee Orji, Vanderbilt	27
2.	Aaron Beasley, Tennessee	22
T3.	Trey Dean III, FLORIDA	21
T3.	Cam Riley, Auburn	21

2022 SEC Freshman Tackle Leaders

Rk.	Player, Team	Total
1.	Nick Emmanwori, South Carolina	14
2.	Trey Dean III, FLORIDA	11
3.	Chris Paul Jr., Arkansas	10

2022 SEC Yards Per Catch

	LOLL SEC IUIUS I CI CULCII	
Rk.	Player, Team	Total
1.	Ja'Varrius Johnson, Auburn	22.6
2.	Jonathan Mingo, Ole Miss	21.5
3.	Yulkeith Brown, Texas A&M	19.8
4.	Jalen Brooks, South Carolina	19.5
T5.	Dane Key, Kentucky	19.4
T5.	Tayvion Robinson, Kentucky	19.4
7.	Brock Bowers, Georgia	19.0
8.	Ainias Smith, Texas A&M	18.5
9.	Ladd McConkey, Georgia	18.3
10.	Ricky Pearsall, FLORIDA	17.7

2022 SEC Sacks Allowed

Rk.	Team	Total
1.	FLORIDA	1.0
1.	Ole Miss	1.0
1.	Auburn	1.0
1.	Georgia	1.0

2022 QB Rushing Touchdown Leaders

	ZUZZ WD KUSIIIIY IUUCIIUUWII LEGUEIS	
Rk.	Player, Team	TD
1.	Mike Wright, Vanderbilt	4
2.	Casey Thompson, Nebraska	3
T3.	Anthoy Richardson, FLORIDA	3
T3.	Tanner Morgan, Minnesota	3
T3.	Spencer Sanders, Okla. State	3
T3.	Garrett Shrader, Syracuse	3

NON-CONFERENCE LOCKDOWN

- In non-conference play since 1996, Florida has held opponents to 190.2 passing yards per game to rank ninth in the FBS and third in the SEC.
- Florida is holding non-SEC opponents to 113.3 rushing yards per game since 1996, which ranks 12th in the country and third in the conference.
- Since 2016, the Gators have sacked non-conference opponents 95 times tied-for-seventh in the nation and second among SEC schools.

DEFENSIVE VETERANS PAVING THE WAY

- For the second-straight game, DB Trey Dean III led the team in tackles as he finished with nine (four solo).
 - » He led the defense with a career-high 12 tackles in the season opener vs. No. 7 Utah.
 - » This marks his fifth game as a Gator in which he led the team in tackles, with three last year (vs. Tennessee, No. 1 Georgia and Florida State).
 - » Dean III sits at 199 career tackles, ranking sixth among active players in the SEC and t-73rd in the FBS.
 - » He has broken up 17 passes and is eight away from tying Janoris Jenkins (2008-10), who is tied for 10th all-time at UF with 25.
- DL **Gervon Dexter Sr.** and Dean III combined for the Gators first sack of the season on Kentucky's second play of its opening drive.
- Dexter Sr. was second on them with seven tackles vs. the Wildcats as he added a pass breakup and his second-career interception.
 - » His first interception came at Ole Miss in 2020 during his collegiate debut.
 - » Dexter Sr. is the first UF player to be credited with a sack and an interception in the same game since Mohamoud Diabate vs. Kentucky on Nov. 28, 2020.
- In his 46th career game in the Orange and Blue, LB Amari Burney sealed a 29-26 season-opening victory over No. 7 Utah with his third-career interception, which came in the endzone with 0:17 remaining in the fourth quarter.
 - » His last interception was in 2020 vs. Georgia.
 - » Burney added seven tackles, marking his fourth game with seven-plus tackles.
- JACK Brenton Cox Jr. earned SEC Co-Defensive Lineman of the Week Honors in Week 1 for his career-high 10 tackle peformance.
 - » He has posted eight-straight games with a QB hurry (10th game as a Gator w/ 2+ hurries).
 - » In 27 career games with Florida, he has produced 33 QBHs and 24.5 TFLs.

SPECIAL TEAMS

- Florida kicker **Adam Mihalek** was 2-for-2 on his first-career field goal attempts.
 - » He recorded his first of 39 yards on the Gators' second drive vs. No. 20 Kentucky.
 - » Mihalek nailed a 50-yarder in the second quarter, marking UF's longest since Jace Christmann hit a 51-yard field goal at Kentucky last season.
- In nine kickoffs, Mihalek has knocked six touchbacks and an average of 62.6 yards per kick.
- 2021 Freshman All-SEC punter Jeremy Crawshaw is averaging 44.6 yards per punt in eight attempts this season.
 - » He knocked a season-high of 54 yards vs. No. 20 Kentukcy for his 22nd career punt of 50-plus yards in 62 career punts.
 - » Crawshaw also placed three kicks inside the Wildcats' 20-yard line to total five in eight punts this season.
- Longsnapper Rocco Underwood made his first career start against No. 20 Kentucky.

ADDITIONAL ACTIVE / HISTORICAL STREAKS

- UF has scored in 425-consecutive games dating back to 1988 -- which is an NCAA record. The Gators broke
 Michigan's record of 365-consecutive games (1984-2014) against LSU on Oct. 7, 2017. The next-closest active
 streak belongs to TCU at 369 games. That means Florida has posted a scoring streak 56 games longer than
 any other college football team in the history of the sport.
- UF has had fewer than 10 penalties in 44 of its last 47 games and had zero penalties for the first time in program history in Week 7 at LSU during the 2021 season.
- Since 2008, Florida and Alabama are the only FBS teams that have not lost to a team which finished the regular season with a losing record. Florida's last such loss was against Mississippi State (3-9) in 2004.



	In 2022	From 2018-21	From 2015-17	From 2011-14	From 2005-10	TITLE CENTRAL
Florida's Record Overall	1-1	35-16	23-15	29-21	65-15	IIILE CENTRAL
at Home	1-1	20-4	14-4	18-8	36-5	Florida is one of three schools to win three
on the Road		11-6 4-7	6-6 3-5	8-9 3-4	17-7	outright national titles since 1990. The
at Neutral Sites in the State of Florida		4-7 25-8	3-5 17-7	3-4 21-13	12-3 46-8	2006 and 2008 championships were won
Jacksonville		1-3	2-1	2-3	5-1	·
Miami Orlando		1-0 1-0	 0-1	0-1 	1-0 0-1	in the BCS National Championship Game,
Tallahassee		1-0	0-1	1-1	2-1	and the Gators were the unanimous pick
Tampa in Overtime		1-1 0-1	1-0 1-0	 0-1	2-0 1-0	in all four major polls in 1996.
Florida versus SEC Teams		0-1	1-0	U-I	1-0	
Overall	0-1	21-14	16-10	17-15	38-13	NATIONAL TITLES (Since 1990)
at Home	0-1	11-4	8-2	9-5	16-5	Team Years Titles
on the Road at Neutral Sites		9-6 1-4	6-5 2-3	7-7 1-3	15-6 7-2	Alabama 1992, 2009, '11, '12, '15, '17, '20 7
Florida in Games						FLORIDA 1996, 2006, 2008 3
vs. Non-Conference Teams	1-0	14-2	7-5	12-6	27-2	Florida State 1993, 1999, 2013 3
vs. Unranked Teams vs. Ranked Teams	 1-1	28-8 6-8	19-6 4-9	24-8 5-13	47-5 18-10	LSU 2003*, 2007, 2019 3
vs. Rankeu Teams Home	1-1 1-1	2-1	2-1	2-2	6-2	Nebraska 1994, 1995, 1997* 3
Away		1-2	1-3	2-8	4-6	Clemson 2016, 2018 2
Neutral vs. Top-10 Teams	1-0	3-6 4-7	1-5 1-4	1-3 4-6	8-2 12-4	Miami 1991*, 2001 2
Decided by 7 points or less	1-0	4-8	9-2	7-9	10-7	Ohio State 2002, 2014 2
Decided by 3 points or less	1-0	1-4	3-2	1-3	4-3	Southern California 2003*, 2004 2
When Florida	0.1	25.7	10.5	47.7	40.1	*Split Title
Scores First Opponents Score First	0-1 1-0	25-7 10-9	18-5 5-10	17-7 12-14	49-1 16-14	
Scores 30-plus points		28-4	9-0	17-0	47-3	SEC CHAMPIONSHIP GAME WINS
Scores 40-plus points	 0.1	16-2	3-0	6-0	31-0	Alabama 10
Scores less than 21 points Allows 14 or fewer points	0-1 	1-9 15-1	6-12 18-0	4-18 16-0	4-9 40-1	FLORIDA 7
Allows 20 or fewer points		23-2	19-2	24-5	52-2	LSU 5
Allows 21-plus points	1-1	12-16	4-13	5-16	13-13	Auburn 3
Leads at halftime Trails -or- Tied at halftime	1-1 	27-4 8-12	17-3 6-12	24-4 5-17	57-3 8-12	Georgia 3
Leads after 3rd Quarter		0-12 31-3	20-1	24-3	60-2	Tennessee 2
Trails -or- Tied after 3rd Qtr.	1-1	4-13	3-14	5-18	5-13	
Out-Rushes its Opponent is Out-Rushed by Opponent	1-1 	25-2 9-14	16-2 7-13	27-6 2-15	63-6 2-9	SEC CHAMPIONSHIP GAME APPEARANCES
When Florida Finishes with		7 14	7 15	2 13	2 3	Alabama 14
300-plus Total Yards	1-0	35-14	17-6	24-5	58-9	FLORIDA 13
400-plus Total Yards	1-0	25-7	8-1	15-1	39-1	Georgia 9
500-plus Total Yards Less than 300 Total Yards	0-0 0-1	16-2 0-2	3-0 6-9	5-0 5-16	21-0 7-6	Auburn 6
150-plus Rushing Yards	1-0	24-6	11-3	21-3	48-5	LSU 6
200-plus Rushing Yards	1-0	16-3	7-1	15-2	32-2	Tennessee 5
250-plus Rushing Yards a 100-yard Rusher	1-0 1-0	8-1 8-0	4-0 9-1	7-0 17-3	17-0 19-1	Arkansas 3
Less than 100 Rushing Yards		6-5	3-9	1-8	7-5	Missouri 2
250-plus Passing Yards 300-plus Passing Yards		24-9 17-5	6-4 2-0	5-2 3-1	27-1 11-1	Mississippi State 1
Less than 200 Passing Yards	1-1	6-5	17-11	17-17	23-8	South Carolina 1
Blocked a Kick / Punt		3-2	0-4	9-3	22-1	RECORDS IN THE SWAMP (Since 1990)
When Florida Allows		2.0	c 0	Г 7	12.0	
Less than 200 Total Yards Less than 300 Total Yards	0-1	2-0 16-2	6-0 15-2	5-3 17-7	12-0 40-3	Overall 170-33 vs. SEC 90-24
300-plus Total Yards	1-0	19-14	8-13	12-14	25-12	vs. SEC 90-24 vs. SEC East 60-9
400-plus Total Yards Less than 100 Rushing Yards	1-0 0-1	7-11 16-1	3-8 12-2	4-6 18-5	5-4 44-1	vs. SEC West 30-15
100-plus Rushing Yards	1-0	19-15	11-13	10-5 11-16	21-14	vs. Non-Conference 79-9
150-plus Rushing Yards	1-0	9-12	5-12	2-13	3-8	vs. Ranked Teams 30-18
200-plus Rushing Yards a 100-yard Rusher	1-0 1-0	3-8 5-12	3-11 6-9	1-6 2-12	1-4 7-7	vs. Top-10 Teams 18-10
Less than 200 Passing Yards		16-6	16-7	16-13	38-7	vs. Top-5 Teams 12-8
200-plus Passing Yards 300-plus Passing Yards	1-1 	18-9 4-3	7-8 1-1	13-8 3-2	27-8 7-1	vs. Unranked Teams 140-15
Juu-pius rassiliy Talus		4-3	1-1	7 3-2	<i>I</i> -1	

THE LAST TIME...

	IIIL LAS		
A Gators Player Had		Converted Five Fourth Downs in a (Game: 5 for 5 - vs. Tennessee (Sept. 26, 2015 / 88 games)
100+ Yards Rushing: 200+ Yards Rushing: 2 316 (school record	34 - Mike Gillislee vs. LSU (Oct. 6, 2012 / 124 games) record) - Errict Rhett vs. Georgia (Oct. 30, 1993 / 367 games) 106 - Anthony Richardson vs. Utah (Sept. 3, 2022 / 1 game) 10 - Ciatrick Fason vs. Kentucky (Sept. 25, 2004 / 231 games) 1) - Emmitt Smith vs. New Mexico (Oct. 21, 1989 / 415 games) cord) - Trey Burton vs. Kentucky (Sept. 25, 2010 / 151 games)	Shut Out an Opponent: Held Opponent Under 100 Yards To Held Opponent Under 50 Yards Pas Held Opponent Under 50 Yards Rus Forced an Opponent to Have Five D	ssing: 3 - vs. Charleston Southern (Sept. 1, 2018 / 53 games) shing: 40 - vs. Missouri (Oct. 31, 2020 / 24 games)
20+ Pass Completions: 30+ Pass Completions: 40+ Pass Completions: 300+ Yards Passing: 400+ Yards Passing: 500+ Yards Passing: 5+ Touchdowns Passing: Consecutive 300-Yard Passing Games: 3+ Consecutive Games with 300+ Yards Pass 10+ Receptions: 15 (tied school record) - D 150+ Receiving Yards: 175 - J 3+ Receiving TDs:	20 - Emory Jones at Missouri (Nov. 20, 2021 / 4 games) 35 - Kyle Trask at Tennessee (Dec. 5, 2020 / 19 games) 44 - Luke Del Rio vs. UMass (Sept. 3, 2016 / 76 games) 464 - Emory Jones vs. Samford (Nov. 13, 2021 / 5 games) 464 - Emory Jones vs. Samford (Nov. 13, 2021 / 5 games) Never 6 - Emory Jones vs. Samford (Nov. 13, 2021 / 5 games) Kyle Trask vs. Tennessee-LSU-Alabama (2020 / 17 games) ing: 3 - Kyle Trask (Tennessee-LSU-Alabama (Dec. 5-12-19, 2020 / 17 games) emarcus Robinson vs. Kentucky (Sept. 13, 2014 / 104 games) acob Copeland at South Florida (Sept. 11, 2021 / 14 games) 3 - Kyle Pitts vs. Kentucky (Nov. 28, 2020 / 20 games)	Blocked 2 Punts: Blocked 2 Field Goals: vs Touchdown on Opening Drive: Touchdowns on First Three Possess Touchdowns on First Four Possessi	ons: vs. Texas A&M (Oct. 10, 2020 / 24 games)
Punt Return TD: Kadario	iio Callaway (44 yards) vs. Missouri (Oct. 15, 2016 / 71 games) us Toney (50 yards) vs. Kentucky (Nov. 28, 2020 / 20 games) off) - Solomon Patton vs. Missouri (Oct. 19, 2013 / 99 games)	Touchdowns on First Seven Posses: 4 Freshmen Score TDs: Riley Cooper (3 rec.); Tir	sions: vs. The Citadel (Nov. 22, 2008 / 171 games) vs. Western Carolina, Nov. 18, 2006 / 200 games m Tebow (2 rush); Jarrod Fayson (rush); Brandon James (punt return)
Multiple Interceptions: Consecutive Multi-Interception Games:	nael McNeely (21 yards) vs. Georgia (Nov. 1, 2014 / 97 games) 2 - Rashad Torrence II vs. Georgia (Oct. 20, 2021 / 7 games) Ryan Smith, vs. Alabama (2), Sept. 30, 2006 vs. LSU (2), Oct. 7, 2006 / 203 games -Johnson (30 yards) vs. Michigan (Dec. 29, 2018 / 39 games)	Time of Possession of 40+ Minutes Florida Intentionally Took Safety: Florida Player Allows Safety via Pe	: 42:04 - vs. UAB (Nov. 18, 2017 / 55 games) John Brantley vs. Furman (Nov. 19, 2011 / 131 games)
Intercepted PAT Return for Defensive Extra P		Florida's Opponent Had 40+ Rushing Attempts:	44 - Derrick Henry, Alabama (Dec. 5, 2015 / 77 games)
Fumble Return TD: Zach Fumble Recovery TD in End Zone:	nary Carter vs. Arkansas, 35 yards (Nov. 14, 2020 / 22 games) Nick Washington vs. Georgia (Oct. 31, 2015 / 84 games)	100+ Yards Rushing: 200+ Yards Rushing: 2+ Players with 100+ Yards Rushing	115 - Tavion Thomas, Utah (Sept. 3, 2022 / 1 game) 287 - Tyrion Davis-Price, LSU (Oct. 16, 2021 / 8 games) vs. UCF (Dec. 23, 2021 / 2 game)
Blocked a Punt: Blocked a Field Goal: Blocked a PAT: Blocked Multiple Kicks (any combo): Ch Blocked Punt Return TD: Blocked Field Goal Return TD:	Jordan Pouncey at LSU (Oct. 16, 2021 / 8 games) Adam Shuler vs. Towson (Sept. 28, 2019 / 36 games) Antonio Valentino at Kentucky (Oct. 2, 2021 / 10 games) ris Rainey (2 punts) at Vanderbilt (Nov. 6, 2010 / 146 games) vs. Colorado State (Sept. 15, 2018 / 51 games) James Houston IV block, Tyrie Cleveland 0-yard return vs. Florida State (Nov. 26, 2005 / 211 games)	3+ Rushing Touchdowns: 20+ Pass Completions: 30+ Pass Completions: 40+ Pass Completions: 300+ Yards Passing: 400+ Yards Passing:	155 - Isaiah Brower & and 10 - Ryan O'Keefe 3 - Tyrion Davis-Price, LSU (Oct. 16, 2021 / 7 games) 22 - Cameron Rising, Utah (Sept. 3, 2022 / 1 game) 33 - Liam Welch, Samford (Nov. 13, 2021 / 5 games) 40 - Kyle Shurmur, Vanderbilt (Sept. 30, 2017 / 61 games) 400 - Liam Welch, Samford (Nov. 13, 2021 / 5 games) 400 - Liam Welch, Samford (Nov. 13, 2021 / 5 games)
Blocked PAT Return for Extra Point:	Marcus Thomas block, Reggie Léwis 52-yard return vs. Charleston Southern (Sept. 1, 2018 / 54 games) Jeremiah Moon block, Austin Perry return	100+ Yards Receiving: 150+ Yards Receiving:	105- Brant Kuithe, Utah (Sept. 3, 2022 / 1 game) 184 - Devonta Smith, Alabama (Dec. 19, 2020 / 17 games)
Made Multiple 50-Yard Field Goals: Evan Mcl Missed a PAT:	dam Mihalek (50) vs. Kentucky (Sept. 10, 2022 / 0 games) Pherson (51 + 53 yards) vs. Georgia (Nov. 7, 2020 / 22 games) Chris Howard vs. Alabama (Sept. 18, 2021 / 12 games)	200+ Yards Receiving: 2+ Players with 100+ Yards Receivin 3+ Receiving Touchdowns:	Ja'Marr Chase (127), Justin Jefferson (123) 3 - Jaray Jenkins, LSU (Oct. 16, 2021 / 8 games)
Played Both Ways:	Chris Howard (51 & 45 yards) vs. UCF (Jan. 7, 2021 / 2 games) ece Jefferson, Jordan Sherit vs. LSU (Oct. 7, 2017 / 60 games) Purifoy (CB / RB) vs. Florida State (Nov. 24, 2012 / 117 games) Trent Whittemore at Missouri (Nov. 20, 2021 / 4 games) Thomas Moody (6-yard reception) vs. South Carolina	300+ Yards Total Offense: Kickoff Return Touchdown: Punt Return Touchdown: Fumble Return Touchdown: Interception Return Touchdown:	Utah - 446 (230 rush/216 pass) (Sept. 3, 2022 / 1 game) Montrell Washington (98 yards), Samford (Nov. 13, 2021 / 5 games) Marcus Murphy (82 yards), Missouri (Oct. 18, 2014 / 97 games) Jabari Ellis (18 yards), South Carolina (Nov. 6, 2021 / 6 games) Keidron Smith (65 yards), Kentucky (Sept. 10, 2022 / 0 games)
Rushing & Receiving TDs:	(Nov. 11, 2000 / 275 games) Dameon Pierce (2 Rush/1 Rec)& Malik Davis (1 Rush/1 Rec)	3+ Interceptions (one player): 50+ Yard Field Goal: Blocked a Field Goal:	3 - Corey Webster, LSU (Oct. 12, 2002 / 253 games) Cade York (57 yards), LSU (Dec. 12, 2020 / 18 games)
Forced & Recovered Fumble:	vs. Samford (Nov. 13, 2021 (5 games) Taven Bryan vs. South Carolina (Nov. 12, 2016 / 69 games)	Blocked Field Goal Touchdown:	Joshua Paschal, Kentucky (Oct. 2, 2021 / 10 games) Kentucky, (Oct. 2, 2021 / 10 games) Joshua Paschal block, Trevin Wallace 76-yard return
The Gators Had		Fake Field Goal Touchdown:	Trent Domingue (17-yard run), LSU (Oct. 17, 2015 / 85 games)
2 Gators with 100+ Yards Rushing:	vs. Florida Atlantic (Sept. 4, 2021 / 14 games) Anthony Richardson (160 yards), Malik Davis (107 yards)	Blocked Punt: Blocked Punt Return Touchdown:	Cullen Gillaspia, Texas A&M (Oct. 14, 2017 / 59 games) Josh Jacobs, Alabama (Dec. 3, 2016 / 66 games)
2 Gators with 100+ Receiving Yards:	vs. Alabama (Dec. 19, 2020 / 17 games) Kadarius Toney (153 yards), Kyle Pitts (129 yards)	Fake Punt Touchdown: Missed a PAT: Blocked a PAT:	Tim Sesley (57 yards), SW Louisiana (Nov. 6, 1993 / 366 games) Matt Ruffolo, Kentucky (Oct. 2, 2021 / 10 games) Neil Farrell Jr., LSU (Oct. 16, 2021 / 8 games)

10+ Plays of 20+ Yards in a Game:

11 - vs. Samford (Nov. 13, 2021 / 4 games)





2022 STATISTICAL RANKINGS



FBS	SEC	Value	Category	FBS	AAC	Value
91	11	365	Total Offense	96	8	358.5
100	t-13	22.5	Scoring Offense	75	6	31.5
31	6	209.5	Rushing Offense	67	7	163
118	14	155.5	Passing Offense	101	9	195.5
127	14	90.04	Passing Efficiency	114	11	108.4
t-126	14	0.00 (0-2)	Touchdown-Interception Ratio	t-126	11	0.00 (0-2)
71	10	359	Total Defense	126	11	495.5
79	10	26	Scoring Defense	109	10	35
86	12	150	Rushing Defense	126	11	240
60	8	209	Passing Defense	93	7	255.5
t-77	12	129.8	Passing Efficiency Defense	96	6	142.8
t-93	8	-1	Turnover Margin	t-23	t-2	2
t-88	t-10	2	Takeaways	t-38	t-3	4
41	t-5	2	Interceptions	t-41	t-5	2
12	2	0.5	Sacks Allowed (per game)	12	2	0.5
31	5	70%	Opponent Red Zone %	t-40	t-4	75%
31	5	42.38	Net Punt Average	95	9	37.43
107	13	0.5	Punt Return Average	63	7	7.0
99	12	16.78	Kickoff Return Average	17	2	26.83
86	9	3 (1.5)	Sacks (per game)	t-61	t-5	4 (2.0)
115	11	7 (3.5)	Tackles for Loss (per game)	t-14	t-3	18 (9.0)

- The Florida and South Florida offensive lines have protected their quarterbacks well through two games allowing one each. The UF unit took over six quarters to surrender its first sack of the season.
- The Gators have executed a balanced rushing attack, averaging 209.5 yards per game with three players surpassing 100 yards and over 6.5 yards per carry.
- Florida's defense has been steady, allowing 26 points in both games to start the season, but will look to improve on that mark against a Bulls' offense averaging 31.5 points.

CROSSING PATHS

- UF Head Coach Billy Napier and USF Head Coach Jeff Scott coached together for three seasons at Clemson University from 2008-10. With Napier serving as the offensive coordinator and quarterbacks coach and Scott coaching wide recievers, the Clemson offense scored 31.1 points per game in 2009.
- South Florida tight ends coach and recruiting coordinator Xavier Dye was a former player under Billy Napier from 2007-10. Dye played wide reciever for the Clemson Tigers with his best season coming in 2009, recording 14 catches for 236 yards and three touchdowns.
- Florida punter **Jeremy Crawshaw** and South Florida punter Andrew Stokes both hail from Australia where they were ProKick Australia alums.
- Florida offensive lineman Austin Barber and wide receiver Marcus Burke graduated from Trinity Christian Academy (Jacksonville, Fla.) with USF linebacker CJ Ross, where they helped lead the Conquerors to a 2020 FHSAA Football 3A State Championship.
- Florida wide receiver Ja'Quavion Fraziars and USF cornerback AJ Hamilton were captains
 of the Dunnellon High School (Dunnellon, Fla.) football team in 2019, guiding the Tigers to
 a 9-2 record.

Gators in the Weekly FBS Rankings

Opp. Utah Kentucky USF at Tennessee Eastern Wash.	Total t-47 91	Offense Rush 14 31	Pass 102 118	Total t-96	Defense Rush 113	Pass 68
Utah Kentucky USF at Tennessee	t-47	14 31	102	t-96		
Utah Kentucky USF at Tennessee		31			113	60
Kentucky USF at Tennessee	91 		118			UU
USF at Tennessee				71	79	86
at Tennessee						
Eactorn Wach						
Eastelli Masii.						
Missouri						
LSU						
at Florida State						
ators in 2021 ators in 2020 ators in 2019 ators in 2018 ators in 2017 ators in 2016 ators in 2015 ators in 2014 ators in 2012 ators in 2010 ators in 2009 ators in 2008 ators in 2007 ators in 2007	15 9 45 42 110 116 112 96 115 104 105 83 6 15 14	23 96 107 27 75 113 113 43 88 39 73 44 10 10 24	46 1 16 83 102 79 t-86 106 109 118 89 t-88 41 61 38 28	51 83 9 28 31 5 8 15 8 9 4 9	85 71 8 65 50 37 25 13 33 4 40 31 12 15 10	25 100 32 13 28 2 13 42 7 16 t-6 12 2 20 t-98
	BYE vs. Georgia at Texas A&M South Carolina at Vanderbilt at Florida State ators in 2021 ators in 2020 ators in 2019 ators in 2017 ators in 2016 ators in 2015 ators in 2014 ators in 2014 ators in 2012 ators in 2012 ators in 2010 ators in 2010 ators in 2010 ators in 2009 ators in 2009 ators in 2008	BYE vs. Georgia at Texas A&M South Carolina at Vanderbilt at Florida State ators in 2021 ators in 2020 ators in 2019 ators in 2018 ators in 2017 ators in 2016 ators in 2016 ators in 2015 ators in 2015 ators in 2014 ators in 2010 ators in 2010 ators in 2010 ators in 2009 ators in 2009 ators in 2008 ators in 2008 ators in 2007	BYE vs. Georgia at Texas A&M at Vanderbilt at Florida State at Vanderbilt at Vanderbilt at Vanderbilt at Vanderbilt	BYE vs. Georgia at Texas A&M South Carolina at Vanderbilt at Florida State ators in 2021 ators in 2020 ators in 2019 ators in 2018 ators in 2017 ators in 2016 ators in 2016 ators in 2016 ators in 2015 ators in 2016 ators in 2017 ators in 2018 ators in 2010 ators in 2009 ators in 2000 ators in 2	BYE vs. Georgia at Texas A&M South Carolina at Vanderbilt at Florida State at Florida State 15 23 46 51 ators in 2021 15 23 46 51 ators in 2020 9 96 1 83 ators in 2019 45 107 16 9 ators in 2018 42 27 83 28 ators in 2017 110 75 102 31 ators in 2016 116 113 79 5 ators in 2016 116 113 79 5 ators in 2015 112 113 1-86 8 ators in 2016 116 113 79 5 ators in 2016 116 117 31 4-86 8 ators in 2017 31 31 5 8 8 309 8 ators in 2012 31 41 41 44 44 44 44 44 44 44 44	BYE <t< td=""></t<>

2022 TEAM LEADERS





Passing Yards (TDs / INTs)

Attempts-Rushing Yards (TDs)

Montrell Johnson Jr 19-137 (1)	
Trevor Etienne 14-110 (1)	Jaren Mangham17-67 (3)
Anthony Richardson 17-110 (3)	Michel Dukes8-57 (2)

Receptions-Receiving Yards (TDs)

Ricky Pearsall 6-106 (0)	Xavier Weaver12-170 (0)
Xzavier Henderson 12-91 (0)	Jimmy Horn Jr4-62 (0)
Justin Shorter 4-51 (0)	Omarion Dollison1-39 (0)

Interceptions (Return Yards / TDs)

Amari Burney 1 (0/0)	Mekhi LaPointe 1 (12/0)
Gervon Dexter Sr1 (0/0)	Jayden Curry 1 (0/0)

Total Tackles (Solo-Assisted)

Trey Dean III	21 (10-11)	Mekhi LaPointe	14 (12-2)
Ventrell Miller	15 (5-10)	Dwayne Boyles	12 (9-3)
Rashad Torrence II	14 (9-5)	DJ Gordon IV	12 (8-4)

Tackles for Loss-Yards (Sacks-Yards)

Trey Dean III 2.5-3 (0.5-	0)	Dwayne Boyles	2.0-2 (0-0)
Ventrell Miller 1.5-3 (0-	0)	Tramel Logan	2.0-8 (0-0)

RANKINGS / STANDINGS

A	ssociated Press	Top 25 Po	oll	US	A Today / AFCA (Coaches I	Poll	oll 2021 College Football			ff
Rank	Team	Record	Last	Rank	Team	Record	Last	Rank	Team	'21 Record	<u>Last</u>
1.	Georgia (53)	2-0	2	1.	Alabama (39)	2-0	1	1.	Alabama	12-1	3
2.	Alabama (9)	2-0	1	2.	Georgia (25)	2-0	2	2.	Michigan	12-1	2
3.	Ohio State (1)	2-0	3	3.	Ohio State (1)	2-0	3	3.	Georgia	12-1	1
4.	Michigan	2-0	4	4.	Clemson	2-0	4	4.	Cincinnati	13-0	4
5.	Clemson	2-0	5	5.	Michigan	2-0	5	5.	Notre Dame	11-1	6
6.	Oklahoma	2-0	7	6.	Oklahoma	2-0	7	6.	Ohio State	10-2	7
7.	USC	2-0	10	7.	Oklahoma State	2-0	10	7.	Baylor	11-2	9
8.	Oklahoma State	2-0	11	8.	USC	2-0	12	8.	Ole Miss	10-2	8
9.	Kentucky	2-0	20	9.	Michigan State	2-0	11	9.	Oklahoma State	11-2	5
10.	Arkansas	2-0	16	10.	Kentucky	2-0	20	10.	Michigan State	10-2	11
11.	Michigan State	2-0	14	11.	Arkansas	2-0	17	11.	Utah	10-3	17
12.	BYU	2-0	21	12.	NC State	2-0	13	12.	Pittsburgh	11-2	15
13.	Miami (FL)	2-0	15	13.	Miami (FL)	2-0	16	13.	BYU	10-2	12
14.	Utah	1-1	13	14.	BYU	2-0	25	14.	Oregon	10-3	10
15.	Tennessee	2-0	24	15.	Utah	1-1	15	15.	lowa	10-3	13
16.	NC State	2-0	18	16.	Tennessee	2-0	NR	16.	Oklahoma	10-2	14
17.	Baylor	1-1	9	17.	Ole Miss	2-0	23	17.	Wake Forest	10-3	16
18.	FLORIDA	1-1	12	18.	Wake Forest	2-0	21	18.	North Carolina State	9-3	16
19.	Wake Forest	2-0	23	19.	Baylor	1-1	8	19.	Clemson	9-3	20
20.	Ole Miss	2-0	22	20.	Texas	1-1	22	20.	Houston	11-2	21
21.	Texas	1-1	NR	21.	FLORIDA	1-1	19	21.	Arkansas	8-4	22
22.	Penn State	2-0	NR	22.	Texas A&M	1-1	6	22.	Kentucky	9-3	23
23.	Pittsburgh	1-1	17	23.	Penn State	2-0	NR	23.	Louisiana-Lafayette	12-1	24
24.	Texas A&M	1-1	6	24.	Oregon	1-1	24	24.	San Diego State	11-2	19
25.	Oregon	1-1	NR	25.	Pittsbrugh	1-1	14	25.	Texas A&M	8-4	NR
update	d Sept. 11, 2022			updated S	ept. 11, 2022	updated Dec. 6, 2021					

2022 SEC Standings

Eastern Division					Western Division					
	Conf.	Games	0ve	rall		Conf.	Games	0ve	erall	
Kentucky	1-0	1.000	2-0	1.000	Arkansas	1-0	.000	2-0	1.000	
Georgia	0-0	.000	2-0	1.000	Alabama	0-0	.000	2-0	1.000	
Tennessee	0-0	.000	2-0	1.000	Auburn	0-0	.000	2-0	1.000	
Vanderbilt	0-0	.000	2-1	.667	Mississippi State	0-0	.000	2-0	1.000	
Missouri	0-0	.000	1-1	.500	Ole Miss	0-0	.000	2-0	1.000	
FLORIDA	0-1	.000	1-1	.500	LSU	0-0	.000	1-1	.000	
South Carolina	0-1	.000	1-1	.500	Texas A&M	0-0	.000	1-1	1.000	

2021 SEC Championship Game Alabama 41, Georgia 24 December 4th - Mercedes-Benz Stadium Atlanta, Georgia



TRACKING 2022 OPPONENTS

	h (1-1)	
9/3	at Florida	L, 26-29
9/10	Southern Utah	W, 73-7
9/17	San Diego State	10 PM
9/24	at Arizona State	TBA
10/1	Oregon State	TBA
10/8	at UCLA	TBA
10/15	USC	TBA
10/22	BYE	
10/27	at Washington State	10 PM
11/5	Arizona	TBA
11/12	Stanford	TBA
11/19	at Oregon	TBA
11/26	at Colorado	TBA

Kentucky (2-0)			
9/3	Miami (OH)	W, 37-13	
9/10	at Florida ´	W, 26-16	
9/17	Youngstown State	12 PM	
9/24	Northern Illinois	TBA	
10/1	at Ole Miss	TBA	
10/8	South Carolina	TBA	
10/15	at Mississippi State	TBA	
10/22	BYE		
10/29	at Tennessee	TBA	

TBA

TBA

TBA

at Missouri

Georgia

Louisville

at Vanderbilt

11/12

11/19

11/26

South Florida (1-1)		
9/3	BYU	L, 21-50
9/10	Howard	W, 42-20
9/17	at Florida	7:30 PM
9/24	at Louisville	TBA
10/1	East Carolina	TBA
10/8	at Cincinnati	TBA
10/15	Tulane	TBA
10/22	BYE	
10/29	at Houston	TBA
11/5	at Temple	TBA
11/12	SMU .	TBA
11/18	at Tulsa	9 PM
11/25	Central Florida	TBA

Toni	nessee (2-0	0)
9/1	Ball State	W, 59-10
9/10	at Pittsburgh	W, 34-27 (OT)
9/17	Akron	7 PM
9/24	at Florida	TBA
10/1	BYE	
10/8	at LSU	TB <i>A</i>
10/15	Alabama	TB <i>A</i>
10/22	UT-Martin	TB <i>A</i>
10/29	Kentucky	TB <i>A</i>
11/5	at Georgia	TBA
11/12	Missouri	TB <i>A</i>
11/19	at South Carolina	n TB <i>A</i>
11/26	at Vanderbilt	TB <i>A</i>

Eastern Washington (1-1)		
9/3	Tennessee State	W, 36-29
9/10	at Oregon	L, 14-70
9/17	BYE	
9/24	Montana State	4 PM
10/1	at Florida	12 PM
10/8	at Weber State	8 PM
10/15	Sacramento State	7 PM
10/22	at Cal Poly	8 PM
10/29	Portland State	4 PM
11/5	at Idaho	3 PM
11/12	at Montana	3 PM
11/19	Northern Colorado	4 PM
Missouri (1-1)		

•			
Missouri (1-1)			
9/3 9/10 9/17 9/24 10/1 10/8	Louisiana Tech at Kansas State Abilene Christian at Auburn Georgia at Florida	W, 52-24 L, 12-40 12 PM TBA TBA	
10/15 10/22 10/29 11/5 11/12 11/19 11/25	BYE Vanderbilt at South Carolina Kentucky at Tennessee New Mexico State Arkansas	TBA TBA TBA TBA TBA	

LSU	(1-1)	
9/4	vs. Florida State	L, 23-24
9/10	Southern	W, 65-17
9/17	Mississippi State	6 PM
9/24	New Mexico	7:30 PM
10/1	at Auburn	TBA
10/8	Tennessee	TBA
10/15	at Florida	TBA
10/22	Ole Miss	TBA
10/29	BYE	
11/5	Alabama	TBA
11/12	at Arkansas	TBA
11/19	UAB	TBA
11/26	at Texas A&M	TBA
C	"" (2 O)	

Geo	rgia (2-0)	
9/3	vs. Oregon	W, 49-3
9/10	Samford	W, 33-0
9/17	at South Carolina	12 PM
9/24	Kent State	12 PM
10/1	at Missouri	TBA
10/8	Auburn	TBA
10/15	Vanderbilt	TBA
10/22	BYE	
10/29	vs. Florida	3:30 PM
11/5	Tennessee	TBA
11/12	at Mississippi State	TBA
11/19	at Kentucky	TBA
11/26	Georgia Tech	TBA

Texas A&M (1-1)			
9/3	Sam Houston	W, 31-0	
9/10	Appalachian State	L, 14-17	
9/17	Miami	9 PM	
9/24	vs. Arkansas	TBA	
10/1	at Mississippi State	TBA	
10/8	at Alabama	TBA	
10/15	BYE		
10/22	at South Carolina	TBA	
10/29	Ole Miss	TBA	
11/5	Florida	TBA	
11/12	at Auburn	TBA	
11/19	UMass	TBA	
11/26	LSU	TBA	

	th Carolina (1	-1)
9/3 9/10	Georgia State at Arkansas	W, 35-14 L. 30-44
9/10	Georgia	L, 30-44 12 PM
9/1/	Charlotte	12 PM
10/1	South Carolina State	TBA
10/8	at Kentucky	TBA
10/15	BYF	IDA
10/22	Texas A&M	TBA
10/29	Missouri	TBA
11/5	at Vanderbilt	TBA
11/12	at Florida	TBA
11/19	Tennessee	TBA
11/26	at Clemson	TBA

Vanderbilt (2-1)			
Van 8/27 9/3 9/10 9/17 9/24 10/1 10/8 10/15 10/22 10/29 11/5 11/12	at Hawaii Elon Wake Forest at Northern Illinois at Alabama BYE Ole Miss at Georgia at Missouri BYE South Carolina at Kentucky	W, 63-10 W, 42-31 L, 25-45 3:30 PM TBA TBA TBA TBA	
11/19 11/26	Florida Tennessee	TBA TBA	

11/26	lennessee	IBA
Flor	rida State (2	-0)
8/27	Duquesne	W, 47-7
9/4	vs. LSU	W, 24-23
9/10	BYE	7 70 014
9/16	at Louisville	7:30 PM
9/24	Boston College	TBA
10/1	Wake Forest	TBA
10/8	at NC State	TBA
10/15	Clemson	TBA
10/22	BYE	
10/29	Georgia Tech	TBA
11/5	at Miami	TBA
11/12	at Syracuse	TBA
11/19	Louisiana	TBA
11/25	Florida	7:30 PM

COMBINED RECORD OF 2022 OPPONENTS LAST SEASON: 87-68 (.561)

2021 AWARDS HUB

SEC Media Preseason Awards (first team)

SEC Coaches Preseason Awards (first team)

Kaiir Elam - DEFENSIVE BACK

Jim Thorpe Award Watch List

(Tennessee)

(Tennessee)

Mention (Samford)

Chuck Bednarik Award Watch List

Bronko Nagurski Award Watch List

Emory Jones - QUARTERBACK SEC Co-Offensive Player of the Week

Manning Award "Stars of the Week"

CFPA National Performer of the Week

Davey O'Brien Award Mention

Johnny Unitas Golden Arm Award (Top 25)

Zachary Carter - DEFENSIVE LINEMAN Reese's Senior Bowl SEC Co-Defensive Lineman of the Week (FAU - Game 1) SEC Media Preseason Awards (first team) SEC Coaches Preseason Awards (first team)

SEC Community Service Team Freddie Solomon Community Spirit Award Allstate Good Works Team Nominee Wuerffel Trophy Watch List

Chuck Bednarik Award Watch List Jace Christmann- KICKER 2021 All-SEC Freshman Team (Punter)
Lou Groza Award Watch List

Jacob Copeland – WIDE RECEIVER SEC Media Preseason Awards (third team)

SEC Coaches Preseason Awards (third team)

Ventrell Miller - LINEBACKER SEC Media Preseason Awards (second team) SEC Coaches Preseason Awards (second team) Butkus Award Watch List

Jeremiah Moon - LINEBACKER **Reese's Senior Bowl** CoSIDA Academic All-America Mayo Clinic Comeback Player of the Year Senior CLASS Award Semifinalist William V. Campbell Trophy Semifinalist

Marco Ortiz - LONG SNAPPER Burlsworth Trophy Mention

Dameon Pierce - RUNNING BACK **Reese's Senior Bowl**

Anthony Richardson – QUARTERBACK 2021 All–SEC Freshman Team (Quarterback) CFPA National Performer of the Week Mention (USF)

- Florida's 2022 opponents went a combined 87-68 (.561) last year, which is .99 points higher than one year ago, when Florida's 2021 schedule posted a .462 winning percentage the year prior.
 - » UF has four opponents coming off 10-win seasons (Utah, Kentucky, EWU, Georgia) while nine went bowling.
 - » This is despite having two 2022 opponents that went 2-10 last season in USF and Vanderbilt.



NFL GATORS #GatorMade

Position	Team
0L	Arizona Cardinals
CB	Arizona Cardinals
TE	Atlanta Falcons
WR	Baltimore Ravens
CB	Buffalo Bills
CB	Carolina Panthers
K	Carolina Panthers
DT	Cincinnati Bengals
K	Cincinnati Bengals
DT	Cleveland Browns
	Dallas Cowboys
WR	Denver Broncos
LB	Detroit Lions
	Green Bay Packers
LB	Houston Texans
RB	Houston Texans
	Jacksonville Jaguars
	Kansas City Chiefs
•	Kansas City Chiefs
	Los Angeles Rams
	Los Angeles Rams
	Minnesota Vikings
	New England Patriots
	New Orleons Saints
	New York Giants
	New York Giants
	Philadelphia Eagles
	Seattle Seahawks
	Tampa Bay Buccaneers
	Tampa Bay Buccaneers
QB	Tampa Bay Buccaneers
	OL CB TE WR CB CB K DT K DT DE WR LB DL LB

31 former Gators can be found on NFL 53-man rosters following the Aug. 30 roster cut deadline. *last updated 8/29/22

FLORIDA GATORS.COM

OFFENSE CAREER HIGHS

#0 JA'QUAVION FRAZIARS

Receptions: 2 (Vanderbilt, 2021) Receiving Yards: 10 (Vanderbilt, 2021) Receiving TDs: 1 (2x last vs. Vanderbilt, 2021) Long Catch: 16 (at South Carolina, 2021)

#1 RICKY PEARSALL

Receptions: 9 (Washington St., 2021) Receiving Yards: 132 (at UCLA, 2021) Receiving TDs: 2 (Arizona, 2021) Long Catch: 65 (at UCLA, 2021)

Rushes: 2 (Wisconsin, 2021) Rush Yards: 29 (at Oregon State, 2020) Rushing TDs: 1 (2x, last vs. Southern Utah, 2021)

Pass Attempts: 1 (UCLA, 2020) Pass Completions: 1 (UCLA, 2020) Pass Yards: 52 (UCLA, 2020) Passing TDs: 1 (Colorado, 2021) Long Pass: 51 (UCLA, 2020)

#2 MONTRELL JOHNSON JR.

Rushes: 19 (Marshall, 2021) Rush Yards: 150 (at Arkansas St., 2021) Rushing TDs: 4 (Ohio, 2021) Long Rush: 99 (at Arkansas St. 2021)

Receptions: 2 (Nicholls, 2021) Receiving Yards: 16 (Nicholls, 2021) Long Catch: 15 (2x, last vs. Texas St., 2021)

#3 XZAVIER HENDERSON

Receptions: 7 (Samford, 2021) Receiving Yards: 68 (USF, 2021) Long Catch: 43 (Arkansas, 2020) Receiving TDs: 1 (3x last at South Carolina, 2021)

Punt Returns: 3 (4x last vs. UCF, 2021) Punt Return Yards: 50 (Florida Atlantic, 2021) Punt Return Long: 33 (Florida Atlantic, 2021)

Kick Returns: 3 (Utah, 2022) Kick Return Yards: 49 (Utah, 2022) Kick Return Long: 19 (Utah, 2022)

#4 JUSTIN SHORTER

Receptions: 6 (2x last vs. Samford, 2021) Receiving Yards: 113 (at LSU, 2021) Receiving TDs: 2 (at LSU, 2021) Long Catch: 52 (at South Carolina, 2021)

Kick Returns: 2 (Oklahoma, 2020) Kick Return Yards: 34 (Oklahoma, 2020) Kick Return Long: 18 (Oklahoma, 2020)

#5 NAY'QUAN WRIGHT

Rushes: 10 (Utah, 2022) Rush Yards: 58 (Alabama, 2021) Rushing TDs: 1 (3x, last vs. Tennessee, 2021) Long Rush: 34 (Vanderbilt. 2021)

Receptions: 5 (vs. Kentucky, 2020) Receiving Yards: 71 (Georgia, 2020) Receiving TDs: 1 (Samford, 2021) Long Catch: 51 (Vanderbilt, 2021)

Kick Returns: 2 (Oklahoma, 2020) Kick Return Yards: 40 (Oklahoma, 2020) Kick Return Long: 25 (Oklahoma, 2020)

#7 TREVOR ETIENNE

Rushes: 9 (Kentucky, 2022) Rushing Yards: 64 (Utah, 2022) Rushing TDs: 1 (Kentucky, 2022) Long Rush: 21 (Utah, 2022)

Receptions: 2 (Utah, 2022) Receiving Yards: 9 (Utah, 2022) Long Catch: 7 (Utah, 2022)

Kick Returns: 2 (Kentucky, 2022) Kick Return Yards: 30 (Kentucky, 2022) Kick Return Long: 19 (Kentucky, 2022)

#8 DAEJON REYNOLDS

Receptions: 2 (2x last vs. Utah, 2022) Receiving Yards: 5 (Utah, 2022) Long Catch: 5 (Utah, 2022)

#9 KEON ZIPPERER

Receptions: 4 (2x last vs. Alabama, 2021) Receiving Yards: 51 (Alabama, 2021) Receiving TDs: 2 (Arkansas, 2020) Long Catch: 39 (Georgia, 2020)

Kick Returns: 2 (South Carolina, 2020) Kick Return Yards: 21 (South Carolina, 2020) Kick Return Long: 13 (South Carolina, 2020)

#10 JACK MILLER III

Pass Attempts: 8 (Akron, 2021) Pass Completions: 5 (Akron, 2021) Pass Yards: 66 (Akron, 2021) Pass TDs: N/A Long Pass: 25 (Akron, 2021)

Rushes: 3 (at Rutgers, 2021) Rush Yards: 23 (Nebraska, 2020) Rushing TDs: 1 ((Nebraska, 2020) Long Rush: 21 (Nebraska, 2020)

#14 TRENT WHITTEMORE

Receptions: 4 (2x last at Kentucky, 2021) Receiving Yards: 47 (Oklahoma, 2020) Long Catch: 45 (Missouri, 2021) Receiving TDs: 1 (2x last vs. Vanderbilt, 2021)

Rushes: 1 (Missouri, 2020) Rush Yards: -2 (Missouri, 2020)

Pass Attempts: 1 (4x last vs. UCF, 2021)
Pass Completions: 1 (3x last at Missouri, 2021)
Pass Yards: 22 (at LSU, 2021)
Passing TDs: 1 (2x last at Missouri, 2021)
Long Pass: 22 (at LSU, 2021)

#15 ANTHONY RICHARDSON

Pass Attempts: 35 (Kentucky, 2022) Pass Completions: 17 (Utah, 2022) Pass Yards: 168 (Utah, 2022) Pass TDs: 3 (at LSU, 2021) Long Pass: 75 (USF, 2021)

Rushes: 12 (Georgia, 2021) Rush Yards: 160 (Florida Atlantic, 2021) Rushing TDs: 3 (Utah, 2022) Long Rush: 80 (USF, 2021)

#18 DANTE ZANDERS

Receptions: 1 (Kentucky, 2022) Receiving Yards: 4 (Kentucky, 2022) Long Catch: 4 (Kentucky, 2022)

#21 LORENZO LINGARD

Rushes: 5 (USF, 2021) Rush Yards: 21 (USF, 2021) Long Rush: 13 (Oklahoma, 2020)

Receptions: 1 (Vanderbilt, 2021) Receiving Yards: 9 (Vanderbilt, 2021) Long Catch: 9 (Vanderbilt, 2021)

#82 JA'MARKIS WESTON

Receptions: 3 (Florida Atlantic, 2021) Receiving Yards: 44 (Florida Atlantic, 2021) Receiving TDs: 1 (Samford, 2021) Long Catch: 36 (Florida Atlantic, 2021)

Kick Returns: 2 (2x last vs. Utah, 2022) Kick Return Yards: 32 (Utah, 2022) Kick Return Long: 20 (Utah, 2022)

#86 JORDAN POUNCEY

Receptions: 1 (Oklahoma, 2020) Receiving Yards: 27 (Oklahoma, 2020) Receiving TDs: 1 (Oklahoma, 2020) Long Catch: 27 (Oklahoma, 2020)

#88 MARCUS BURKE

Receptions: 2 (at South Carolina, 2021) Receiving Yards: 73 (at South Carolina, 2021) Long Catch: 61 (at South Carolina, 2021)

#99 Lloyd Summerall

Kick Returns: 1 (Samford, 2021) Kick Return Yards: 20 (Samford, 2021) Kick Return Long: 20 (Samford, 2021)



DEFENSE CAREER HIGHS

#0 TREY DEAN III

Tackles: 12 (Utah, 2022)

Forced Fumble: 1 (vs. Miami, 2019)
Fumble Recoveries: 1 (Oklahoma, 2020)
Sacks: 1 (2x last vs. Georgia, 2021)
Interceptions: 1 (4x, last vs. Vanderbilt, 2021)
Interception Return Yards: 44 (at Florida State, 2018)
Interception Return Long: 44 (at Florida State, 2018)

#1 BRENTOX COX JR.

Tackles: 10 (Utah, 2022)
Sacks: 4 (FSU, 2021)
Forced Fumbles: 1 (FSU, 2021)
Fumble Recoveries: 1 (Missouri, 2020)

#2 AMARI BURNEY

Tackles: 10 (Alabama, 2020) Sacks: 1.0 (4x, last Kentucky, 2022) Fumble Recoveries: 1 (Tennessee, 2019) Interceptions: 1 (3x, last vs. Utah, 2022)

#3 JASON MARSHALL JR.

Tackles: 3 (3x last vs. UCF, 2021) Interceptions: 1 (FSU, 2021) Interception Return Yards: -3 (FSU, 2021) Interception Return Long: -3 (FSU, 2021)

#4 DAVID REESE

Tackles: 2 (3x, last vs Ole Miss, 2020)

#5 KAMARI WILSON

Tackles: 2 (2x, last vs Kentucky, 2022)

#6 SHEMAR JAMES

Tackles: 7 (Kentucky, 2022)

#8 JALEN KIMBER

Tackles: 2 (Utah, 2022)

#9 GERVON DEXTER

Tackles: 9 (2x last vs. UCF, 2021) Interceptions: 1 (2x last vs Kentucky, 2022) Sacks: 1.0 (Alabama, 2021)

#12 JUSTUS BOONE

Tackles: 2 (2x last vs Kentucky, 2022) Sacks: 1 (Kentucky, 2022)

#13 DONOVAN MCMILLON

Tackles: 2 (4x last vs. Utah, 2022)

#14 CHIEF BORDERS

Tackles: 1 (UCF, 2021)

#15 DEREK WINGO

Tackles: 6 (UCF, 2021)

#16 TRE'VEZ JOHNSON

Tackles: 5 (2x last vs. Florida Atlantic, 2021)
Sacks: 1 (Florida Atlantic, 2021)
Interceptions: 1 (2x last at Kentucky, 2021)
Interception Return Yards: 26 (at Kentucky, 2021)
Interception Return Long: 26 (at Kentucky, 2021)

#17 SCOOBY WILLIAMS

Tackles: 2 (UCF, 2021)

#18 DANTE ZANDERS

Tackles: 4 (USF, 2021)

Sacks: 0.5 (Florida Atlantic, 2021)

#20 COREY COLLIER JR.

Tackles: 1 (Missouri, 2021) Sacks: 1 (Missouri, 2021)

#21 DESMOND WATSON

Tackles: 3 (Florida Atlantic, 2021)

#22 RASHAD TORRENCE II

Tackles: 15 (Vanderbilt, 2021) Interceptions: 2 (Georgia, 2021) Fumble Recoveries: 1 (Georgia, 2021) Interception Return Yards: 1 (Georgia, 2021) Interception Return Long: 3 (Georgia, 2021)

#23 JAYDON HILL

Tackles: 4 (UT-Martin, 2019)

#24 AVERY HELM

Tackles: 5 (Vanderbilt, 2021)

#25 ETHAN POUNCEY

Tackles: 2 (2x last vs. Vanderbilt, 2021)

#26 KAMAR WILCOXSON

Tackles: 2 (Oklahoma, 2020) Fumble Recoveries: 1 (Missouri, 2020)

#27 JADARRIUS PERKINS

Tackles: 7 (Vanderbilt, 2021)

Fumble Recoveries: 1 (Coahoma Community College, 2019)

#28 DEVIN MOORE

Tackles: 2 (Kentucky, 2022)

#30 DIWUN BLACK

Tackles: 2 (USF, 2021)

#33 PRINCELY UMANMIELEN

Tackles: 4 (3x last vs. Kentucky, 2022) Sacks: 1.0 (2x last vs. Tennessee, 2021)

#51 VENTRELL MILLER

Tackles: 16 (LSU, 2020) Sacks: 2.0 (vs. Miami, 2019) Interceptions: 1 (Idaho, 2018)

Interception Return Yards: 82 (Idaho, 2018)

#52 ANTWAUN POWELL-RYLAND JR.

Tackles: 2 (2x last vs. Utah, 2022) Sacks: 1.5 (Vanderbilt, 2021)

#92 JALEN LEE

Tackles: 3 (UCF, 2021) Sacks: 1 (Missouri, 2020) Forced Fumbles: 1 (Missouri, 2020)

#94 TYREAK SAPP

Tackles: 3 (2x last vs Kentucky, 2022)

#99 LLOYD SUMMERALL III

Tackles: 3 (Vanderbilt, 2021) Sacks: 1 (Oklahoma, 2020)

SPECIAL TEAMS CAREER HIGHS

#26 JEREMY CRAWSHAW

Punts: 8 (Missouri, 2021) Punt Yards: 309 (Missouri, 2021) Punt Average: 50.0 (Vanderbilt, 2021) Punt Long: 69 (Vanderbilt, 2021) Rushes: 1 (Vanderbilt, 2021) Rush Yards: 28 (Vanderbilt, 2021) Long Rush: 28 (Vanderbilt, 2021)

#49 ADAM MIHALEK

Field Goal Attempts: 2 (Kentucky, 2022) Field Goals Made: 2 (Kentucky, 2022) Field Goal Long: 50 (Kentucky, 2022) Kickoffs: 5 (Utah, 2022) Kickoff Yards: 305 (Utah, 2022) Kickoff Average: 64.5 (Kentucky, 2022)

HEAD COACH BILLY NAPIER

Napier hired as the 28th head coach in Florida football history

ollowing a late-morning flight from Louisiana and a police escort from the Gainesville Air Center, Billy Napier planted his feet on the University of Florida campus at 12:12 p.m. on Sunday, Dec. 5.

That's the time Napier stepped from a van that carried his wife, their three kids and his mother, and into a throng of cheering fans ready to welcome him to Gator Nation. Napier arrived to similar fanfare at the airport when he was met by the UF band and cheerleaders.

"Let's go Napier!" yelled a young man as soon as Napier appeared from behind the van's sliding door.

"We love you Napier family," another young man screamed.

Napier flashed a big grin, did a Gator Chomp and then wiggled his way through the crowd — stopping for a few selfies along the way — toward the Heavener Football Complex to begin a day full of first-day-on-the-job tasks, including an introductory press conference.

"Well, back to finals," one of the young men said as Napier passed.

Much like finals week for UF students, it's been whirlwind week for Napier since he was announced as Florida's head coach a week ago.

Napier concluded his four seasons as head coach at Louisiana Lafayette on Saturday, Dec. 4, with a 24-16 win over Appalachian State in the Sun Belt Conference Championship Game. He said he slept about six hours before packing up the family for the trip to Florida.

"We made a great memory there, so I slept a lot better after we took care of business," Napier said minutes after his first visit to the Gators' locker room. "It was a great week. I don't think we could have drawn up a better ending, just so happy for the players. Four years of work kind of culminated there at Cajun Field. To see them be rewarded was a pretty awesome experience."

Prior to Dec. 5, the 42-year-old Napier said the last time he touched down at UF was in 2011 as an offensive analyst for Alabama when the Crimson Tide rolled into town. While he took care of unfinished business at Louisiana and did not visit campus before accepting an offer from UF Athletic Director Scott Stricklin to take over the program, Napier has a past relationship with the Gators.

He can thank his late father, Bill Napier, for that.

The elder Napier was a longtime high school head coach in north Georgia and is the all-time winningest coach at Murray County High in Chatsworth, the same school Billy Napier played quarterback. Bill Napier started to root for the Gators in the early 1990s when Steve Spurrier was UF's head coach and found inspiration for his Murray County Indians from the Gators.

The memory brought a smile to Bill's son on Sunday. They used to watch Spurrier's Gators play on TV together when Billy was growing up. Bill Napier died in 2017 from Lou Gehrig's Disease.

"He was a big Spurrier, Gators fan," Billy said. "I grew up watching Danny Wuerffel, all the greats. It probably wouldn't be right for me to mention more and then miss a few. My dad actually was at the same school for 23 years. Eventually, he got the head coaching job and he changed the uniforms at the school to be exactly like Florida's."

"It's humbling. That's all I can say," he said. "I am just thankful. A lot of people contributed to me being here. This is certainly not about me. I just want everybody to know how humbled I am to have this opportunity to lead at the University of Florida. I look forward to taking great pride in representing this university, this community, all the people that came before me.

"I'm going to work and be relentless in our approach here. There's no question that we've got work to do and we look forward to the challenge."

Napier finished 40-12 at Louisiana and returns to the Southeastern Conference, where he spent a season as an Alabama offensive analyst in 2011 and then four seasons coaching receivers from 2013-16.

Napier's deep roots in the game include stints on both Clemson coach Dabo



BILLY NAPIER compiled a 40-12 record in four years as head coach at the University of Louisiana Lafayette.



Swinney's staff and five seasons overall under Nick Saban at Alabama. After multiple offers to leave Louisiana the past couple of seasons, Napier finally decided the time was right when the Gators called.

"I think it was time for the next challenge," he said. "I think it's a unique time at the University of Florida, relative to the investment the administration was willing to make. The great opportunity that we have moving into the new facility this summer, and the history and the tradition, the iconic players and coaches that have competed here. I think this is a unique place at a unique time and I'm looking forward to the challenge of leading here."





Billy Napier enters his first season with the Gators after being named the 29th head coach in program history on Nov. 28, 2021

In a short period of time since his arrival in Gainesville, Napier made an unprecedented impact on the Gators Football program. Within the first 60 days, he built a top-notch football staff—both on and off the field—and signed a recruiting class that ranked among the top 20 in the nation.

Louisiana (2018-21)

Napier spent four seasons at Louisiana-Lafayette and finished with a career record of 40-12, a perfect 16-0 mark against members of the Sun Belt West Division, four consecutive West Division titles, four straight bowl appearances, a share of the Sun Belt title in 2020 and 2021 Sun Belt Conference Champions.

A two-time Sun Belt Conference Coach of the Year (2019 & 2021), Napier took the Ragin' Cajuns to unprecedented heights when the team broke into the national rankings in 2020 for the first time in the modern era. The team finished the campaign ranked No. 15 in the AP Top-25, No. 16 in the USA Today/Amway Coaches Poll and No. 19 in the College Football Playoff, Louisiana's highest rankings in all three polls.

In 2021, he led the program to their first conference championship title since 2005 and only the second time in program history. Napier concluded his final season with a 12-1 record, the most single-season wins in school history after setting it with 11 in his second year. The 12 straight wins also set the program record for consecutive victories, as the previous record was eight in 1976.

Napier led Louisiana to its fourth straight Sun Belt Conference Championship game with a 24-16 victory over Appalachian State to finish with a career record of 28-7 against conference opponents. Louisiana became the first team in conference history to make all four conference championship games.

Napier's Louisiana team produced two 2022 NFL Draft picks in safety Percy Butler and tackle Max Mitchell, who were both drafted in the fourth round by the Washington Commanders and the New York Jets, respectively.

The 2020 Louisiana Sports Writer Association Coach of the Year, Napier navigated Louisiana through a season heavily impacted by COVID-19 and claimed a share of the Sun Belt

Conference Championship, its third-straight West Division title and its second-straight bowl victory, a 31-24 win over UTSA in the SERVPRO First Responder Bowl. The Ragin' Cajuns also advanced to its third consecutive Sun Belt Championship game, but was canceled due to COVID-19.

Napier's team broke into the national rankings for the first time in the modern era following its week one upset at No. 23 lowa State, marking the first win over a ranked opponent on the road and only the second time in program history. He concluded non-conference matchups at Louisiana with a record of 13-5, as three of the losses came against ranked opponents - No.1 Alabama, No. 16 Mississippi State and No. 19 Texas.

Both the offense and defense continued to flourish in 2020 under Napier's watch. Offensively, the team ranked 29th nationally in scoring offense (33.6) and 43rd nationally in total offense (421.5), while the defense ranked 31st in scoring defense (22.0) and 33rd in total defense (355.4).

Napier coached Louisiana to 14 Sun Belt All-Conference selections, led by First Team selections Elijah Mitchell and Chris Smith. Mitchell wrapped up his stellar career ranking fifth in career scoring (276), fifth in career rushing touchdowns (41) and sixth in career rushing yards (3,267) before being drafted in the sixth round by the San Francisco 49ers.

Smith additionally earned First Team All-America honors from CBSSports/247Sports, Pro Football Focus and Second Team All-America honors from the FWAA, marking the second consecutive season that a Ragin' Cajun earned All-America honors under Napier.

In just the second season (2019) under Napier, the program set the all-time single season victories (11) at the time and second-straight trip to the Sun Belt Championship Game after clinching the league's West Division title with a 53-3 victory over Troy. The 11 victories also marked the first double-digit win season in program history and the first of three consecutive 10-plus win years by Napier. He was voted the program's first Sun Belt Coach of the Year, becoming the third Louisiana coach to earn the distinction of top coach and the first since 1993 in their respective conference.

Napier coached three 2020 NFL Draft picks in Raymond Calais (RB), Kevin Dotson (G) and Robert Hunt (G), tying the

program record for draft selections in a year. Hunt became the third-highest pick in team history as he was selected 39th overall by the Miami Dolphins. A First Team All-American selection by the Associated Press, USA Today, Sports Illustrated, Pro Football Focus and a Second Team All-American by Sporting News, Dotson was drafted in the fourth round by the Pittsburgh Steelers. Calais was tabbed by the reigning Super Bowl Champions, Tampa Bay Buccaneers in the seventh round.

In Napier's first season at the helm, the Ragin' Cajuns (7-7, 5-3) won the 2018 Sun Belt Conference West Division Championship, advancing to the inaugural conference championship game. Louisiana accepted an invitation to the AutoNation Cure Bowl, its first bowl trip since 2016.

Arizona State (2017)

Prior to his stint at Louisiana, Napier was the offensive coordinator and quarterbacks coach at Arizona State in 2017.

Napier guided the Sun Devils' offense to the 14th highest-graded offense in the FBS according to Pro Football Focus - including the 10th highest-graded passing attack in the nation. ASU was ranked 54th in the nation in total offense last season and 86th in the passing game the season prior. The offensive turnaround (+40 positions) was the eighth-largest in the FBS and ASU was one of just three programs to move from outside the Top-50 to inside of it in just one season. The 76-spot swing in the passing game rankings was the third highest in all of the FBS.

ASU developed one of the elite red zone scoring teams in the nation under Napier, tied for first nationally in converting on 95.83 percent of its red zone appearances (46-of-48) with the only two "blemishes" against the Sun Devils coming when the team took a knee late in the fourth quarter. ASU was 11th nationally in red zone touchdown scoring rate with 36 touchdowns on those 48 attempts (75.00).

FLORIDA GATORS.COM

Ball security was another notable facet of Napier's offense. The Sun Devils turned the ball over just 11 times in 2017, which ranked 12th nationally after finishing 82nd in the country a year ago with 21 turnovers.

Alabama (2011, 2013-16)

Napier's first experience in the SEC came at Alabama in 2011 and he later returned to Crimson Tide from 2013-17 as the wide receivers coach.

He was instrumental in helping Nick Saban and Alabama achieve a 63-7 record in five seasons (2011, 2013-2016), two National Championships (2011 & 2015) and was part of the great run of 26 consecutive wins from 2015-2016. In 70 games at Alabama, the Crimson Tide offense averaged 6.27 yards per play and 36.4 points per game. Napier coached three first round draft picks in Amari Copper, Jerry Jeudy, Amari Copper and Calvin Ridley while in Tuscaloosa.

In 2016, Napier's wide receiver corps were led by junior ArDarius Stewart, a third-round pick by the New York Jets in 2017 and Ridley. Stewart snagged in a team-leading eight touchdowns and 864 yards while Ridley totaled a team-high 72 receptions. Napier also helped develop wide outs Gehrig Dieter (Kansas City) and Cam Sims (Washington), both who were NFL free agent signees.

After recruiting Ridley to sign with the Crimson Tide, Napier coached him to a freshman-record and team-leading 89 catches for 1,045 yards and seven touchdowns in 2015 along with being named a USA Today Freshman All-American.

Napier played a vital role in Cooper's historical campaign in the 2014 season. He became Alabama's first Biletnikoff Award winner and caught a school- and SEC-record 124 passes for a UA-record 1,727 receiving yards and 16 touchdowns. Cooper led the country in receptions (124), was second nationally in receiving yards (1,727), receiving touchdowns (16) and catches per game (8.9) while ranking third in yards per game (123.4). A Heisman Trophy finalist and unanimous first team All-American, Cooper smashed all of the Tide's career receiving marks with 228 receptions, 3,463 yards and tied the SEC record with 31 receiving touchdowns.

In his first season as the Crimson Tide's receivers coach in 2013, Napier built a deep and talented group of wide outs. Alabama had four players with at least 32 receptions, led by Cooper's 45 catches for 736 yards.

The 2011 season marked the first year for Napier

on the Alabama staff as he served as an offensive analyst, helping the Crimson Tide win the 2011 BCS national championship. The Tide ranked 16th in scoring offense, 30th in total offense and 17th in rushing offense in 2011.

Colorado State (2012)

After a year at Alabama, Napier served as the assistant head coach and quarterbacks coach at Colorado State in 2012 for former Florida head coach Jim McElwain.

Injuries forced Napier to go deep down the bench looking for quarterbacks during his one season in Fort Collins. The Rams saw three quarterbacks play significant snaps as the starter with Garrett Grayson going down early in the season and M.J. McPeek followed two weeks later, forcing redshirt freshman Conner Smith into action. The trio combined to throw for 2,520 yards and 17 touchdowns in 2012 as Colorado State won three of its final five games.

Clemson (2003-04, 2006-10)

Before his first stretch at Alabama, Napier spent seven years in two different stints at Clemson. During Napier's final two seasons at Clemson he was the offensive coordinator and quarterbacks coach.





At the age of 29, he became the youngest coordinator in the nation and in Clemson history. In his first season as Clemson's coordinator, the 2009 Tigers scored a school-record 436 points and collected 54 touchdowns (third-most in school history), averaged 5.73 yards per play (fourth best) and finished as the ACC Atlantic Division champions. Quarterback Kyle Parker was named a Freshman All-American and nine players Napier coached from 2009-10 went on to have careers in the NFL.

He also served as Clemson's recruiting coordinator from 2006-08. In those three seasons, he compiled two top-25 recruiting classes, according to Rivals.com, and in 2008, his class was tabbed as the second-best in the nation by ESPN.com. Known to his peers as a top recruiter, Napier signed several players who went on to the NFL, including Kavell Conner, Crezdon Butler, Brandon Thompson and Marcus Gilchrist.

Napier was the 2007-08 tight ends coach at Clemson, helping lead the Tigers to two bowl games and a prolific offense.

The 2007 season featured a 9-4 record and the ACC's highest-scoring offense. In his first year back with Clemson (2006), Napier worked primarily with the Tigers' tight ends but also was responsible for the punt team and assisted in several special-teams capacities. The 2006 Tigers led the ACC in total offense, rushing and scoring offense, advancing to the Music City Bowl.

Clemson averaged 410.9 yards per game and

32.7 points, more than doubling its opponent's totals. Tight end Hunter Thomas started all 11 games for the Tigers, averaging 19.1 yards per reception. Michael Palmer, who Napier coached for three seasons, went on to the NFL. He also worked with the special teams units, helping develop the 2009 ACC Player of the Year and a unanimous All-American, C.J. Spiller.

He began his coaching career as an offensive graduate assistant at Clemson in 2003-04. The Tigers won nine games, including the Peach Bowl against Tennessee. The following season, Napier was a graduate assistant on defense, and gained his first experience with recruiting off the field.

Background

As a player, Napier was a four-year letterwinner and two-time All-Southern Conference selection as the starting quarterback at Furman. The Paladins won two conference championships and in 2001, Napier's junior year, advanced to the Division I-AA national championship game, losing to Montana.

He completed 64.8-percent of his career passes, setting a school record. As the team captain during a record-setting senior season, Napier amassed 2,475 passing yards, also a Furman record, and was a finalist for the Walter Payton Award, given annually to the nation's most outstanding FCS offensive player.

Napier grew up in Chatsworth, Georgia, and graduated from Murray County High School in

1998. He is married to the former Ali Gunn and the couple has a daughter, Annie, and sons, Sammy Nelson and Charlie. He earned his Bachelor's degree in health & exercise science from Furman in 2002.

I	BILLY	NAPIER COACHING HISTORY
	Year	Team, Position (Record as HC)
	2022-P	res. Florida, Head Coach
	2018-2	Louisiana, Head Coach (40-12)
	2017	Arizona State, Offensive Coordinator/QB
	2013-17	Alabama, Assistant Coach/WR
	2012	Colorado State, Assistant Coach/QB
	2011	Alabama, Offensive Analyst
	2009-1	Clemson, Offensive Coordinator/QB
	2006-0	8 Clemson, Assistant Coach/TE, Recruiting
	2005	South Carolina State, Assistant Coach/QB
	2003-0	4 Clemson, Graduate Assistant

BILLY NAPIER POSTSEASON EXPERIENCE				
Year	Bowl Game			

2021 Sun Belt Conference Champions 2020 Sun Belt Conference Co-Champions 2020 SERVPRO First Responder Bowl Champions 2020 Sun Belt Conference Championship Game 2020 LendingTree Bowl Champions 2019 Sun Belt Conference Championship Game 2018 **AutoNation Cure Bowl** 2018 Sun Belt Conference Championship Game 2017 Hyundai Sun Bowl 2016 National Championship Game 2016 College Football Playoff Semifinal Game 2016 SEC Championship Game 2015 National Championship Game 2015 College Football Playoff Semifinal Game 2015 SEC Championship Game 2014 Sugar Bowl 2013 Sugar Bowl 2011 BCS National Championship Game 2010 Meineke Car Care Bowl 2009 Music City Bowl 2008 Gator Bowl 2007 Chick-Fil-A Bowl 2006 Music City Bowl

NAPIER FILE

2003

Full Name	William Hall Napier
Birthdate	July 21, 1979
Birthplace	Cookeville, Tennessee
Hometown	Chatsworth, Georgia
Family	Wife: Ali
	Daugther: Annie
	Sons: Sammy & Charlie
High School	Murray County High School, 1998
College	Furman, 2002

Peach Bowl

NFL PLA	YERS DR	AFTED COACHED BY	NAPIER		
Year	Rnd	Player	Pos	Team	College
2022	4	Percy Butler	Z	Washington Commanders	Louisiana
2022	4	Max Mitchell	<u>l</u>	New York Jets	Louisiana
2021	4 6 2 4 7	Eli Mitchell	<u>R</u> B	San Francisco 49ers	Louisiana
2020	2	Robert Hunt	Ţ	Miami Dolphins	Louisiana
2020	4	Kevin Dotson	G	_ Pittsburgh Steelers	Louisiana
2020		Raymond Calais	RB	Tampa Bay Buccaneers	Louisiana
2021	6	_Frank Darby	WR	Atlanta Falcons	Arizona State
2020	7	Eno Benjamin	RB	. Arizoną Cardinals	Arizona State
2019	ļ	N'Keal Harry	WR	New England Patriots	Arizona State
2018	4 6	Kalen Ballage	RB	Miami Dolphins	Arizona State
2018	6	Sam Jones	(Denver Broncos	Arizona State
2018	- 1	Calvin Ridley	WR	Atlanta Falcons	Alabama
2017	3	ArDarius Stewart	WR	New York Jets	Alabama
2015	ļ	Amari Cooper	WR	Oakland Raiders	Alabama
2014	4	Kevin Norwood	WR	Seattle Seahawks	Alabama
2015	<u> 5</u>	Garrett Grayson	QB	New Orleans Saints	Colorado State
2014	4 3 3 6 1	Brandon Thomas	G	San Francisco 49ers	Clemson
2014	6	Tajh Boyd	QB	New York Jets	Clemson
2013		DeAndre Hopkins	WR	Houston Texans	Clemson
2013	6 3 4	Andre Ellington	RΒ	Arizona Cardinals	Clemson
2012	3	Dwayne Allen	Τ <u>E</u>	Indianapolis Colts	Clemson
2011	4	Chris Hairston		_ Buffalo Bills	Clemson
2011	4	Jamie Harper	RB	Tennessee Titans	Clemson
2010	ļ	.C.J. Spi <u>l</u> ler	RB	Buffalo Bills	Clemson
2010	4 3	Jacoby Ford	WR	Oakland Raiders	Clemson
2012	3	Dwayne Allen	TE	Indianapolis Colts	Clemson



Rob Sale enters his first season with the Gators after being hired as Florida's offensive coordinator/offensive line coach prior to the 2022 season.

Sale joined the Gators after serving as the New York Giants' offensive line coach in 2021.

A 14-year collegiate coaching veteran, Sale spent three seasons at Louisiana (2018-20) as the Ragin' Cajuns offensive coordinator and offensive line coach under Napier.

Sale's unit produced three NFL Draft picks out of Louisiana, including Robert Hunt and Kevin Dotson in 2020, and Max Mitchell in 2022.

In 2020, the Ragin' Cajuns offense ranked third in the Sun Belt Conference in points per game (33.6), fifth in yards per game (421.5), third in yards per play (6.3) and fourth in rushing yards per game (213.0).

In 2019, Sale's offense set numerous school records, including total yards (6,918), touchdowns (69), rushing yards (3,604), rushing touchdowns (42) and passing touchdowns (27).

In his first season coaching the Louisiana offense, three players rushed for more than 700 yards each. Trey Ragas logged 1,149 yards and nine touchdowns, Elijah Mitchell led the Sun Belt with 16 touchdowns and ran for 985 yards of his own, while Raymond Calais tallied 754 yards and seven scores.

ROB SALE OFFENSIVE COORDINATOR / OFFENSIVE LINE

Prior to Louisiana, Sale was the offensive line coach/running game coordinator at Arizona State in 2017, when the Sun Devils averaged 31.9 points, 427.6 total yards and 179.9 rushing yards a game.

In 2016, Sale served as the offensive line coach at the University of Louisiana Monroe. That season, the Warhawks ranked third in the Sun Belt with 181.3 rushing yards per game and allowed just 19 sacks.

Prior to ULM, Sale was the offensive line coach at Georgia in 2015, when the Bulldogs averaged 375 yards a game. The offensive line – led by All-SEC first-team offensive tackle John Theus – helped the team rush for more than 190 rushing yards per game.

Sale spent three seasons at McNeese State serving as the offensive line coach for the Cowboys from 2012-13 before being elevated to co-offensive co-ordinator in 2014. In his final season, the Cowboys offense averaged 32.4 points, 396.5 total yards and 221.9 rushing yards a game.

From 2007-11, Sale gained his first college coaching experience as a strength and conditioning assistant and offensive analyst at Alabama. He began his coaching career as the offensive line coach at Catholic High of Pointe Coupee in New Roads, La. in 2006.

Sale played in 35 games with 25 starts, including 13 at right guard as a senior in 2002, at LSU. As a junior, he started at both center and guard when the Tigers won the SEC title. During his sophomore season, he started the final five games of the regular season and the Peach Bowl at left guard.

Sale is a native of Monroe, La. He and his wife Amanda have two sons, Tripp and Briggs.

ROB SALE	COACHING HISTORY
Year	Team, Position
2022- Pres.	Florida, OC / OL
2021	New York Giants, OL
2018-20	Lousiana, OC / OL
2017	Arizona State, OL / Running Game Coordinator
2016	Louisiana Monroe, OL
2015	Georgia, OL
2014	McNeese State, Co-OC
2012-13	McNeese State, OL
2007-11	Alabama, Strength & Conditioning Asst/Off. Analyst
2006	Catholic High of Pointe Coupee, OL

DRAFTEI	DRAFTED NFL PLAYERS COACHED BY SALE						
Year	Rnd	Player	Pos	Team	College		
2022	4	Max Mitchell	T	New York Jets	Louisiana		
2020	2	Robert Hunt	Ţ	Miami Dolphins	Louisiana		
2020	4	Kevin Dotson	G	Pittsburgh Steelers	Louisiana		
2019	6	Lamont Gaillard	(Arizona Cardinals	Georgia		
2018	1	Isaiah Wynn	T	New England Patriots	Georgia		
2018	6	Sam Jones	(Denver Broncos	Arizona State		
2016	5	John Theus	Ţ	San Francisco 49ers	Georgia		





Patrick Toney enters his first season with the Gators after being hired as Florida's co-defensive coordinator/safeties coach.

Patrick Toney spent four seasons at the University of Louisiana on Napier's staff, where he served as the Ragin' Cajuns defensive coordinator (2020-21) in addition to coaching safeties (2018-2020) and outside linebackers (2021).

During his two seasons as defensive coordinator at Louisiana, Toney helped the Ragin Cajun to two Sun Belt Championships.

In year one under Toney's guidance the Louisiana defense set the tone, ranking fourth in the Sun Belt and 31st nationally in scoring defense (22.0), while also ranking fourth in the league and 33rd nationally in total defense (355.4).

In 2021, Toney's defense finished first in the conference in scoring defense (18.3), and tied-for-ninth nationally, while ranking fourth in passing defense in the league (2,589).

During his time at Louisiana, Toney coached Percy Butler who was selected by the Washington Commanders in the fourth round of the 2022 NFL Draft.

Before arriving at Louisiana, Toney spent two seasons as the safeties coach at UTSA. In 2017, the Roadrunners' defense ranked seventh amongst FBS programs, allowing 287.8 yards per game. The team finished eighth in scoring defense (17.0 PPG), second in first downs defense (166) and 19th in pass efficiency defense (112.19).

In his first year in San Antonio, he helped lead the

PATRICK TONEY CO-DEFENSIVE COORDINATOR / SAFETIES

Roadrunners to six wins and the program's first-ever bowl game in the 2016 Gildan New Mexico Bowl.

Prior to UTSA, Toney spent the 2015 season as the secondary coach at Sam Houston State, helping the Bearkats to an 11-4 record and a run to the semifinals of the Football Championship Subdivision (FCS) playoffs.

Before joining Sam Houston State, Toney spent three seasons at Southeastern Louisiana. He was the safeties coach and special teams coordinator in 2014 after serving as a defensive assistant working with the secondary the previous two seasons.

During his time at Southeastern Louisiana, the Lions ranked first in the FCS in pass efficiency defense, second in interceptions, fifth in red zone defense, seventh in total defense and eighth in scoring defense.

His special teams topped the nation in kickoff return average, sixth in blocked kicks and 13th in kickoff return defense.

Toney coached two NFL Draft picks at Southeastern Louisiana, including Robert Alford (2013) and Harlan Miller (2016).

A native of Poway, Calif., Toney is a 2012 graduate of South Eastern Louisiana and is married to Courtney Toney.

PATRICK TO	NEY COACHING HISTORY
Year	Team, Position
2021	Louisiana, DC/OLB
2020	Louisiana, DC/S
2018-20	Louisiana, S
2016-17	UTSA, S
2015	Sam Houston State, Secondary
2014	Southeastern Louisiana, ST Coordinator/S
2012-13	Southeastern Louisiana, Defensive Asst./Secondary
2010-11	La Costa Canyon High School, OC
2009	Palomar (Calif,) College, WR

Fallbrook (Calif.) High School, DL

DRAFTED NFL PLAYERS COACHED BY TONEY Year Rnd Player Pos Team College S 2022 Percy Butler Washington Commanders Louisiana 2016 6 Harlan Miller CB Arizona Cardinals Southeastern Louisiana 2013 2 Robert Alford CB. Atlanta Falcons Southeastern Louisiana

2008



Sean Spencer enters his first season with the Gators after being named co-defensive coordinator and defensive line coach prior to the 2022 season.

A veteran of more than 20 years at the collegiate and professional levels, Spencer joined the Gators after spending two seasons (2020-21) as the New York Giants defensive line coach.

Spencer made an immediate impact to the Giants defense during his first season in 2020. That year, the defensive front registered 40 sacks, the most sacks since the 2014 season when they tallied 47.

Under Spencer's guidance, the line helped the defense rank 12th in the NFL, allowing 349.3 yards per game in 2020. It was their best defensive finish since 2016, when they were 10th in the league by allowing 339.7 yards per game. The Giants' rushing defense ranked 10th, allowing 111.4 yards per game, also their best figures since 2016 when they were tied for third at 88.6 rushing yards per game.

Prior to the Giants, Spencer spent six seasons (2014-19) at Penn State, where he was also associate head coach and run game coordinator his final two years (2018-19).

The Nittany Lions' line was traditionally one of the best in the nation under Spencer. In 2019, Penn State had 45 sacks, the seventh-highest total in the country and third-highest in the Big Ten. It was Penn State's fifth consecutive season with at least 40 sacks, the first such streak for the Nittany Lions since team sacks were recorded in

That season, Spencer's linemen were also significant contributors to Penn State's run defense, which finished first in the nation by allowing only

SEAN SPENCER

CO-DEFENSIVE COORDINATOR / DEFENSIVE LINE

2.6 yards per carry. The Nittany Lions also finished fifth in the country and first in the conference in vards per game with 95.0 in 2019.

In 2015 and 2018, Penn State led the nation in sacks, first with 50 and then with 47. Additionally, the Nittany Lions ranked fourth in the country with 8.2 tackles for loss a game in 2018. That year, the defense was a frequent fixture in the opposition's backfield, leading the country in sacks (3.62) for the second time in four years and ranking fourth in tackles for loss (8.2).

In 2017, the line helped the defense finish in the top 25 in FBS in scoring defense (7th; 16.5), sacks (7th; 3.23), rushing defense (14th; 118.0), total defense (17th; 329.5), takeaways (23rd; 25) and tackles for loss (25th; 7.2).

The line played a pivotal role in Penn State's Big Ten Championship run in 2016, when the defense finished seventh in FBS in tackles for loss (8.1) and 19th in sacks (2.86).

In 2015, the defensive line not only paced a unit that led the FBS in sacks (3.54 a game) but was sixth in tackles for loss (8.2) and 14th in total defense (324.5).

Spencer led a unit that in 2014 helped Penn State finish third in the FBS rushing defense (100.5) and second in total defense (278.7).

Prior to Penn State, Spence spent three seasons (2011-13) at Vanderbilt. During his tenure, the defensive lines helped the Commodores finish in the top 25 in the nation in total defense all three years. Vanderbilt recorded 28, 31 and 28 sacks under Spencer, with the defensive line posting 42.5

DRAFTED NFL PLAYERS COACHED BY SPENCER

Anthony Zettel Chris Jones

Tim Fugger

tackles for loss in 2013.

Spencer coached the Bowling Green defensive line in 2009-10 and had two stints at Massachusetts, also coaching the defensive front in 2001-03 and in 2007-08. He also has coached at Hofstra (2006), Villanova (2005), Holy Cross (2004), Trinity College (1998-2000), Shippensburg (1996- 97) and Weslevan (1995).

Spencer was a three-year starter at safety at Clarion (Pa.) University where he earned a bachelor's degree in political science in 1995.

Spencer is a native of Hartford, Conn. He and his wife Allyson have a daughter, Alysia.

SEAN SPENCER COACHING HISTORY Year Team. Position 2022- Pres. Florida, Co-DC/DL 2020-21 New York Giants, DL 2018-19 Penn State, AHC/Run Game Coor/DL 2014-17 Penn State, DL 2011-13 Vanderbilt, DL 2009-10 Bowling Green, DL 2007-08 Massachusetts, DL/STCoordinator 2006 Hofstra, DL 2005 Villanova, LB 2004 Holy Cross, DL 2001-03 Massachusetts. DL 1998-2000 Trinity College, RB/DL/Pass. Game Coordinator 1996-97 Shippensburg, RB

Detroit Lions

Houston Texas

Indianapolis Colts

Penn State

Vanderbilt

Bowling Green

Year Rnd Plaver Pos Team College DE DE 2021 Shaka Toney Washington Football Team Penn State 2020 2642736 Yetur Gross-Mátos Carolina Panthers Penn State 2020 2019 DT DE **Rob Windsor** Indianapolis Colts Penn State Philadelphia Eagles Penn State Shareef Miller DT 2016 Penn State Austin Johnson Tennessee Titans 2016 2016 ĎĖ Stephen Weatherly Minnesota Vikings Vanderbilt DĒ Cleveland Browns Carl Nassib Penn State

DT

ĎŤ

LB

6

7

2016 2013

2012





Jabbar Juluke enters his first season with the Gators after being hired as Florida's associate head coach - offense/running backs.

Juluke spent the last four years (2018-21) on Head Coach Billy Napier's staff at Louisiana, which included four straight Sun Belt West Division titles, a share of the Sun Belt title in 2020 and 2021 Sun Belt Conference Championship.

Juluke coached two running backs that were drafted in back-to-back years (2020-21). Eli Mitchel by the San Francisco 49ers and Raymond Calais by the Tampa Bay Buccaneers. Mitchel was named First Team All-Sun Belt in 2020 and led Louisiana in rushing, with 141 carries for 878 vards and eight touchdowns. His vardage total was third in the league and 23rd nationally, while his eight rushing scores were the fifth most in the Sun Belt and tied for 41st nationally. Mitchel finished his career ranked fifth in career rushing touchdowns (41) and sixth in career rushing yards (3,267) and set the program record for most rushing yards in a bowl game after tallying 127 yards and a touchdown in the 2020 SERVPRO First Responder Bowl.

The 2019 FootballScoop Running Backs Coach of the Year, Juluke led the Ragin' Cajuns to its best rushing season in program history in 2019, setting school records in total rushing yards (3,604) and rushing touchdowns (42). Louisiana finished the season ranked third nationally in yards per rush (6.28), rushing touchdowns (42) and sixth in total rushing yards.

Prior to a season at Texas Tech (2017), he was the running backs coach at LSU in 2016. Juluke tutored one of the nations top running backs

JABBAR JULUKE ASSOCIATE HEAD COACH - OFFENSE / RUNNING BACKS

in Leonard Fournette who was the No. 5 overall selection in the 2017 NFL Draft. He also worked with Derrius Guice that season, pushing the sophomore to 1,428 yards and 11 touchdowns while being named to the All-SEC First Team with Fournette.

He began his collegiate coaching career at Louisiana Tech, where he spent two seasons (2014-15) as the running backs coach. Juluke helped the Bulldogs win the Conference USA West Division title in 2014. He also heavily involved in recurring efforts and helped land three 2017 NFL Draft picks in wide receivers Carlos Henderson (Denver Broncos), Trent Tyalor (San Francisco 49ers) and safety Xavier Woods (Dallas Cowboys).

Juluke arrived at Louisiana Tech following nine years as the head coach at Edna Karr High School in New Orleans. Juluke was regarded as one of Louisiana's top high school coaches during that time as he compiled an 80-39 record that was capped by a perfect 14-0 mark and a Class 4A state title in 2012.

Juluke guided Edna Karr to seven district titles and two state runner-up finishes during his tenure. He boasted a 49-8 record over his final four seasons alone which featured three appearances in the state championship game. Most impressively, Juluke helped over 70 of his players earn college football scholarships during his head coaching career.

Prior to his stint at Edna Karr, Juluke served as the defesinve back coach and special teams coordinator at O.P. Walker High school for one season (2002). Juluke coached linebackers at St. Augustine High School in 2000 and 2001 after serving as the wide receivers coach for Brother Martin High School in 1999.

Juluke began his coaching career as the defensive coordinator for Frederick Douglas High School from 1996-98.

As a player, Juluke helped guide Southern University to an 11-1 record and a Black National Championship in 1993. In addition to his time as a standout safety for the Jaguars, Juluke also lettered one season with the men's basketball program during the 1994-95 campaign. He earned his bachelor's degree in sociology from Southern in 1999.

Juluke is a native of New Orleans. He and his wife, Denise, are parents to three children – Jahmad, Jamari and Dyrius Smith.

JABBAR JULUKE COACHING HISTORY Year Team, Position (Record as HC) 2022-Pres. Florida, Associate Head Coach/RB 2018-21 Louisiana, Assistant Head Coach/RB 2017 Texas Tech. Associate Head Coach/RB 2016 LSU, RB 2013-15 Louisana Tech, RB 2006-12 Edna Karr High School, HC (80-39) 2005 McKinley High School, Assistant 2003-04 Edna Karr High School, HC (80-39) 2002 O.P. Walker High School, DB/ST Coordinator 2000-01 St. Augustine High School, LB 1999 Brother Martin High School, WR 1996-98 Frederick Douglas High School, DC

DRAFTED NFL PLAYERS COACHED BY JULUKE

Year	Rnd	Player	Pos	Team	College	
2021	6	Elijah Mitchell	RB	San Francisco 49ers	Louisiana	
2020	7	Raymond Calais	RB	Tampa Bay Buccaneers	Louisiana	
2020	FA	Trey Ragas	RB	Läs Vegas Raiders	Louisiana	
2017	1	Leonard Fournette	RB	Jacksonville Jaguars	LSU	
2018	6	Boston Scott	RB	New Orleans Saints	Louisiana Tech	
2018	2	Derrius Guice	RB	Washington Redskins	LSU	
2016	4	Kenneth Dixon	RB	Baltimore Ravens	Louisiana Tech	
2014	FA	Cornelius Lucas*	Ţ	Detroit Lions	Kansas State	
2009	3	Michael Wallace*	WR	Pittsburgh Steelers	Ole Miss	
2009	3	Keenan Lewis*	CB	Pittsburgh Steelers	Oregon State	
* coached in high school						



Corey Raymond enters his first season with the Gators after being hired as Florida's assistant head coach - defense/cornerbacks.

Corey Raymond, who played six years in the NFL, spent 10 seasons at LSU where he coached defensive backs (2012-17) and cornerbacks (2018-21) prior to Florida.

Raymond's secondary produced seven first team All-Americans during his time at LSU, and a Jim Thorpe Award winner in Grant Delpit in 2019.

Under Raymond, 15 Tigers were picked in the NFL Draft, including four first rounders – Derek Stingley Jr. (2022), Jamal Adams and Tre'Davious White (2017), and Eric Reid (2013), along with five second round picks that include Grant Delpit (2020), Kristen Fulton (2020), Donte Jackson (2019), Greedy Williams (2018) and Jalen Collins (2015).

In 2020, LSU ranked No. 2 in the SEC in interceptions with 13 with true freshman Eli Ricks ranking No. 2 in the conference with four to his credit.

During LSU's national championship season in 2019, Stingley Jr. led the SEC in interceptions with six and earned SEC Newcomer of the Year honors to go with his first team All-America awards.

In 2019, the Tigers, for the second straight season, led the SEC in interceptions with 17 and LSU ranked No. 2 in the league in pass efficiency defense, allowing opponents to complete just 50.7 percent of its passes – the best percentage in the league.

In 2018, LSU led the SEC interceptions with 17 and ranked second in the league in pass defense efficiency in that year.

In 2017, LSU allowed only 11 passing touchdowns, which was the second-lowest total in the SEC, and the Tigers were No. 2 in the league in pass efficiency defense.

In 2016, Raymond's secondary allowed only nine passing touchdowns all season and ranked No. 3 in the Southeastern Conference in yards per game at 197.2.

LSU's 2015 secondary featured Jalen Mills, a first team All-America selection. Mills was joined in the secondary by White and Adams, who were both second team All-

COREY RAYMOND ASSISTANT HEAD COACH - DEFENSE / CORNERBACKS

SEC selections. Adams led all Tiger defensive backs with 67 tackles and four interceptions.

In 2014, LSU's secondary led the SEC in total defense (316.8 yards per game), pass defense (164.2 yards per game) and pass efficiency defense (101.6 rating). LSU allowed an SEC-best 10 passing touchdowns in that year.

LSU ranked No. 4 in the SEC in pass defense in 2013, allowing 197.5 yards per game. The Tigers limited opponents to 15 touchdown passes and ranked second in the league in yards allowed per attempt (6.4) and third in the conference in completion percentage at 56.0 percent.

In his first year back with the Tigers in 2012, Raymond coached safety Reid to first team All-America honors, and who was later chosen No. 18 overall in the NFL Draft by the San Francisco 49ers. Meanwhile, cornerback Tharold Simon was picked in the fifth round by the Seattle Seahawks.

As a unit in 2012, LSU's secondary combined for 15 interceptions and helped the Tigers rank No. 11 nationally in pass efficiency defense.

Raymond spent 2011 season as the secondary coach at Nebraska. In his one season with the Cornhuskers, Raymond coached a Nebraska secondary that featured the 2011 Big Ten Defensive Back of the Year in Alfonzo Dennard. Raymond's secondary helped Nebraska rank No. 18 in the nation in pass defense in 2011.

Prior to Nebraska, Raymond served as the cornerbacks coach for two seasons at Utah State. Raymond coached Curtis Marsh, who earned All-WAC honors and later went on to become a third-round pick in the NFL Draft.

Raymond served on the LSU staff for three years from 2006-08 before taking the job at Utah State.

During his three years on the LSU staff from 2006-08, Raymond was part of two BCS bowl victories, including a 38-24 win over Ohio State in the BCS National Championship. LSU's defense ranked No. 3 nationally in both 2006 and 2007 as the Tigers combined to post a 23-4 record during that span.

Prior to joining the LSU staff in 2006, Raymond coached at the high school level for three years in his hometown of New Iberia. Raymond was the defensive coordinator at New Iberia High School in 2003 and then held the same position at Westgate High School in 2004-05.

Raymond was a three-year starter in the secondary for the Tigers from 1989-91. He capped his LSU career with 185 tackles and eight interceptions. Following his career with the Tigers, Raymond spent six seasons in the NFL – three with the New York Giants and three with the Detroit Lions. In 90 games in the NFL, Raymond started 60 times and intercepted 11 passes to go with 258 tackles.

Raymond, who earned his undergraduate degree from LSU in 1993, is a native of New Iberia, La. He has four children – Cody, Ariel, Christopher and Madison.

COREY RAYMOND COACHING HISTORY Year Team, Position 2022-Pres. Florida, Assistant Head Coach/CB 2020-21 LSU, CB/Rec. Coord. 2018-19 LSU. CB 2012-17 LSU. DB 2011 Nebraska, Secondary 2009-10 Utah State, CB 2007-08 LSU. Assistant Strength Coach 2006 LSU. Intern 2004-05 Westage (La.) High School, DC 2003 New Iberia (La.) High School. DC

DRAFTED NFL PLAYERS COACHED BY RAYMOND Year Rnd Player Pos Team College 2022 N.Y. Giants Cordale Flott 2022 Derek Stingley Jr. Houston <u> 2021</u> 6 2 2 2 1 Jacoby Stevens Philadelphia 2020 Grant Delpit Cleveland Kristian Fulton 2020 Tennessee 2019 **Greedy Williams** Cleveland 2018 ĪŠŬ Donte Jackson Carolina 2017 Jamal Adams N.Y. Jets 2017 147224513773 Tre'Davious White Buffalo Rashard Robinson Jalen Mills 2016 San Francisco 2016 Philadelphia 201š Jalen Collins Atlanta 2014 Stanley Jean-Baptiste New Orleans Nebraska Nevin Lawson **Utah State** 2014 Detroit 2013 Tharold Simon Seattle LSU 2013 San Francisco Eric Reid LSU 2013 2013 Tyrann Mathieu Arizona LSU Dámion Stafford Tennessee Nebraska Nebraska 2012 Alfonso Dennard New England 2011 Curtis Marsh Philadelphia Utah State





Jay Bateman enters his first season with the Gators after being hired at as an assistant, coaching the inside linebackers.

A 24-year coaching veteran, Bateman arrived in Gainesville after spending three seasons as North Carolina's co-defensive coordinator and safeties coach (2019-21).

Upon his arrival in Carolina in 2019, Bateman helped engineer major improvements in the Tar Heel defense, which was one of the nation's top five most improved units in total defense, scoring defense and rushing defense that year.

Bateman's aggressive style was evident in the 36 sacks the team produced in 2020, the most for a Carolina defense since 2000 and tied for fifth nationally. The scoring defense, total defense and rushing defense all ranked in the Top 35 nationally of teams that played at least 10 games that season. The unit produced a first-team All-America in linebacker Chazz Surratt.

During his time with the Tar Heels, Bateman helped develop two NFL Draft picks, including Surrat who was picked in the third round by the Minnesota Vikings in 2021, along with Jason Strowbridge who was selected in the fifth round by the Miami Dolphins in 2020.

Prior to UNC, Bateman spent five seasons (2014-18) as Army's defensive coordinator.

JAY BATEMAN INSIDE LINEBACKERS

Army won 29 games during Bateman's tenure, including three bowl games during his last three seasons, which included two Top-10 finishes in total defense. Bateman was one of five finalists for the 2018 Broyles Award and a semifinalist in 2016.

In 2018, Bateman led Army's defense to finish eighth nationally in total defense (295.5 ypg) and 10th in scoring defense (17.7 ppg).

The Black Knights finished third in the nation in red zone defense and 14th in passing defense in 2017.

In 2016, Bateman guided a defense that ranked fourth nationally in total defense (291.5 ypg), sixth in passing defense (170.2 ypg) and 18th in rushing defense (121.2 ypg). The Army defensive unit also ranked 16th in scoring defense, allowing 19 points per game, while increasing its interception total from six in 2015 to 17 in 2016.

Prior to Army, Bateman spent three seasons as the defensive coordinator at Ball State (2011-13). His 2013 defensive unit ranked ninth nationally in turnovers gained with 31 and 12th in turnover margin at +0.9.

Bateman's defensive unit at Ball State produced an NFL Draft selection in Jonathan Newsome, who was selected in the fifth round by the Indianapolis Colts in 2015.

Bateman spent five seasons as the defensive

coordinator and linebackers coach at Elon (2006-10) prior to Ball State. At Elon, Bateman coached Chad Nkang who was drafted by the Jacksonville Jaguars in 2007

He also made stops at Lehigh (2005) and Richmond (2004). Bateman gained head-coaching experience at Siena College. He led the program from 2000-03 after spending one season as an assistant coach on staff.

Bateman began his coaching career in 1997, spending two years on staff at Hampden-Sydney. Bateman is a 1995 graduate of Randolph-Macon.

Bateman is a native of Richmond, Va. He and his wife Heather have two children, Bea and CJ.

JAY BATEMAN COA	CHING HISTORY
Year	Team, Position (Record as HC)
2022-Pres.	Florida, ILB
2019-21	North Carolina, Co-DC/S
2014-18	Army, DC
2011-13	Ball State, DC
2006-10	Elon, DC/LB
2005	Lehigh, DL
2004	Richmond, Secondary
2000-03	Siena College, HC (5-35)
1999	Siena College, DC
1997-98	Hampden-Sydney, GA
1995-97	Benedictine HS, Assistant

DRAFTE	DRAFTED NFL PLAYERS COACHED BY BATEMAN						
Year	Rnd	Player	Pos	Team	College		
2021	3	Chazz Surratt	LB	Minnesota Vikings	North Carolina		
2020	5	Jason Strowbridge	DE	Miami Dolphins	North Carolina		
2014	5	Jonathan Newsome	LB	Indianapolis Colts	Ball State		
2007	7	Chad Nkang	LB	Jacksonville Jaguars	Elon		



Keary Colbert enters his first season with the Gators after being hired as Florida's assistant coach / wide receivers prior to the 2022 season.

Colbert arrived in The Swamp after spending the previous six seasons at his alma mater, USC, in roles of offensive analyst (2016-17), tight ends (2018) and wide receivers coach (2019-21).

He coached five NFL draft picks on the offensive side of the ball, including Drake London, Jordan Cameron, Michael Pittman Jr, Amon Ra St. Brown and Robert Davis.

He developed Pittman Jr. into finishing top-20 nationally in receptions, receiving yards and receiving touchdowns while being a finalist for the Biletnikoff and Witten awards in 2019.

During the 2021 NFL season, St. Brown locked up the all-time Detroit Lion's record for rookie receiving yards with 912 yards, while also notching a team-leading 5 touchdowns.

Meanwhile, Pittman led the Colts in receiving yards and receiving touchdowns and receiving touchdowns during the 2021 regular season. He was also named a NFL Pro Bowl Alternate.

Colbert worked with Florida Head Coach Billy Napier from 2014-15 as an offensive analyst at Alabama when the Tide won the National Championship in 2015 and went a combined 26-3.

Prior to his stint with Alabama, he was the wide receivers coach at Georgia State in 2013 and worked with Albert Wilson to a 1,000 yard pass

KEARY COLBERTWIDE RECEIVERS

catcher that year. Colbert arrived at GSU after serving as volunteer coach (2012) at Pace Academy in Atlanta.

A four-year starter at wide receiver at USC, he broke the program all-time receptions record (207) while gaining 2,964 receiving yards and 19 touchdown passes in his career.

Colbert was a team captain his senior year when the Trojans captured the 2003 National Championship and was a two-time All Pac-10 second-team selection (2002-03).

Colbert was drafted in the second round of the 2004 NFL draft by the Carolina Panthers and spent four seasons (2004-07) in Carolina where he set rookie season records for receptions (47), receiving yards (754) and receiving touchdowns (5). He also spent time with the Denver Broncos (2008), Seattle Seahawks (2008), Detroit Lions (2008-09) and Kansas City Chiefs (2011).

He started his coaching career with the USC staff in 2010 as a graduate assistant working with the tight ends.

An Oxnard, Calif., native, Colbert received his bachelor's degree in sociology from USC in 2006.

He and his wife, Safiya, have two sons; Kaden and Khari.

KEARY COLBE	RT COACHING HISTORY
Year	Team, Position
2022-Pres.	Florida, WR
2019-21	USC, WR
2018	USC, TE/Inside Receivers
2016-17	USC, Offensive Quality Control
2014-15	Alabama, Offensive Analyst
2013	Georgia State, WR
2012	Pace Academy, Volunteer Coach
2010-11	USC, Graduate Assistant

BUILDING A DIVERSE STAFF

Florida's six full-time minority assistant coaches is tied for the fifth-most in the FBS.

T1. Hawai'i - 8

T1. Miami (FL) - 8

T3. Northern Illinois - 7

T3. Virginia - 7

T5. Florida - 6

T5. 12 others tied - 6

DRAFTEI	DRAFTED NFL PLAYERS COACHED BY COLBERT						
Year	Rnd	Player	Pos	Team	College		
2022	1	Drake London	WR	Atlanta Falcons	USC		
2021	4	Amon-Ra St. Brown	WR	Detroit Lions	USC		
2020	2	Michael Pittman Jr.	WR	Indianapolis Colts	USC		
2017	6	Robert Davis	WR	Washington Commanders	Georgia State		
2011	4	Jordan Cameron	TE	Cleveland Browns	USC		





William Peagler enters his first season with the Gators after being hired as Florida's tight ends coach prior to the 2022 season.

Peagler arrives in Gainesville after spending two seasons as Michigan State's running backs coach, helping the Spartans finish the 2021 regular season with a 10-2 record and reach their third New Year's Six Bowl. Peagler and MSU defeated Pittsburgh in the Chick-fil-A Peach Bowl on Dec. 30 with a score of 31-21.

Peagler was awarded the 2021 FootballScoop Running Backs Coach of the Year, after coaching running back Kenneth Walker III to the Doak Walker award. Walker III is the first Spartan to win the award after rushing for 1,636 yards and 18 touchdowns on 263 carries.

During his time at Michigan State, Peagler coached Kenneth Walker III who was selected by the Seattle Seahawks in the second round of the 2022 NFL Draft.

Prior to Michigan State, Peagler was the director of quality control for the offense in 2019 at Colorado.

Peagler spent the 2018 season as Louisiana's director of player personnel and quality control coordinator, helping the Ragin' Cajuns recruit the No. 1 class in the Sun Belt Conference that year.

WILLIAM PEAGLER TIGHT ENDS

Prior to Louisiana, he served as a graduate assistant at Georgia during the Bulldogs' run to the College Football Playoff National Championship in 2017. Peagler worked with NFL first-rounder Isaiah Wynn, who earned first-team All-SEC honors as an offensive tackle that year.

In Athens, Peagler was also part of the staff that signed the nation's consensus top recruiting class for 2018.

Peagler spent the 2016 season at Minnesota, where he served as an assistant in quality control for the offense. Prior to that, he was the offensive coordinator and offensive line coach at Olive Branch High School in Mississippi in 2015, and the run game coordinator and recruiting coordinator at Coffeyville Community College in 2014.

Peagler spent the 2011-13 seasons at Louisiana. He initially joined the Ragin' Cajuns staff as an offensive quality control assistant and then was an offensive graduate assistant coach in his final two years there. UL won the New Orleans Bowl all three seasons he was on the staff.

A 2010 Clemson graduate, Peagler began his coaching career as student assistant for the Tigers from 2006-09 and later as the tight ends coach at Valdosta State for the 2010 season.

Peagler is a native of Santee, S.C.

WILLIAM PEAGLER COACHING HISTORY Year Team. Position

icui	icum, i osition
2022-Pres.	Florida, TE
2020-21	Michigan State, RB
2019	Colorado, Director of Quality Control - Offense
2018	Louisiana, Director of Player Personnel/QC
2017	Georgia, Graduate Assistant – Offensive Line
2016	Minnesota, QC - Offense
2015	Olive Branch High School, OC/ OL
2014	Coffeyville Community College, Run Game Coordinator/Recruiting Coordinator
2012-13	Louisiana, Graduate Assistant - Offense
2011	Louisiana, QC- Offense
2010	Valdosta State, TE
2006-09	Clemson, Student Assistant

DRAFTED NFL PLAYERS COACHED BY PEAGLER

Year	Rnd	Player	Pos	Team	College
2022	2	Kenneth Walker III	RB	Seattle Seahawks	Michigan State



Mike Peterson enters his first season with the Gators after being hired as Florida's outside linebackers coach/alumni liaison prior to the 2022 season.

Peterson spent the six previous seasons (2016-21) at South Carolina as an outside linebackers / defensive ends coach.

During his time with the Gamecocks, Peterson developed two NFL Draft picks in Kingsley Enagbare (fifth round, 2022) and D.J. Wonnum (fourth round, 2020).

In 2020, he coached Enagbare to a first-team All-SEC selection and the conference leader in sacks and forced fumbles.

While under Peterson's tutelage, Wonnum wrapped up his Gamecock career ranked ninth with 29.5 tackles for loss. He was a second-team All-SEC selection in 2019.

Peterson is credited with the development of Bryson Allen-Williams, who logged 10 tackles for loss in 2018 despite playing in just nine games, and finished his career 10th on the school's all-time list with 27.5 tackles for loss.

In 2017, Peterson was instrumental in the development of Wonnum, who ranked tied for seventh in the SEC in tackles for loss with 13.0, while leading the team with 6.0 sacks.

MIKE PETERSON OUTSIDE LINEBACKERS / ALUMNI LIAISON

With Peterson's mentoring, Darius English turned in his finest season in South Carolina in 2016, garnering 9.0 sacks to move him into both the single-season and career (15.0) sacks top-10 lists in school history while earning second-team All-SFC accolades.

A member of the Florida 1996 National Championship team, he played linebacker for Steve Spurrier from 1995-98. His senior year, he served as a team captain and earned First-Team All-SEC and All-America honors. Peterson was inducted into the University of Florida Athletic Hall of Fame in 2011.

He was selected in the second-round (36th pick overall) in the 1999 NFL Draft by the Indianapolis Colts. Peterson earned second-team All-Pro honors in 2005 and finished his career with 883 tackles, 21.5 sacks and 19 interceptions in 196 career games. A graduate of Santa Fe High School, he played 14 years in the NFL with the Colts (1999-02), Jacksonville Jaguars (2003-08) and Atlanta Falcons (2009-12).

After retiring from the NFL, he returned to Florida in 2013 where he finished his degree while working as undergraduate assistant coach on the strength and conditioning staff. Upon graduation, he was named to a full-time position as a strength and condition coordinator.

Peterson and his wife established the Mike Peterson Foundation in 2004. The foundation was

constituted in an attempt to support and benefit under-served youth and socio-economically challenged families in Peterson's hometown of Alachua and his NFL cities of Jacksonville and Atlanta.

Since its inception, the Mike Peterson Foundation has already served over 50,000 youth and families through several community events and programs, most notably the Top Dog Readers Club literacy program at the Grove Park Elementary School in Atlanta.

A Gainesville native, Peterson attended Santa Fe High School in Alachua.

Peterson and his wife, Chantal, have two sons; Mike Jr. and Gavin.

Peterson is the older brother of former Chicago Bears running back Adrian Peterson.

MIKE PETERSON COACHING HISTORYYearTeam, Position2022-Pres.Florida, OLB/Alumni Liaison2016-21South Carolina, OLB/DE2014-15Florida, Strength and Conditioning Coord.2013Florida, Undergraduate Assistant

DRAFTED NFL PLAYERS COACHED BY PETERSON										
Year	Rnd	Player	Pos	Team	College					
2022	5	Kingsley Enagbare	DE	Green Bay Packers	South Carolina					
2020	4	D.J. Wonnum	LB	Minnesota Vikings	South Carolina					





Darnell Stapleton enters his first season with the Gators after being hired as Florida's assistant coach/offensive line.

Stapleton joined the Gators staff after spending the 2021 the season with Napier at Louisiana, where he helped the Ragin' Cajuns to a Sun Belt Conference championship.

Stapleton's unit blocked for 2021 Sun Belt Conference Championship Game MVP Levi Lewis, who compiled 2,646 yards of passing, the second-best in the league, threw the third-most touchdowns in the conference (19) and ranked fifth with 203.5 passing yards per game through 13 games.

On the ground, Louisiana's offensive line helped the Ragin' Cajuns to 31 rushing touchdowns and 2,496 rushing yards, ranking 14th and 24th respectively in the nation, while placing second and third in the conference in 13 games.

Prior to Louisiana, Stapleton spent four seasons at Sam Houston State, where he was the offensive line coach and the run game coordinator from 2017-20. In 2019, the Bearkat offensive line produced a pair of All-Southland Conference selections in first teamer Colby Thomas and third teamer Tyler Edwards, who help running back Donovan Williams finish second in the Southland in rushing with 925 yards and 14 touchdowns.

From 2014-17, he served at the offensive line coach at Bucknell University.

DARNELL STAPLETON OFFENSIVE LINE

In 2016, Stapleton coached Julién Davenport, who captured First Team All-America honors from the Associated Press, American Football Coaches Association, Walter Camp Foundation and STATS. Also a four-time All-Patriot League selection, Davenport became Bucknell's first NFL Draft pick since 1969 when he was taken in the fourth round by the Houston Texans.

The offensive line coach at Pace University for six months prior to joining the Bucknell staff, Stapleton completed two years as a graduate assistant at Rutgers, working closely with an offensive line that ranked in the top 10 nationally in fewest sacks allowed in 2012. The Scarlet Knights went to two bowl games during Stapleton's tenure, which also included a Big East title.

Stapleton joined the Rutgers program in 2005 after two playing years at Hudson Valley Community College. He started all 25 games at center during his two years at Rutgers, earning recognition as a finalist for the Rimington Trophy as a senior. Stapleton anchored an offensive line that blocked for future NFL Pro Bowl running back Ray Rice.

Stapleton graduated from Rutgers in 2007 with a degree in business and labor relations.

Stapleton was a member of the Pittsburgh Steelers from 2007 to 2010 and was on the squad that won Super Bowl XLIII at the conclusion of the 2008 campaign. He started 18 games on the offensive line during his time in Pittsburgh, includ-

ing the Super Bowl. Overall, he played in 26 career games with the Steelers.

Stapleton's coaching career started in 2011 with the New York Sharks, a women's professional football team. He followed that stint with one season coaching both the offensive and defensive lines at Montclair Kimberly Academy. The squad posted a 9-2 mark, surpassing the program record for wins by three.

Stapleton has coached two NFL Draft selections in Max Mitchell (2022, Louisiana) and Julien Davenport (2017, Bucknell).

Stapleton is a native of Union Township, NJ.

DARNELL STAPLETON COACHING HISTORY

YearTeam, Position (Record as HC)2022-Pres.Florida, OL2021Louisiana, OL2017-20Sam Houston State, Running Game Coordinator/OL2014-17Bucknell, OL2014Pace, OL2013-14Rutgers, Graduate Assistant

Montclair Kimberly Academy, OL/DL

New York Sharks, HC (5-3)

DRAFTED NFL PLAYERS COACHED BY STAPLETON Year Rnd Player Pos Team College 2022 4 New York Jets Max Mitchell Τ Louisiana 2017 4 Τ Julien Davenport **Houston Texans** Bucknell

2012

2011



Mark Hocke enters his first season with the Gators after being hired as Florida's Associate Head Coach/Director of Football Strength and Conditioning ahead of the 2022 season.

Hocke (Pronounced: "Hockey") spent all four seasons (2018-21) at Louisiana with Napier, which included four straight Sun Belt West Division titles, a share of the Sun Belt title in 2020 and 2021 Sun Belt Conference Champions.

Prior to Louisiana, Hocke spent the 2017 season at Texas A&M where he served as the Football Strength and Conditioning.

Prior to Texas A&M, Hocke spent one season as the co-associate head football strength and conditioning coach at Florida State where he served under head football coach Jimbo Fisher and strength coach Vic Viloria. The Seminoles won the final five games of the 2016 season on their way to a 10-3 record that included a 33-32 win over Michigan in the Orange Bowl.

He also served as the head strength and conditioning coach at the University of Georgia in 2015, where he directed a 15-person staff that trained a pair of All-SEC honorees in offensive lineman as the Bulldogs finished the year with a 10-3 record, which included a win over Penn State in the Gator Bowl.

Hocke began his collegiate coaching career at the University of Alabama in 2009 spending six seasons on head coach Nick Saban's staff and was with Napier in Tuscaloosa during the 2011 and 2014-15 seasons.

He helped coach three teams that won BCS National Championships (2009, 2012, 2013) and trained over 35 players that signed NFL contracts, including 10 first-round NFL Draft picks.

MARK HOCKE

ASSOCIATE HEAD COACH / DIRECTOR OF FOOTBALL STRENGTH AND CONDITIONING

The New Orleans native also headed the offseason Player Leadership Council.

Overall, Hocke has worked with more the 60 players who have been selected in the NFL Draft including top-five picks Julio Jones (2011 NFL Draft), Trent Richardson (2012 NFL Draft) and Amari Cooper (2015 NFL Draft).

Hocke's first coaching job was at Jesuit High School in New Orleans, La., where he served as a position coach (wide receivers, running backs and defensive backs) and oversaw the team's strength and conditioning from 2003-2008. His certifications include CSCCC Certified, FMS Screen Certified as well as USA Weightlifting

Level 1 Sports Performance Coach Certified.

Hocke is a native of New Orleans. He and his wife Katherine have two children, Palmer and Hartman.

MARK HOCKE COACHING HISTORY						
Year	Team, Position					
2022-pres.	Florida, AHC/Dir. S&C					
2018-21	Louisiana, Dir. S&C					
2017	Texas A&M, Head S&C					
2016	FSU, Strength and Conditioning Coach					
2015	Georgia, Head S&C					
2009-14	Alabama, Asst. S&C					
2003-08	Jesuit High School, WR/DB/S&C					

DRAFTED NFL PLAYERS COACHED BY HOCKE (as head strength and conditioning coach)

Year	Rnd	Player	Pos	Team	College
2022	4	Percy Butler	S	Washington Commanders	Louisiana
2022	4	Max Mitchell	Ţ	New York Jets	Louisiana
2021	6	Elijah Mitchell	RB	San Francisco 49ers	Louisiana
2020	2	Robert Hunt	Ţ	Miami Dolphins	Louisiana
2020	2 4	Kevin Dotson	G	Pittsburgh Steelers	Louisiana
2020	7	Raymond Calais	RB	Tampa Bay Buccaneers	Louisiana
2022		Michael Clemons	DL	New York Jets	Texas A&M
2021	3	Kellen Mond	QB	Minnesota Vikings	Texas A&M
2021	4 3 4 4 3 6 2 5 6	Dan Moore Jr.	Ī	Pittsburgh Steelers	Texas A&M
2021	4	Buddy Johnson	LB	Pittsburgh Steelers	Texas A&M
2020	3	Justin Madubuike	DT	Baltimore Ravens	Texas A&M
2020	6	Braden Mann	P	New York Jets	Texas A&M
2019	2	Erik McCoy	(New Orleans Saints	Texas A&M
2019	5	Kingsley Keke	DE	Green Bay Packers	Texas A&M
2019	5	Daylon Mack	DT	Baltimore Ravens	Texas A&M
2019	6	Trayveon Williams	ŔB	Cincinnati Bengals	Texas A&M
2019	6	Donovan Wilson	S	Dallas Cowboys	Texas A&M
2019	7	Cullen Gillaspia	RB	Houston Texans	Texas A&M
2018	2	Christian Kirk	WR	Arizona Cardinals	Texas A&M
2018	2 4	Armani Watts	S	Kansas City Chiefs	Texas A&M
2018	6	Damion Ratley	WR	Cleveland Browns	Texas A&M
2020	7	Tae Crowder	LB	New York Giants	Georgia
2019	1	DeAndre Baker	CB	New York Giants	Georgia
2019	5	D'Andre Walker	ĹB	Tennessee Titans	Georgia
2019	6	Lamont Gaillard	(Arizona Cardinals	Georgia
2019	7	Terry Godwin	WR	Carolina Panthers	Georgia
2018	1	Isaiah Wynn	Ī	New England Patriots	Georgia
2018	1	Sony Michel	RB	New England Patriots	Georgia
2018	2	Nick Chubb	RB	Cleveland Browns	Georgia
2018	2 3 5 1	Lorenzo Carter	LB	New York Giants	Georgia
2017	5	Isaiah McKenzie	WR	Denver Broncos	Georgia
2016	1	Leonard Floyd	LB	Chicago Bears	Georgia
2016	3	Jordan Jenkins	LB	New York Jets	Georgia
2016	3 4 5 7	Malcolm Mitchell	WR	New England Patriots	Georgia
2016	5	John Theus	Ţ	San Francisco 49ers	Georgia
2016	7	Keith Marshall	RB	Washington Redskins	Georgia



GAME 1 SUMMARY

Florida 29, No. 7 Utah 26

Sept. 3| Ben Hill Griffin Stadium | Gainesville, Fla. Attendance: 90,799

Score By Quarters	1	2	3	4	Final
Florida (1-0)	7	7	0	15	29
Utah (0-1)	7	6	6	7	26

Chris Harry's Quick Slant

WHAT HAPPENED: Senior linebacker Amari Burney's diving interception of red-hot Cameron Rising's pass into the end zone with just 17 seconds remaining preserved a pulsating victory for the host Gators over the seventh-ranked Utes in what was a classic of a 2022 season opener Saturday night at Spurrier/Florida Field. The game marked the debut of Coach Billy Napier, who became the first coach in UF history to knock off a ranked opponent in his first game with the Gators. It wasn't easy, but against the defending Pac-12 champion Utes it wasn't supposed to be, either. Florida had to come from behind four times and had the will, firepower and weapon to do it behind sophomore quarterback Anthony Richardson. The 6-foot-4, 235-pound Richardson lived up to his preseason Heisman Trophy hype by passing for 168 yards and rushing for 106 and a career-best three touchdowns, including the go-ahead score with 1:25 to go that capped a clutch and poised drive of 14 plays and 75 yards over 4:57. He gave the Gators their three-point margin, but still left plenty of time for Rising, a junior and veteran, to give his team a chance. And he did. Rising (216 yards and 1 TD passing, 115 yards and 1 TD rushing) moved the Utes from their 25, with the big play his 29-yard run to the UF 19 on third-and-7. Three plays later, Rising faced a second-and-goal from the 6 and looked to force a low throw into traffic. Burney was part of that traffic and took a nose dive to cradle the ball, secure the victory and send the "Swamp" into hysterics. Richardson scored on runs of 2, 45 and the game-winning 2 yards. The Gators also got 76 yards and a touchdown from tailback Montrell Johnson, the sophomore who came to UF with Napier from the University of Louisiana. Johnson more than made up for an opening-drive fumble (his team's only turnover of the night) that set up a Utah touchdown and early 7-0 lead. From there, the game became a back-and-forth affair with seven lead changes. Both teams finished with well over 400 yards of total offense, with Utah getting 115 yards and a score from tailback Tavion Thomas and nine catches for 105 yards and a score from tight end Brant Kuithe. Of Florida's 451 total yards, 283 came on the ground, while the Gators converted seven of 13 third downs and scored touchdowns on all three red zone possessions.

WHAT IT MEANS: Napier went 40-12 and won the 2021 Sun Belt Conference championship at Louisiana. He inherited a team that went 6-7 last season, but now has expectations after beating a ranked opponent in an opener for only the third time program history and for the first time since 1982. Meanwhile, the Gators extended their FBS-record streak of season-opening home wins to 33, but it's who they beat that made the feat all the more impressive and almost certainly will vault UF into next week's Associated Press Top 25 just in time for another big-time challenge that will have bigger-picture ramifications in the Southeastern Conference.

IN THE SPOTLIGHT: The 2022 Gators were always going to be about Richardson and nothing occurred Saturday night to think otherwise. He had some fabulous moments (without a turnover, no less) and will have plenty more, as the UF coaching staff continues to open things up for him and let him play.

STAGGERING STATISTIC: The highest-ranked team Florida had ever defeated in an opener was No. 7 in Houston back in 1969 (the first year of Reaves-to-Alvarez). Openers over the last 30-plus years had been against overmatched directional schools. As for a showdown like this one, basically 53 years in the making, ask the largest opening-day crowd (90,799) in Florida history of it was worth the wait.

UP NEXT: The Gators (1-0) will ride this high into next week's start to the SEC schedule when Eastern Division foe and 20th-ranked Kentucky (1-0), which handled Miami-Ohio 37-13 in its opener, rolls into town. The Wildcats, under Coach Mark Stoops, return a boatload of players from the program's second 10-win team over the last four seasons, which happen to be UK's only double-digit victory campaigns of the last 44 years. Kentucky has beaten UF two of the last four meetings, including last year's 20-13 win at Lexington, after losing 31 straight in the series from 1987-2017. The 1-2 start to the Florida season very likely is the most difficult first two games for any team in FBS classification.

Scor	ing Sum	mary	UF-Uta				
1st	11:23	Utah	Kuithe,Brant 7 yd pass from Rising,Cameron (Noyes,Jordan kick) 5 plays, 25 yards, 1:24 TOP	0-7			
	0:39	UF	Richardson,Anthony 2 yd run (Mihalek,Adam kick) 14 plays, 63 yards, 7:13 TOP	7-7			
2nd	10:26	Utah	Noyes, Jordan 43 yd field goal 11 plays, 11 Plays, 50 yards, TOP 05:13	7-10			
	03:18	Utah	Noyes, Jordan 31 yd field goal 8 plays, 25 yards, TOP 04:40	7-13			

	01:42	UF	Richardson,Anthony 45 yd run (Mihalek,Adam kick) 4 plays, 79 yards, TOP 01:30	14-13
3rd	00:12	Utah	Bernard, Micah 7 yd run ()	14-19
			9 plays, 89 yards, TOP 04:59	
4th	12:48	UF	Johnson Jr., Montrell 14 yd run (Fraziars, Ja'Quavion pass)	22-19
			8 plays, 75 yards, TOP 02:24	
	06:26	Utah	Thomas,Tavion 4 yd run (Noyes,Jordan kick)	22-26
			11 plays, 73 yards, TOP 06:14	
	01:25	UF	Richardson, Anthony 2 yd run (Mihalek, Adam kick)	29-26
			14 plays, 75 yards, TOP 04:57	

Individual Statistics

Passing (C-A-I, Yd, TD) UF - Anthony Richardson (17-24-0, 168, 0)

Utah - Cameron Rising (22-32-1, 216, 1)

Rushing (Att-Yd, TD) UF - Anthony Richardson (11-106, 3), Montrell Johnson Jr. (12-76, 1),

Trevor Etienne (5-64, 0), Nay'Quan Wright (10-41, 0) **Utah** - Tavion Thomas (23-117, 1), Cameron Rising (7-91, 0)

Chris Curry (5-13, 0), Micah Bernard (3-7, 1) Devaughn Vele (1-5, 0)

Receiving (Rec-Yd, TD) UF - Ricky Pearsall (4-67, 0), Xzavier Henderson (6-41, 0)

Justin Shorter (2-25, 0), Montrell Johnson Jr. (1-14, 0)

Utah- Brant Kuithe (9-105, 1), Devaughn Vele (3-36, 0), Micah Bernard (5-31, 0)

Leading Tacklers UF - Trey Dean III (12 Total, 1 TFL), Brenton Cox Jr. (10 Total, 0.5 TFL, 1 QH)

Utah - Cole Bishop (12 Total, 0.5 TFL), Mohamoud Diabate (9 Total)

Sacks (Yds) UF - N/A

Fumbles (FF-FR (Yds)) UF -N/A

Utah - R.J. Hubert (1-1 (47)), Elliss Jonah (1-0)

Interceptions (Yds) UF - (1-0)

Utah - N/A

Utah - N/A

Team Statistics	UF	Utah	
FIRST DOWNS	23	25	
NET YARDS RUSHING	283	230	
Rushing Attempts	39	39	
NET YARDS PASSING	168	216	
Completions-Attempts-Int	17-24-0	22-32-1	
TOTAL OFFENSE YARDS	451	446	
Total Offense Plays	63	71	
Fumbles: Number-Lost	2-1	0-0	
Penalties: Number-Yards	7-38	3-15	
PUNTS-YARDS	3-120	2-93	
KICKOFFS-YARDS	5-305	6-370	
Punt Returns: Number-Yards-TD	0-0-0	1-10-0	
Kickoff Returns: Number-Yards-TD	5-81-0	2-35-0	
TIME OF POSSESSION	27:43	32:17	
3rd Down Conversions	7 of 12	8 of 13	
4th Down Conversions	2 of 2	0 of 1	
Red-Zone: Scores-Chances	3-3	4-6	
Sacks By: Number-Yards	0-0	0-0	
PAT Kicks: Total-Made	3-3	2-2	
Field Goals: Total-Made	0-0	2-2	
Points Off Turnovers	0	7	

GAME 2 SUMMARY

No. 20 Kentucky 26, No. 12 Florida 16

Sept. 10| Ben Hill Griffin Stadium | Gainesville, Fla. Attendance: 89.993

 Score By Quarters
 1
 2
 3
 4
 Final

 Kentucky (2-0)
 0
 13
 10
 3
 26

 Florida (1-1)
 3
 13
 0
 0
 16

Chris Harry's Quick Slant

WHAT HAPPENED: Cornerback Keidron Smith returned an Anthony Richardson third-quarter interception 65 yards for the go-ahead score and Matt Ruffolo kicked a 26-yard game-sealing field goal with 1:25 to play, as the 20th-ranked Wildcats manhandled the 12th-ranked Gators on both sides of the ball in the second half on the way to their victory Saturday night in the Southeastern Conference opener for both teams at Spurrier/Florida Field. UK quarterback Will Levis passed for 202 yards and accounted for a touchdown each rushing and passing. Tailback Kavosiey Smoke had 14 carries for 80 yards and wide receiver Dane Key caught three passes for 83 yards and a score, including a 55-yarder in the first half. Richardson, the hero in last week's upset of seventh-ranked Utah, struggled all night against the UK defense, finishing with just 14 completions on 35 attempts for 143 yards, no touchdowns and two interceptions. The Wildcats also bottled up Richardson's threat to run, limiting him to just four yards on six carries. They dared "AR" to beat them and he had no answers, as the Gators finished with only 279 yards of total offense, just 91 after halftime, and went 4-for-16 on third. The Gators had a 16-7 first-half lead, thanks to a couple of Adam Mihalek field goals, a Trevor Etienne touchdown run and two-point conversion catch, plus a safety on a bad snap on a UK punt attempt. The Wildcats, though, cut the margin to 16-13 at the half after turning a Richardson interception into a 2-yard TD run by Levis. UK tied the game on a short field goal from Ruffolo in the third guarter, then took the lead on Smith's interception with 3:25 to play in the period. After the pick-6, the Gators had three possessions to make up for the miscue and tie the game, but those three possessions ended with a punt and back-to-back surrenders on downs.

WHAT IT MEANS: It's tough to start the conference season with a defeat, and it's even worse against a division opponent. After that record run of 31 straight losses in the series, the Wildcats have defeated the Gators three of the last five. Didn't take long for the euphoria of that season-opening upset of the Utes last week to give way to reality, what with Kentucky a near-unanimous preseason pick to finish second in the SEC East. The Gators (and their QB) have lots of work to do.

IN THE SPOTLIGHT: Levis ran away with his QB duel against Richardson, but it was the Kentucky defense, which repeatedly thwarted and confused Richardson, that decided the game.

STAGGERING STATISTIC: Kentucky has now beaten Florida in back-to-back seasons for the first time since 1976-77. That would be 45 years. On the other sideline, Kentucky coach Mark Stoops won his 61st game with the Wildcats, breaking the previous program record held by the legendary Paul "Bear" Bryant.

UP NEXT: The Gators (1-1, 0-1) will step out of league play with a third straight home game, this one against South Florida (1-1, 0-0), as part of the two-for-one home-and-home-and-home series arrangement (UF played at USF in '21). The Bulls, from the American Athletic Conference, opened their season by getting blasted at home, 50-21, by No. 25 Brigham Young, but handled FCS opponent Howard 42-20 Saturday night in Tampa. The game will mark the third meeting between Florida and USF.

Scori	ng Sun	nmary		UF-UK
1st	10:03	Florida	Mihalek,Adam 39 yd Field Goal	3-0
			5 plays, 30 yards, 1:39 TOP	
2nd	11:36	Kentucky	Levis, Will 55 yd pass to Key, Dane (Ruffolo, Matt kick)	3-7
			2 plays, 67 yards, 0:49 TOP	
	10:01	Florida	Mihalek, Adam 50 yd field goal	6-7
			5 plays, 42 yards, 1:35 TOP	
	05:49	Florida	Etienne, Trevor 11 yarrd run (Pass to Etienne, Trevor)	14-7
			5 plays, 34 yards, 2:42 TOP	
	4:12	Florida	Saftey by Kentucky	16-7
	1:25	Kentucky	Levis, Will 1 yd run (Failed)	16-13
			3 plays, 6 yards, 1:22 TOP	
3rd		Kentucky	Ruffolo, Matt 24 yd field goal	16-16
			11 plays, 69 yards, 5:43 TOP	
		Kentucky	Interception for touchdown Smith, Keidron 65 yd	16-23
4th		Kentucky	Ruffolo, Matt 24 yd field goal	16-26
			7 plays, 16 yards, 2:38	

Individual Statistics

Passing (C-A-I, Yd, TD) UF - Anthony Richardson (14-35-2, 143, 0)

Kentucky - Will Levis (13-24-1, 202, 1)

Rushing (Att-Yd, TD) UF - Montrell Johnson Jr. (7-62, 0), Trevor Etienne (9-46, 1),

Nay'Quan Wright (8-24, 0), Anthony Richardson (6-4, 0) **Kentucky** - Kavosiey Smoke (14-80, 0), La'Vell Wright (11-27, 0)
Tayvion Robinson (4-11, 0), Barion Brown (1-3, 0) Will Levis (7--12, 1)

Receiving (Rec-Yd, TD) UF - Xzavier Henderson (6-50, 0), Ricky Pearsall (2-39, 0)

Justin Shorter (2-26, 0), Keon Zipperer (2-21, 0) **Kentucky**- Dane Key (3-83, 1), Chauncey Magwood (2-47, 0)

Leading Tacklers UF - Trey Dean III (9 Total, 1.5 TFL, 0.5 Sack), Shemar James (7 TotalL, 1 QH)

Gervib Dexter Sr. (7 Total, 0.5 Sack, 0.5 TFL, 1 INT, 1 BrUp)

Kentucky - J.J. Weaver (9 Total), Jaquez Jones (7 Total)

Sacks (Yds) UF - 3 (18)

Kentucky - 1 (8)

Fumbles (FF-FR (Yds)) UF -N/A

Kentucky - R.J. Hubert (1-1 (47)), Elliss Jonah (1-0)

Interceptions (Yds) UF - (1-0)

Kentucky - (2-83)

Team Statistics	UF	UK
FIRST DOWNS	12	17
NET YARDS RUSHING	136	70
Rushing Attempts	30	38
NET YARDS PASSING	143	202
Completions-Attempts-Int	14-35-2	13-24-1
TOTAL OFFENSE YARDS	279	272
Total Offense Plays	65	62
Fumbles: Number-Lost	1-0	1-0
Penalties: Number-Yards	3-28	2-10
PUNTS-YARDS	3-120	2-93
KICKOFFS-YARDS	4-258	7-446
Punt Returns: Number-Yards-TD	2-1-0	2-8-0
Kickoff Returns: Number-Yards-TD	4-70-0	0-0-0
TIME OF POSSESSION	26:36	33:24
3rd Down Conversions	4 of 16	4 of 13
4th Down Conversions	1 of 3	0 of 1
Red-Zone: Scores-Chances	1-1	3-4
Sacks By: Number-Yards	3-18	1-8
PAT Kicks: Total-Made	0-0	2-2
Field Goals: Total-Made	2-2	2-3
Points Off Turnovers	8	13

FLORIDA GATORS.COM

2022 GAME-BY-GAME STARTERS

Offense

Game	LT	LG	C	RG	RT	QB	RB	TE	WR	WR	UTIL
Utah	R. Gouraige	E. White	K. Eguakun	O. Torrence	M. Tarquin A	Richardson N.	Wright	K. Zipperer	R. Pearsall	X. Henderson	J. Shorter (WR)
Kentucky	R. Gouraige	E. White	K. Eguakun	O. Torrence	M. Tarquin A	Richardson N.	Wright	K. Zipperer	R. Pearsall	X. Henderson	J. Shorter (WR)
South Florida											
at Tennessee											
Eastern Washingto	n										
Missouri											
LSU											
Georgia											
at Texas A&M											
South Carolina											
at Vanderbilt											
at Florida State											

Defense

Game	DE	NT	DT	JACK	LB	LB	CB	CB	SS	FS	UTIL.
Utah	P. Umanmielen	J. Lee	G. Dexter Sr.	B. Cox Jr.	V. Miller	S. James	J. Marshall Jr.	A. Helm	T. Dean III	R. Torrence	A. Burney (STAR)
Kentucky	P. Umanmielen	J. Lee	G. Dexter Sr.	B. Cox Jr.	V. Miller	S. James	J. Marshall Jr.	A. Helm	T. Dean III	R. Torrence	A. Burney (STAR)
South Florida											
at Tennessee											
Eastern Washi	ngton										
Missouri											
LSU											
Georgia											
at Texas A&M											
South Carolina	١										
at Vanderbilt											
at Florida State	е										

CAREER STARTS

<u>Offense</u>	2022	2021	2020	2019	2018	Total	<u>Streak</u>	Defense	2022	2021	2020	2019	2018	Total	Streak
O'Cyrus Torrence, OL	2	12	11	13	-	38	38	Trey Dean III	2	12	1	6	9	30	14
Richard Gouraige, OL	2	12	12	5	-	31	10	Brenton Cox Jr., DL	2	13	12	-	-	27	27
Justin Shorter, WR	2	12	1	-	-	15	3	Ventrell Miller, LB	2	2	10	11	-	25	2
Kingsley Eguakun, C	2	13	-	-	-	15	15	Rashad Torrence II, DB	2	13	3	-	-	18	15
Ricky Pearsall, WR	2	11	1	-	-	15	11	Gervon Dexter, DL	2	9	2	-	-	13	3
Trent Whittemore, WR	_	9	_	_	_	9	_	Avery Helm, DB	2	9	-	-	-	11	2
Ethan White, OL	2	7	_	1	_	9	2	Amari Burney, DB	2	2	4	3	-	11	4
Josh Braun, OL	_	7	1	-	_	8	1	TJason Marshal Jr., DB	2	7	-	-	-	9	5
Xzavier Henderson, WF	2	3	1	_	_	6	2	Tre'Vez Johnson, DB	-	7	-	-	-	7	-
Michael Tarquin, OL	2	2	_	_	_	4	2	Jaydon Hill, DB	-	5	-	-	-	5	-
Anthony Richardson, Q	B 2	1	_	_	-	3	2	Princely Umanmielen, D)E 2	1	-	-	-	3	3
Nay'Quan Wright	2	-	_	_	-	2	2	Jalen Lee, DL	2	1	-	-	-	3	3
Keon Zipperer, TE	1	-	-	_	_	1	1	Shemar James, LB	2	-	-	-	-	2	2
Richie Leonard, OL	_	1	_	_	_	1	_	Jadarrius Perkins, DB	-	1	-	-	-	1	-
Jordan Pouncey, WR	_	1	_	_	_	1	_	Derek Wingo, LB	-	1	-	-	-	1	-
Dante Zanders. TE	1	-	_	_	_	1	_								



2022 TAKEAWAYS

Opponent	Takeaway	Quarter	Time	Yard-Line	Result	Result of Drive
Utah	Amari Burney INTERCEPTION	4	0:17	Florida Endzone	No Return	End of Game
Kentucky	Gervon Dexter Sr. INTERCEPTION	2	10:01	Kentucky 34	No Return	Trevor Etienne 11-yard TD run
South Florida						
at Tennessee						
Eastern Washingto	on					
Missouri						
LSU						
Georgia						
at Texas A&M						
South Carolina						
at Vanderbilt						
at Florida State						
TOTAL	2 Takeaways (2 Interceptions and 0	fumble recov	eries)		1 Touchdowns, O Field Goals	8 points
						· p ·

2022 TURNOVERS

Opponent Utah	Takeaway Jonah Elliss FUMBLE RECOVERY	Quarter 1	Time 12:47	Yard-Line Utah 28	Result 47 yards to UF 25	Result of Drive Brant Kuithe 20-yard touchdown catch
Kentucky	Jordan Wright INTERCEPTION	2	4:06	Florida 24	18 yards to UF 06	Will Levis 1-vard TD run
,	Keidron Smith INTERCEPTION	3	6:35	Kentucky 35	65 yards to UF Endzone, TD	TD on the return
South Florida						
at Tennessee						
Eastern Washington						
Missouri						
LSU						
Georgia						
at Texas A&M South Carolina						
at Vanderbilt						
at Florida State						
TOTAL	3 Turnovers (2 Interceptions, 1 fumble	recovery)			3 Touchdowns, O Field Goal	20 points
IVIAL	5 furnovers (2 interceptions, 1 fumble	recovery)			J Iouchaowns, o riela doar	20 points

First Half Takeaways	1	First Half Turnovers	2	
First Quarter	0	First Quarter	1	TURNOVER
Second Quarter	1	Second Quarter	0	IORNOVER
Second Half Takeaways	1	Second Half Turnovers	1	MARGIN
Third Quarter	0	Third Quarter	1	
Fourth Quarter	1	Fourth Quarter	0	-0.5
TOTAL TAKEAWAYS	2	TOTAL TURNOVERS	3	

2022 EXPLOSIVE PLAYS

Runs 10+ Yards (14 runs for 266 yards / 19.0 avg)

Yards	Player	Opponent
19	Anthony Richardson	Utah
14	Na'Quan Wright	Utah
19	Trevor Etienne	Utah
45 (TD)	Anthony Richardson	Utah
17	Trevor Etienne	Utah
11	Montrell Johnson Jr.	Utah
16	Montrell Johnson Jr.	Utah
14	Montrell Johnson Jr.	Utah
21	Trevor Etienne	Utah
10	Montrell Johnson Jr.	Utah
40	Montrell Johnson Jr.	Kentucky
15	Trevor Etienne	Kentucky
11	Trevor Etienne	Kentucky
14	Montrell Johnson Jr.	Kentucky

Receptions 20+ Yards (8 catches for 152 yards/ 19.0 avg)

Yards	Player	Opponent
23	Ricky Pearsall	Utah
15	Xzavier Henderson	Utah
15	Justin Shorter	Utah
16	Ricky Pearsall	Utah
16	Justin Shorter	Kentucky
24	Ricky Pearsall	Kentucky
28	Xzavier Henderson	Kentucky
15	Ricky Pearsall	Kentucky

Kickoff Returns 30+ Yards (0 returns for 0 yards)

<u>Yards</u>	Player	Opponent
	eturns 20+ Yards rns for 0 yards)	
<u>Yards</u>	Player	Opponent
	ive Returns 20+ Yards rns for 0 yards)	
<u>Yards</u>	Player	Opponent

Opponent Big Plays

TOTAL	18 for 468 vards / 26.0 avg
Defensive Returns (20+)	2 for 112 yards
Punt Returns (20+)	0 for 0 yards
Kick Returns (30+)	0 for 0 yards
Receiving (20+)	8 for 216 yards
Runs (10+)	8 for 140 yards



100-YARD GAMES

100-Yard Rushing Games 2022 2021 2020 2019 **Player** Career Richardson Johnson Jr. **TOTALS**

100-Yar				
2022	2021	2020	2019	Career
-	1	-	-	1
-	1	-	-	1

200-YARD GAMES

200-Yard Passing Games

Player	2021	2020	2019	2018	Career
	-	-	-	-	-
TOTALS	-	-	-	-	-

300-YARD GAMES

300-Yard Passing Games

Player	2022	2021	2020	2019	Career
	-	-	-	-	-
TOTALS	-	-	-	-	-

NON-OFFENSIVE TDs

FLORIDA - 0 **OPPONENTS - 1**

Player Pearsall Shorter **TOTALS**

2022 RED ZONE

FLORIDA							Fai	iled	
<u>Opponent</u>	No.	TDs	FG	Score Pct.	TD Pct.	TO	Downs	EOH	MFG
Utah	3	3	0	100%	100%	0	0	0	0
Kentucky South Florida at Tennessee	1	1	0	100%	100%	0	0	0	0
Eastern Washington Missouri									
LSU									
Georgia									
at Texas A&M									
South Carolina									
at Vanderbilt									
at Florida State									
TOTAL	4	4	0	100%	100%	0	0	0	0

OPPONENTS							Fai	iled	
<u>Opponent</u>	No.	TDs	FG	Score Pct.	TD Pct.	TO	Downs	EOH	MFG
Utah	6	3	1	66.7%	50%	1	1	0	0
Kentucky	4	1	2	75%	25%	0	0	0	1
Courth Florida									

South Florida at Tennessee **Eastern Washington**

Missouri LSU

Georgia at Texas A&M

South Carolina

at Vanderbilt

at Florida State

TOTAL 10 3 70% 60% 1 TO: Turnover; Downs: Turnover on Downs; EOH: End of Half/Game; MFG: Missed/Blocked Field Goal

2022 EFFICIENCY TOTALS

Team	1st Downs	Rush	Pass	Pen.	3rd Down Conv.	3rd Att.	3rd Down Pct.	4th Down Conv.	4th Att.	4th Down Pct.
FLORIDA	35	19	16	0	11	28	39.3%	3	5	60%
Opponents	42	19	22	1	12	26	46.2%	0	2	0%
In 2021	(through	h first t	welve	game	es)					
FLORIDA	291	125	148	18	72	174	41.3%	14	25	56%
Opponents	261	111	117	33	63	176	35.7%	9	20	45%

EFFICIENCY VS. SEC OPPONENTS

Team	1st Downs	Rush	Pass	Pen.	3rd Down Conv.	3rd Att.	3rd Down Pct.	4th Down Conv.	4th Att.	4th Down Pct.
FLORIDA	12	5	7	0	4	16	25%	1	3	33.53%
Opponents	17	6	10	1	4	13	30.7%	0	1	0%
In 2021	vs. SEC	(throug	gh eig	ht SE	🤅 games)					
LORIDA	167	64	93	10	38	103	36.8%	10	16	62.5%
Opponents	149	72	61	16	36	104	34.6%	6	11	54.5%

SPECIAL TEAMS **TACKLES**

Plaver	UA	Α	TT
Donovan McMillon	1	1	3
Shemar James	0	2	2
Marco Ortiz	Ó	1	1
Kamari Wilson	Ó	1	1
Justin Shorter	1	0	1

2022 FLORIDA DRIVES SUPERLATIVES

Total TD Drive Time: 18:46 5 **Total Offensive TD: Average TD Time:** 3:22 **Shortest TD Drive (Yards):** 5 plays, 34 yards, Kentucky Longest TD Drive (Yards): 4 plays, 79 yards, Utah **Shortest TD Drive (Time):** 1:30, Utah **Longest TD Drive (Time):** 7:13, Utah **Shortest TD Drive (Plays):** 4, Utah Longest TD Drive (Plays): 14, Utah (Twice)

FIELD POSITION

	FLORIDA	Opponents
Drives Started	24	21
Average Starting Field Position	0wn 23	0wn 35
Times Started Inside Own 20	11	3
Drives Started in Opponent Territory	1	3

2022 WEEKLY LEADERS

FLORIDA

Opponent Rushes **Rush Yards** Receptions **Receiving Yards Tackles Tackles for Loss** Sacks Utah 12 - M. Johnson Jr. 106 - A. Richardson 6 - X. Henderson 67 - R. Pearsall 12 - T. Dean III 1.0 - T. Dean III 9 - T. Etienne 50 - X. Henderson 9- T. Dean III 1.5 - T. Dean III Kentucky 62 - M. Johnson Jr. 6 - X. Henderson 1- J. Boone/A. Burney

South Florida at Tennessee

Eastern Washington

Missouri

LSU

Georgia

at Texas A&M

South Carolina

at Vanderbilt

at Florida State

OPPONENTS

Team	Rushes	Rush Yards	Receptions	Receiving Yards	Tackles	Tackles for Loss	Sacks
Utah	23 - T. Thomas	117 - T. Thomas	9 - B. Kuithe	105 - B. Kuithe	12 - C. Bishop	1.0 - J. Tafuna	-
Kentucky South Florida	14- K. Smoke	80 - K. Smoke	3 - Key	83- Key	9- Weaver	2- Wright	1 - Wright

at Tennessee

Eastern Washington

Missouri

LSU

Georgia

at Texas A&M

South Carolina

at Vanderbilt

at Florida State



2022 FLORIDA SCORING DRIVES

Opponent	Score	Plays	Yards	TOP	Qtr.	Obtained (Spot)	Scoring Play
Utah	TD	14	63	7:13	1	Punt (0wn 37)	Anthony Richardson 2-yard run
	TD	4	79	1:30	2	Kickoff (Own 21)	Anthony Richardson 45-yard run
	TD	8	75	2:24	4	Kickoff (Own 25)	Montrell Johnson Jr. 14-yard run
	TD	14	75	4:57	4	Kickoff (Own 25)	Anthony Richardson 2-yard run
Kentucky	FG	5	30	1:39	1	Punt (0wn 48)	Adam Mihalek 39-yard field goal
	FG	5	42	1:35	2	Kickoff (Own 25)	Adam Mihalek 39-yard field goal
	TD	5	34	2:42	2	Interception (Opponent 34)	Tevor Etienne 11-yard run

South Florida

at Tennessee

Eastern Washington

Missouri

LSU

Georgia

at Texas A&M

South Carolina

at Vanderbilt

at Florida State

Plays Per Drive

FIORIDA

Missouri

LSU Georgia at Texas A&M South Carolina at Vanderbilt at Florida State

TOTAL

FLORIDA			
Opponent	Plays	Drives	Avg.
Utah	63	10	6.3
Kentucky	65	14	4.6
South Florida			
at Tennessee			
Eastern Washi	ngton		
Missouri			
LSU			
Georgia			
at Texas A&M			
South Carolina	ì		
at Vanderbilt			
at Florida Stat	е		
TOTAL	128	24	5.3
OPPONENTS			
Opponent	Plays	Drives	Avg.
Utah	71	9	7.9
Kentucky	62	12	5.2
South Florida			
at Tennessee			
Eastern Washi	ngton		

Offensive Touchdown Breakdown

133

6.3

21

<u>Yards</u>	# of TD	# of TD Drives
1-10	2	-
11-20	2	-
21-30	-	-
31-40	-	1
41-50	1	-
51-60	-	-
61-70	-	1
71-80	-	3
81-90	-	-
91-99	-	-

<u>TOP</u>	TD Drives	Plays on TD Drives
0:01-0:30	-	-
0:31-1:00	-	-
1:01-1:30	1	4
1:31-2:00	-	-
2:01-3:00	2	13
3:01-4:00	-	-
4:01-5:00	1	14
5:01-6:00	-	-
6:01-7:00	-	-
7:01+	1	14
OT	-	-

FLORIDA GATORS.COM

2022 OPPONENT SCORING DRIVES

Opponent	Score	Plays	Net Yards	TOP	Quarter	Obtained (Spot Acquired)	Scoring Play
Utah	TD	5	25	1:24	1	Fumble (Florida 25)	Brant Kuithe 7-yard catch
	FG	11	50	5:13	2	Kickoff (Own 25)	Jordan Noyes 43-yard field goal
	FG	8	25	4:40	2	Punt (Florida 38)	Jordan Noyes 31-yard field goal
	TD	9	89	4:59	3	Punt (0wn 11)	Micah Bernard 7-yard run
	TD	11	73	6:14	4	Kickoff (Own 27)	Tavion Thomas 4-yard run
Kentucky	TD	2	67	0:49	2	Punt (Own 33)	Dane Key 55-yard catch
	TD	3	6	1:22	2	Interception (Opponent 6)	Will Levis 1-yard run
	FG	11	69	5:43	3	Punt (Own 25)	MattRuffolo24-yardfieldgoal
	FG	7	16	2:38	4	Downs (Opponent 24)	MattRuffolo26-yardfieldgoal

South Florida

at Tennessee

Eastern Washington

Missouri

LSU

Georgia

at Texas A&M

South Carolina

at Vanderbilt

at Florida State



The football roster is subject to change prior to the start of the season

2022 FLORIDA GATORS ROSTER

Ξ	-	Z I ZOMIDA GAL	0.115
()	Dean III, Trey	S
()	Fraziars, Ja'Quavion	WR
	1	Pearsall, Ricky	WR
	1	Cox Jr., Brenton	OLB
	1	Johnson Jr., Montrell	RB
	2	Burney, Amari	ILB
	3	Marshall Jr., Jason	CB
	3	Marshall Jr., Jason Henderson, Xzavier	WR
4	4	Reese, David	OLB
4	4	Shorter, Justin	WR
1	5	Wright, Nay'Quan	RB
	5	Wilson, Kamari	S
(5	James, Shemar	ILB
	7	Etienne, Trevor	RB
	7	McClellan, Chris	DL
8	3	Kimber, Jalen	CB
8	3	Reynolds, Daejon	WR
9	9	Zipperer, Keon	TE
9	9	Dexter Sr., Gervon	DL
	10	Mitchell, Miguel	S
	10	Miller III, Jack	QB
	11	Young, Jordan	CB
	11	Kitna, Jalen	QB
	12	Douglas, Caleb	WR
	12	Boone, Justus	DL
	13	Engel, Kyle	QB
	13	McMillon, Donovan Borders, Chief	S
	14	Borders, Chief	OLB
	14	Whittemore, Trent	WR
	15	Wingo, Derek	ILB
	15	Richardson, Anthony	QB
	16	Chiaokhiao-Bowman, Thai	WR
	16	Johnson, Tre'Vez	S
	17	Williams, Scooby	ILB
	17	Brown, Max	QB
	18	Anders, Jack	QB
	18	Zanders, Dante	TE
	19	Gonzalez, Alex	WR
	20	Collier Jr., Corey	S
	21	Lingard, Lorenzo	RB
	21	Watson, Desmond	DL
1	22	Torrence II, Rashad	S
	22	Jackson, Kahleil	WR
1	23	Hill, Jaydon	CB
	24	Helm, Avery	СВ
	25 26	Pouncey, Ethan	СВ
	20 26	Crawshaw, Jeremy	P S S
	20 27	Wilcoxson, Kamar	2
	30	Perkins, Jadarrius	CB
	28 29	Moore, Devin	
	29 29	Ricks, Isaac Smack, Trey	RB K
	29 30	Black, Diwun	ILB
	30 30	Spierto, Taylor	WR
	31	Rushing, Cruz	S
	33	Umanmielen, Princely	DL
	33	Cross, Daniel	WR
	34	Savaiinaea, Andrew	OLB
	35	Mitchell, Dakota	S
	35	Sawyer, William	WR
	36	Capers, Bryce	OLB
	36	Barnes, Corneilus	WR
	37	Waxman, Tyler	P
	37	Toombs, Javion	ĊB
	38	Rackley, Cahron	S
	38	Joseph, Carlson	RB
	40	Ortiz, Gabriel	RB
4	40	Watkins, Jacob	Р
	41	Curtis, Justin	WR
4	42	Anyaehie, Kenny	ILB
	42	Underwood, Rocco	LS
	44	Pyburn, Jack	OLB
	45	Battle, Eddie	RB
4	45	Ortiz, Marco	LS

OS1	ΓER						
##	Name	Pos	Ht	Wt	Cl	Hometown	High School/Previous School
18	Anders, Jack	OB	6-1.50	203	R-So.	Germantown, Md.	Northwest
42	Anyaehie, Kenny	ILB	6-0.5	224	Fr.	Naples, Fla.	Lely / Temple
58	Barber, Austin	0L	6-6.25	312	R-Fr.	Jacksonville, Fla.	Trinity Christian Academy
36	Barnes, Corneilus	WR	6-0	171	R-Fr.	Tallahassee, Fla.	Godby
45	Battle, Eddie	RB	5-11.75	215	R-Sr.	McDonough, Ga.	Henry County
30	Black, Diwun	ILB	6-3	223	Jr.	Forest, Miss.	Osceola
81	Boardingham, Arlis	TE	6-3	235	Fr.	Van Nuys, Calif	Birmingham
50	Boateng, Kaleb	0L	6-3.50	280	R-Jr.	Fort Lauderdale, Fla.	Fort Lauderdale
12	Boone, Justus	DL	6-3.75	260	R-Fr.	Sumter, S.C.	Fort Lauderdale
14	Borders, Chief	OLB	6-3.50	241	R-Fr.	Chicago, III.	Heard County (Ga.)
46	Brady, Jack	P	5-11	190	R-So.	Tallahassee, Fla.	Bolles School
72	Braun, Josh	0L	6-6	351	So.	Live Oak, Fla.	Suwannee
17	Brown, Max	QB	6-1.50	200	Fr.	Tulsa, Okla.	Lincoln Christian
88	Burke, Marcus	WR	6-3.75	183	R-Fr.	Jacksonville, Fla.	Trinity Christian Academy
2	Burney, Amari	ILB	6-1.5	228	Sr.	St. Petersburg, Fla.	Calvary Christian
36	Capers, Bryce	OLB	6-3.75	231	Fr.	Jacksonville, Fla.	Riverside
16	Chiaokhiao-Bowman, Thai		6-2	190	So.	Minneapolis, Minn.	Armstrong/Independence CC
59	Clem, Hayden	0L	6-2	295	R-Fr.	Maitland, Fla.	Winter Park
20	Collier Jr., Corey	S	6-0.50	179	R-Fr.	Miami, Fla.	Miami Palmetto
57	Conner, David	OL.	6-5.25	295	Fr.	Atlanta, Ga.	Deerfield Beach
1	Cox Jr., Brenton	OLB	6-3.25	252	R-Jr.	Stockbridge, Ga.	Stockbridge
26	Crawshaw, Jeremy	P	6-3.75	198	So.	New South Wales, Australia	ProKick Australia
33	Cross, Daniel	WR	6-0	174	R-Jr.	Orlando, Fla.	East River
60	Crozier, Jackson	0L	6-3.25	292	Fr.	Plantation, Fla.	Cardinal Gibbons
41	Curtis, Justin	WR	5-10.75	189	Sr.	Bradenton, Fla.	Lakewood Ranch / Stetson
0	Dean III, Trey	S	6-2.50	207	Sr.	Hampton, Ga.	Dutchtown
9	Dexter Sr., Gervon	DL	6-5.5	312	So.	Lake Wales, Fla.	Lake Wales
12	Douglas, Caleb	WR	6-3	191	Fr.	Missouri City, Texas	Hightower
65	Eguakun, Kingsley	0L	6-3	301	R-So.	Jacksonville, Fla.	Sandalwood
84	Elksnis, Nick	TE	6-5.50	234	R-Fr.	Jacksonville, Fla.	Episcopal
13	Engel, Kyle	QB	6-0.50	190	R-So.	Fort Lauderdale, Fla.	St. Thomas Aquinas
7	Etienne, Trevor	RB	5-8.75	217	Fr.	Jennings, La.	Jennings Jennings
52	Farmer, Jalen	0L	6-4.5	334	Fr.	Covington, Ga.	Eastside
61	Flynn, Nicolas	0L	6-2.5	279	Fr.	Lake Forest, III.	Lake Forest
0	Fraziars, Ja'Quavion	WR	6-3.50	212	So.	Dunnellon, Fla.	Dunnellon
96	Freeman, Travis	K	5-11.25	203	R-So.	Lakewood Ranch, Fla.	Lakewood Ranch
19	Gonzalez, Alex	WR	5-10.75	188	Fr.	Fort Myers, Fla.	Lehigh
76	Gouraige, Richard	0L	6-4.50	308	R-Jr.	Tampa, Fla.	Cambridge Christian
89	Hansen, Hayden	TE	6-6.25	256	Fr.	Weatherford, Texas	Weatherford
74	Harrod, Will	OL.	6-4.25	325	R-So.	Clinton, Md.	National Christian Academy
24	Helm, Avery	CB	6-0.75	170	So.	Missouri City, Texas	Fort Bend Marshall
3	Henderson, Xzavier	WR	6-3.25	195	So.	Miami, Fla.	Columbus
79	Herman, Jordan	OL.	6-8	370	So.	Fort Mill, S.C.	Fort Mill / Hutchinson CC
23	Hill, Jaydon	CB	5-11.5	181	R-So.	Huntsville, Ala.	Bob Jones
66	Humphries, Jaelin	DL	6-3	328	R-So.	Lawrenceville, Ga.	Mountain View
85	Isacks III, Scott	TE	6-4	248	Fr.	New Orleans, La.	Metairie Park
22	Jackson, Kahleil	WR	6-3	214	R-Fr.	Hawthorne, Fla.	Hawthorne
6	James, Shemar	ILB	6-1.25	210	Fr.	Mobile, Ala.	Faith Academy
2	Johnson Jr., Montrell	RB	5-11	218	So.	New Orleans, La.	De La Salle / Louisiana
16	Johnson, Tre'Vez	S	5-10.75	194	So.	Jacksonville, Fla.	Bartram Trail
38	Joseph, Carlson	RB	5-10.75	196	R-Fr.	Pompano Beach, Fla.	American Heritage
48	Keeter, Noah	TE	6-5	230	R-So.	Gainesville, Fla.	Buchholz
8	Kimber, Jalen	CB	6-0	178	R-So.	Mansfield, Texas	Timberview / Georgia
11	Kitna, Jalen	QB	6-4	208	R-Fr.	Tacoma, Wa.	Burleson (Texas)
93	Landry, Keenan	DL	6-0.5	335	So.	Jennings, La.	Jennings / Mississippi Golf Coast CC
92	Lee, Jalen	DL	6-2.25	299	So.	Watson, La.	Live Oak
67	Leonard IV, Richie	0L	6-1.50	318	So.	Cocoa, Fla.	Cocoa
21	Lingard, Lorenzo	RB	6-0	209	R-Jr.	Orange City, Fla.	University
95	Lyons, Jamari	DL	6-3.5	298	Fr.	Cocoa, Fla.	Viera
3	Marshall Jr., Jason	CB	6-0.50	198	So.	Miami, Fla.	Miami Palmetto
7	McClellan, Chris	DL	6-3	305	Fr.	North Tulsa, Okla.	Owasso
97	McDowell, Griffin	TE	6-4	288	R-Jr.	Leesburg, Ga.	Lee County
13	McMillon, Donovan	S	6-1	205	So.	McMurray, Pa.	Peters Township
49	Mihalek, Adam	K	6-2	193	R-Fr.	Tampa, Fla.	Wiregrass Ranch
10	Miller III, Jack	QB	6-2.50	211	R-Fr.	Scottsdale, Ariz.	Chaparral / Ohio State
51	Miller, Ventrell	ILB	6-0	221	R-Sr.	Lakeland, Fla.	Kathleen
35	Mitchell, Dakota	S	5-11	180	R-Fr.	Winter Park, Fla.	Winter Park



##	Name	Pos	Ht	Wt	Cl	Hometown	High School /Previous School
10	Mitchell, Miguel	S	6-0.75	203	Fr.	Oxford, Ala.	Oxford
28	Moore, Devin	CB	6-2.75	198	Fr.	Naples, Fla.	Naples
78	Mugharbil, Yousef	OL.	6-4.50	311	R-Fr.	Murphy, N.C.	Murphy
98	Murphy, TJ	DL	6-4	231	Fr.	marphy, m.c.	
87	Odom, Jonathan	TE	6-5.25	237	So.	Tampa, Fla.	Jesuit
40	Ortiz, Gabriel	RB	5-9.5	191	Fr.	Pembroke Pines, Fla.	Pembroke Pines Charter
45	Ortiz, Marco	LS	6-3.50	236	R-Jr.	Richmond, Va.	Benedictine
1	Pearsall, Ricky	WR	6-1	200	Jr.	Chandler, Ariz.	Corona Del Sol / Arizona State
47	Pelic, Justin	ILB	5-11.25	220	R-So.	Mount Pleasant, S.C.	Wando
27	Perkins, Jadarrius	S	6-0	186	Jr.	Hattiesburg, Miss.	Hattiesburg / Mississippi Gulf Coast CC
73	Pitts, Mark	0L	6-6	313	R-Fr.	Gainesville, Fla.	Buchholz
25	Pouncey, Ethan	CB	6-0.50	168	So.	Winter Park, Fla.	Winter Park
86	Pouncey, Jordan	WR	6-0.75	217	R-Sr.	Winter Park, Fla.	Winter Park / Texas
52	Powell-Ryland Jr., Antwau	n OLB	6-2.50	243	So.	Portsmouth, Va.	Indian River
44	Pyburn, Jack	OLB	6-3	263	Fr.	Jacksonville, Fla.	The Bolles
38	Rackley, Cahron	S	5-9.75	189	R-Fr.	Miami, Fla.	Miami Palmetto
4	Reese, David	OLB	6-1.25	238	R-Jr.	Fort Pierce, Fla.	Vero Beach
8	Reynolds, Daejon	WR	6-2	204	R-Fr.	Springfield, III.	Grayson
15	Richardson, Anthony	QB	6-3.50	232	So.	Gainesville, Fla.	Eastside
29	Ricks, Isaac	RB	5-8	244	So.	Jacksonville, Fla.	Terry Parker
31	Rushing, Cruz	S	6-0.5	194	Fr.	Tucson, Ariz.	Salponite Catholic
94	Sapp, Tyreak	DL	6-2.50	263	R-Fr.	Fort Lauderdale, Fla.	St. Thomas Aquinas
34	Savaiinaea, Andrew	OLB	6-2.75	261	Fr.	Graham, Wash.	Graham-Kapowsin
35	Sawyer, William	WR	6-0.75	185	R-So.	Gainesville, Fla.	Eastside
80	Sedaros, Zak	WR	5-10.25	180	Fr.	Melbourne, Fla.	Viera
4	Shorter, Justin	WR	6-3.75	223	R-Jr.	Monmouth Junction, N.J.	South Brunswick
64	Simonds, Riley	0L	6-3	289	R-So.	Buford, Ga.	Buford
66	Slaughter, Jake	0L	6-4.50	292	R-Fr.	Sparr, Fla.	Trinity Catholic
29	Smack, Trey	K	6-1	200	Fr.	Severna Park, Md.	Severna Park
30	Spierto, Taylor	WR	5-11	205	R-Fr.	Franklin, Tenn.	Franklin
99	Summerall III, Lloyd	OLB	6-5	231	R-So.	Lakeland, Fla.	Lakeland
70	Tarquin, Michael	0L	6-5	295	R-So.	Ocala, Fla.	North Marion
90	Thomas Jr., Chris	DL	6-5	314	R-Fr.	Tallahassee, Fla.	Dunbar (Ft. Myers)
37	Toombs, Javion	CB	5-11	181	Fr.	Fort Pierce, Fla.	Centennial
22	Torrence II, Rashad	S	5-11.75	202	So.	Atlanta, Ga.	Marietta
54	Torrence, O'Cyrus	0L	6-4.75	347	Jr.	Greensburg, La.	St. Helena Central / Louisiana
33	Umanmielen, Princely		6-4.50	245	So.	Manor, Texas	Manor
42	Underwood, Rocco	LS	6-3	220	R-Fr.	Lake Mary, Fla.	Lake Mary
75	Waites, Kamryn	0L	6-8	373	R-Fr.	Dallas, Texas	Universal Academy / Louisiana
40	Watkins, Jacob	Р	6-1	203	R-Sr.	Gainesville, Fla.	Buchholz
21	Watson, Desmond	DL	6-5	439	So.	Plant City, Fla.	Armwood
37	Waxman, Tyler	P	5-9	171	R-So.	Pembroke Pines, Fla.	West Broward
82	Weston, Ja'Markis	WR	6-2.50	212	R-So.	Clewiston, Fla.	Clewiston
77	White, Ethan	0L	6-3.75	331	Jr.	Clearwater, Fla.	Calvary Christian
53	Whitfield, Chase	LS	6-0.25	246	R-So.	Saint Cloud, Fla.	Harmony
14	Whittemore, Trent	WR	6-3.25	206	R-So.	Gainesville, Fla.	Buchholz
26	Wilcoxson, Kamar	S	6-1	193	R-Fr.	Lithonia, Ga.	IMG Academy (Fla.)
56	Williams, Christian	0L	6-4.25	319	Fr.	Missouri City, Texas	Thurgood Marshall
17	Williams, Scooby	ILB	6-2.25	235	R-Fr.	Birmingham, Ala.	Ramsay
5	Wilson, Kamari	S	6-0	209	Fr.	Fort Pierce, Fla.	IMG Academy (Fla.)
15	Wingo, Derek	ILB	6-1.25	226	So.	Fort Lauderdale, Fla.	St. Thomas Aquinas
5	Wright, Nay'Quan	RB	5-8.75	202	R-So.	Miami Gardens, Fla.	Miami Carol City
11	Young, Jordan	СВ	5-11.75	192	R-Fr.	Tampa, Fla.	Gaither
18	Zanders, Dante	TE	6-5	262	R-Jr.	Boca Raton, Fla.	Boca Raton
9	Zipperer, Keon	TE	6-1.25	246	Jr.	Lakeland, Fla.	Lakeland

46	Brady, Jack	Р
47	Pelic, Justin	ILB
48	Keeter, Noah	TE
49	Mihalék, Adam	K
50	Boateng, Kaleb	0L
51	Miller, Ventrell	ILB
52	Farmer, Jalen	0L
52	Powell-Ryland Jr., Antwaun	OLB
53	Whitfield, Chase	LS
54	Torrence, O'Cyrus	0L
56	Williams, Christian	0L
57	Conner, David	0L
58	Barber, Austin	0L
59	Clem, Hayden	0L
60	Crozier, Jackson	0L
61	Flynn, Nicolas	0L
64	Simonds, Riley	0L
65	Eguakun, Kingsley	0L
66	Slaughter, Jake	0L
66	Humphries, Jaelin	DL
67	Leonard IV, Richie	0L
70	Tarquin, Michael	0L
72	Braun, Josh	0L
73	Pitts, Mark	0L
74	Harrod, Will	0L
75	Waites, Kamryn	0L
76	Gouraige, Richard	0L
77	White, Ethan	0L
78	Mugharbil, Yousef	0L
79	Herman, Jordan	0L
80	Sedaros, Zak	WR
81	Boardingham, Arlis	TE
82	Weston, Ja'Markis	WR
84	Elksnis, Nick	TE
85	Isacks III, Scott	TE
86	Pouncey, Jordan	WR
87	Odom, Jonathan	TE
88	Burke, Marcus	WR
89	Hansen, Hayden	TE
90	Thomas Jr., Chris	DL
92	Lee, Jalen	DL
93	Landry, Keenan	DL
94	Sapp, Tyreak	DL
95	Lyons, Jamari	DL
96	Freeman, Travis	K
97	McDowell, Griffin	TE
98	Murphy, TJ	DL
99	Summerall III, Lloyd	OLB

All listed numbers are subject to change ahead of UF's 2022 season opener.

PRONUNCIATION GUIDE

Amari Burney Gervon Dexter

ahh-MAR-ee Jer-vOn KINGS-lee EGG-WOO-kahhn Kingsley Eguakun

Richard Gouraige Garage Xzavier Henderson X-Zay-vier
Princeley Umanmielen 00-man-me-ellen Trent Whittemore Whit-uh-more

For pronunciation audio files, please contact Rick Hutado at Rick H@gators.ufl.edu.

2022 COACHING STAFF

Billy Napier Head Coach

Co-Defensive Coordinator / Safeties Patrick Toney Rob Sale Offensive Coordinator / Offensive Line Coach Sean Spencer Co-Defensive Coordinator/Defensive Line Jabbar Juluke Associate Head Coach - Offense / Running Backs Corey Raymond Assistant Head Coach - Defense / Cornerbacks

Keary Colbert Darnell Stapleton Wide Receivers Offensive Line William Peagler Tight Ends Mike Peterson Outside Linebackers Jay Bateman Inside Linebackers

Mark Hocke Associate Head Coach / Director of Strength and Conditioning

GatorMade Program Aims For Holistic Development


Developing Gators far beyond the football field

When Gators head football coach Billy Napier arrived in Gainesville, he made clear that player development was going to be a priority at Florida. Shortly after taking over the program, he introduced GatorMade, a player-focused and purpose-driven initiative that seeks to develop Gators beyond the football field by providing them with the necessary skills to succeed in life. The program was part of Napier's master plan when he got a job at a school with the resources to support his vision.

Led by Senior Director of Player Relations and Gator-Made Savannah Bailey, GatorMade holistically develops each football scholar-athlete within UF's football program. The initiative not only addresses the needs of scholar-athletes, but also empowers them with opportunities to learn, serve, and lead. GatorMade translates the skills of football into personal and professional contexts, instilling independence in the schol ar-athletes to be agents change in their



"This is an area where people can invest in the player. And at the University of Florida, with the alumni network that we have and the top-five university education that we offer, there's no reason we can't do just that." - Head Coach Billy Napier



SIXTEEN GATORS SCHOLAR-ATHLETES traveled to Greece this summer for a 10-day service trip.





GATORMADE hosted a business trip to Atlanta for nine football scholar-athletes over spring break. The group met with the Atlanta Gator Club and nine different companies.

teams. homes. communities, and world. "GatorMade provides opportunities in financial literacy, micro-internships, networking, mentorship, agent education, NIL, business weekend trips and even service abroad," Napier said. "We want to have a place where we work toward having a life-changing impact as a person, as a student and as a player. And GatorMade provides the building blocks." In Summer 2022, the program kicked off its first annual Service Abroad Trip. Sixteen scholar-athletes across seven different sports traveled to Greece for a 10-day service trip, logging more than 600 hours of community service. "It's a different perspective. I think it helps people grow their understanding of the world and understanding of themselves," Bailey said on the importance of facilitating abroad opportunities. "I think that brings home the message that anyone can serve anywhere, so whether it's across the world, in your hometown. or right here in Gainesville, there's always going to be someone who needs help." Earlier in the year, GatorMade also hosted a business trip to Atlanta for nine football scholar-athletes over spring break. The group met with the Atlanta Gator Club and nine different companies, an opportunity for the players to explore future options and network with Gator Nation.

The GatorMade staff includes former UF player Vernell Brown Jr., who serves as senior director of student-athlete development and alumni relations and Marcus Castro-Walker, director of player engagement and NIL. Diane Lebon, another staff member with experience at UF, serves as football business manager and GatorMade coordinator. "We are just in the beginning stages. This is a comprehensive vear-round curriculum and series of experiences that a player has," Napier said. "What I've seen is that these experiences change the perspective of the player. and then all of sudden, when they go to class, or they go to Hawkins Center, or they're

living life, they're visualizing what they want to do or who they want to become. One of the ways you change people is that you expose them to different people and different events. That's what we want to do with GatorMade. "We're hopeful that this becomes the absolute best player-development gram in the entire country. This is an area where people can invest in the player. And at the University of Florida. with the alumni network that we have and the topfive university education that we offer, there's no reason we can't do just that."

DEPTH CHART




⊗×↓ WEEK 2

@GatorsFB

	OFFE	NSE				DEFE	NSE _		
Pos.	No. Name	Ht.	Wt.	Yr.	Pos.	No. Name	Ht.	Wt.	Yr.
WR	3 Henderson, Xzavier	6-3.25	195	So.	DE	33 Umanmielen, Princely	6-4.50	245	So.
	8 Reynolds, Daejon	6-2	204	R-Fr.		12 Boone, Justus	6-3.75	260	R-Fı
or	88 Burke, Marcus	6-3.75	183	R-Fr.					
ΝR	4 Shorter, Justin	6-3.75	223	R-Jr.	NT	92 Lee, Jalen	6-2.25	299	So.
	0 Fraziars, Ja'Quavion	6-3.50	212	So.		21 Watson, Desmond	6-5	415	So.
						66 Humphries, Jaelin	6-3	328	R-So
WR	1 Pearsall, Ricky	6-1	200	Jr.		95 Lyons, Jamari	6-3.5	298	Fr.
	14 Whittemore, Trent	6-3.25	206	R-So.	DE	9 Dexter Sr., Gervon	6-5.5	312	So.
	82 Weston, Ja'Markis	6-2.50	212	R-So.		94 Sapp, Tyreak	6-2.50	263	R-Fr
LT	76 Gouraige, Richard	6-4.50	308	R-Jr.		7 McClellan, Chris	6-3	305	Fr.
	75 Waites, Kamryn	6-8	373	R-Fr.	JACK	1 Cox Jr., Brenton	6-3.25	252	R-Jr
	•					52 Powell-Ryland Jr., Antwau	n 6-2.50	243	So.
LG	77 White, Ethan	6-3.75	331	Jr.		99 Summerall III, Lloyd	6-5	231	R-Sc
	67 Leonard IV, Richie	6-1.50	318	So.	or	4 Reese, David	6-1.25	238	R-Jr.
	· ·				LB	51 Miller, Ventrell	6-0	221	R-Sr
С	65 Eguakun, Kingsley	6-3	301	R-So.		17 Williams, Scooby	6-2.25	235	R-Fr
	66 Slaughter, Jake	6-4.50	292	R-Fr.		15 Wingo, Derek	6-1.25	226	So.
	G ,				LB	2 Burney, Amari	6-1.5	228	Sr.
RG	54 Torrence, O'Cyrus	6-4.75	347	Jr.		6 James, Shemar	6-1.25	210	Fr.
	72 Braun, Josh	6-6	351	So.		30 Black, Diwun	6-3	223	Jr.
					STAR	16 Johnson, Tre'Vez	5-10.75	194	So.
RT	70 Tarquin, Michael	6-5	320	R-So.		27 Perkins, Jadarrius	6-0	186	Jr.
	58 Barber, Austin	6-6.25	312	R-Fr.		26 Wilcoxson, Kamar	6-1	193	R-Fr
					СВ	3 Marshall Jr., Jason	6-0.50	198	So.
TE	18 Zanders, Dante	6-5	262	R-Jr.		28 Moore, Devin	6-2.75	198	Fr.
	9 Zipperer, Keon	6-1.25	246	Jr.		11 Young, Jordan	5-11.75	192	R-Fr
					S	22 Torrence II, Rashad	5-11.75	202	So.
QB	15 Richardson, Anthony	6-3.50	232	So.		5 Wilson, Kamari	6-0	209	Fr.
	11 Kitna, Jalen	6-4	208	R-Fr.		20 Collier Jr., Corey	6-0.50	179	R-Fr
or	13 Engel, Kyle	6-0.50	190	R-So.	S	0 Dean III, Trey	6-2.50	207	Sr.
RB	5 Wright, Nay'Quan	5-8.75	202	R-So.		13 McMillon, Donovan	6-1	205	So.
	2 Johnson Jr., Montrell	5-11.25	218	So.	or	10 Mitchell, Miguel	6-0.75	203	Fr.
or	7 Etienne, Trevor	5-8.75	217	Fr.	СВ	24 Helm, Avery	6-0.75	170	So.
	21 Lingard, Lorenzo	6-0	209	R-Jr.		8 Kimber, Jalen	6-0	178	R-So
						25 Pouncey, Ethan	6-0.50	168	So.
				SPE	CIALISTS				
Pos.	No. Name	Ht.	Wt.	Yr.	Pos.	No. Name	Ht.	Wt.	Yr.
KO	49 Mihalek, Adam	6-2	193	R-Fr.	H	26 Crawshaw, Jeremy	6-3.75	198	So.
or	29 Smack, Trey	6-1	200	Fr.		40 Watkins, Jacob	6-1	203	R-Sr
0,	25 Sinder, Trey	0 1	200	• • • • • • • • • • • • • • • • • • • •		40 Watkins, Jacob	0 1	203	11 31
PK	49 Mihalek, Adam	6-2	193	R-Fr.	KOR	82 Weston, Ja'Markis	6-2.50	212	R-So
or	29 Smack, Trey	6-1	200	Fr.		7 Etienne, Trevor	5-8.75	217	Fr.
	. ,				or	5 Wright, Nay'Quan	5-8.75	202	R-So
P	26 Crawshaw, Jeremy	6-3.75	198	So.		3 Henderson, Xzavier	6-3.25	195	So.
	40 Watkins, Jacob	6-1	203	R-Sr.	PR	3 Henderson, Xzavier	6-3.25	195	So.
	,					3 Marshall Jr., Jason	6-0.50	198	So.
LS	42 Underwood, Rocco	6-3	220	R-Fr.	or	7 Etienne, Trevor	5-8.75	217	Fr.
	53 Whitfield, Chase	6-0.25	246	R-So.		,			

STEVE SPURRIER - FLORIDA FIL



at BEN HILL GRIFFIN STADIUM

June 9, 1992. Once The Gainesville Sun hit newstands that Tuesday, Ben Hill Griffin Stadium's fitting nickname came to life.

Steve Spurrier, entering season three as Gators head coach, called writer Mike Bianchi the day prior and pitched him the storyline. It was seven months after the Gators ended the 1991 regular season with consecutive wins over Kentucky (which clinched an undefeated SEC record and the first league title in school history) and a thrilling 14-9 defeat of No. 3 Florida State, snapping a four-game losing streak to the Seminoles. It also gave UF a perfect 12-0 home record under Spurrier.

"The 'Swamp' is where Gators live." Spurrier told Bianchi. "We feel comfortable there, but we hope our opponents feel tentative. A swamp is hot and sticky and can be dangerous."

Initially, the UF athletic department didn't embrace the nickname. No posters, bumper stickers or marketing campaigns were put together right away. But Spurrier continued to use it. Then he and then-UF communications director Norm Carlson did some research. Turns out, in 1930, UF President John J. Tigert selected the location for the school's football stadium and described the area as a "swampy depression." The school hired engineers to drain the area and install pipes that funneled water down the hill along North-South Drive and dumped it into what is now known as Graham Pond.

Needless to say, the nickname caught on, and Spurrier delivered the perfect quote for the athletic department to utilize once it eventually did embrace the moniker: "The 'Swamp' is a place where only Gators get out alive."

- Since 1990, Florida has outscored opponents 7,648 to 3,256 in 203 games inside The Swamp, putting the average outcome at 37.7 to 16.0 (21.7 points).
- The Gators had two significant win streaks in The Swamp in the 1990s: a 23game run from 1990-93, and a school-record 30-game streak from 1994-99.
- In 203 home games from 1990 through today, the Gators have...

Scored 50+ points.....52 times Scored 40+ points.....86 times Scored 30+ points......135 times Shut Out Opponents......17 times Allowed 3 points or less......32 times Allowed 14 points or less......109 times

- Florida's school-record crowd of 90,916 on Nov. 28, 2015 marked the largest crowd ever to watch a football game in the state of Florida. The state has hosted 16 Super Bowls, four BCS National Championship Games and the 2017 and 2021 College Football Playoff National Championship Game.
- The largest crowd for a home opener was 90,707 (Sept. 3, 2005 Wyoming). The 2009 opener (90,621) remains the second-largest.

Top Home Winning Percentages Since 1990 (FBS Programs)

	Team	Record	Win %
1.	Ohio State	190-25-1	.882
2.	Oklahoma	164-31	.841
3.	FLORIDA	170-33	.837
4.	Florida State	162-38-1	.808
5.	Michigan	169-44-1	.792
6.	Nebraska	172-47	.785
7.	Miami	160-44	.784
8.	Kansas State	168-49-1	.773





2022-23 Florida Football Team Game-by-Game All games

Page 1/1 as of Sep 11, 2022

		Rushing				Receiving				Pass	ing			1				Punt Returns				tot
Date	Opponent	no.	yds	td	lg	no.	yds	td	lg	cmp-att-int	yds	td	Ig	no.	yds	td	lg	no.	yds	td	lg	off
09/03/2022	Utah	39	283	4	45	17	168	0	23	17-24-0	168	0	23	5	81	0	20	0	0	0	0	451
09/10/2022	Kentucky	30	136	1	40	14	143	0	28	14-35-2	143	0	28	4	70	0	22	2	1	0	3	279
Florida		69	419	5	45	31	311	0	28	31-59-2	311	0 2	28	9	151	0	22	2	1	0	3	730
Opponents	3	77	300	3	29	35	418	2	55	35-56-2	418	2 !	55	2	35	0	18	3	18	0	10	718

Florida Averages

G	ames	Avg/ rush	Avg/ catch	Pass effic	KR avg	PR avg	All purpose avg/game	Total offense avg/game
	2	6.1	10.0	90.0	16.8	0.5	441.0	365.0

			т	ackle	S	Sacks	Fι	ımble	Pass I	Defe	nse	blkd		PAT temp	ts		off	
Date	Opponent	ua	а	total	tfl-yds	no-yds	ff	fr-yds	int-yds	qbh	brup	kick	kick	rush	rcv	saf	t/o	pts
09/03/2022	Utah	36	46	82	2.0-3	0-0	0	0-0	1-0	5	2	0	3-3	0	1	0	0	29
09/10/2022	Kentucky	30	38	68	5.0-21	3-18	0	0-0	1-0	7	2	0	0-0	0	1	1	8	16
Florida		66	84	150	7.0-24	3-18	0	0-0	2-0	12	4	0	3-3	0	2	1	8	45
Opponents		56	82	138	5.0-17	1-8	3	1-47	2-83	7	6	0	4-4	0	0	0	20	52

					Punt	ing					Field	d Goa	ls		Kic	koffs		
Date	Opponent	no.	yds	avg	long	blkd	tb	fc	50+	i20	md-att	long	blkd	no.	yds	avg	tb	ob
09/03/2022	Utah	3	120	40.0	42	0	0	2	0	2	0-0	0	0	5	305	61.0	3	0
09/10/2022	Kentucky	5	237	47.4	54	0	0	3	1	3	2-2	50	0	4	258	64.5	3	1
Florida		8	357	44.6	54	0	0	5	1	5	2-2	50	0	9	563	62.6	6	1
Opponents		7	287	41.0	48	0	2	3	0	1	4-5	43	0	13	816	62.8	4	0





2022-23 Florida Football Opponents Game-by-Game All games

Page 1/1 as of Sep 11, 2022

		Rushing				Receiving				Pass	ing			Kic	k Re	ns	Punt Returns				tot	
Date	Opponent	no.	yds	td	lg	no.	yds	td	lg	cmp-att-int	yds	td	lg	no.	yds	td	lg	no.	yds	td	lg	off
09/03/2022	Utah	39	230	2	29	22	216	1	37	22-32-1	216	1 .	37	2	35	0	18	1	10	0	10	446
09/10/2022	Kentucky	38	70	1	18	13	202	1	55	13-24-1	202	1	55	0	0	0	0	2	8	0	8	272
Opponents	3	77	300	3	29	35	418	2	55	35-56-2	418	2 !	55	2	35	0	18	3	18	0	10	718
Florida		69	419	5	45	31	311	0	28	31-59-2	311	0 2	28	9	151	0	22	2	1	0	3	730

Opponents Averages

Games	Avg/ rush	Avg/ catch	Pass effic	KR avg	PR avg	All purpose avg/game	Total offense avg/game		
2	3.9	11.9	129.8	17.5	6.0	427.0	359.0		

	Tackles Sacks Fumble										blkd PAT attempts			off				
Date	Opponent	ua	а	total	tfl-yds	no-yds	ff	fr-yds	int-yds	qbh	brup	kick	kick	rush	rcv	saf	t/o p	ots
09/03/2022	Utah	32	34	66	2.0-3	0-0	2	1-47	0-0	4	1	0	2-2	0	0	0	7	26
09/10/2022	Kentucky	24	48	72	3.0-14	1-8	1	0-0	2-83	3	5	0	2-2	0	0	0	13	26
Opponents	;	56	82	138	5.0-17	1-8	3	1-47	2-83	7	6	0	4-4	0	0	0	20 !	52
Florida		66	84	150	7.0-24	3-18	0	0-0	2-0	12	4	0	3-3	0	2	1	8 4	45

			Punting							Field Goals			Kickoffs					
Date	Opponent	no.	yds	avg	long	blkd	tb	fc	50+	i20	md-att	long	blkd	no.	yds	avg	tb	ob
09/03/2022	Utah	2	93	46.5	48	0	1	1	0	0	2-2	43	0	6	370	61.7	1	0
09/10/2022	Kentucky	5	194	38.8	44	0	1	2	0	1	2-3	26	0	7	446	63.7	3	0
Opponents		7	287	41.0	48	0	2	3	0	1	4-5	43	0	13	816	62.8	4	0
Florida		8	357	44.6	54	0	0	5	1	5	2-2	50	0	9	563	62.6	6	1



2022-23 Florida Football Overall Team Statistics All games

Team Statistics

	UF	OPP
Scoring	45	52
Points per game	22.5	26.0
Points Off Turnovers	8	20
First Downs	35	42
Rushing	19	19
Passing	16	22
Penalty	0	1
Rushing Yardage	419	300
Yards gained rushing	432	361
Yards lost rushing	13	61
Rushing attempts	69	77
Average per rush	6.1	3.9
Average per game	209.5	150.0
TDs Rushing	5	3
Passing Yardage	311	418
Comp-Att-Int	31-59-2	35-56-2
Average per pass	5.3	7.5
Average per catch	10.0	11.9
Average per game	155.5	209.0
TDs Passing	0	2
Total offense	730	718
Total plays	128	133
Average per play	5.7	5.4
Average per game	365.0	359.0
Kick returns: #-Yards	9-151	2-35
Punt returns: #-Yards	2-1	3-18
Int returns: #-Yards	2-0	2-83
Kick return average	16.8	17.5
Punt return average	0.5	6.0
Int return average	0.0	41.5
Fumbles-Lost	3-1	1-0
Penalties-Yards	10-66	5-25
Average per game	33.0	12.5
Punts-Yards	8-357	7-287
Average per punt	44.6	41.0
Net punt average	42.4	35.1
Kickoffs-Yards	9-563	13-816
Average per kick	62.6	62.8
Net kick average	38.3	44.1
Time of possession / game	27:10	32:51
3rd-down conversion	11/28	12/26
3rd-down pct	39%	46%
4rd-down conversion	3/5	0/2





2022-23 Florida Football Overall Team Statistics All games

	UF	OPP
4rd-down pct	60%	0%
Sacks by-Yards	3-18	1-8
Misc Yards	0	0
Touchdowns scored	5	6
Field goals - attempts	2-2	4-5
On-Side kicks	0-0	0-0
Red-zone scores	(4-4) 100%	(7-10) 70%
Red-zone touchdowns	(4-4) 100%	(4-10) 40%
PAT-attempts	(3-3) 100%	(4-4) 100%
2-point conversion-attempts	(2-2) 100%	(0-3) 0%
Attendance	180792	0
Games / Avg per game	2/90396	0/0
Neutral site games	-	0/0

Score by Periods

Team	1st	2nd	3rd	4th	ОТ	TOT
Florida	10	20	0	15	0	45
Opponents	7	19	16	10	0	52



2022-23 Florida Football Overall Defense Statistics All games

Team Defense

				Ta	ckles		Sacks	Pass	defen	se	Fumble	blk	(d	
##	Player	gp	ua	а	tot	tfl/yds	no-yds	int-yds	brup	qbh	fr-yds	ff	kick	saf
0	Trey Dean III	2	10	11	21	2.5-3	0.5-0		1					
51	Ventrell Miller	2	5	10	15	1.5-3			1	2				
22	Rashad Torrence II	2	9	5	14									
9	Gervon Dexter Sr.	2	5	7	12	0.5-1	0.5-1	1-0	1	1				
1	Brenton Cox Jr.	2	3	9	12	0.5-0				3				
2	Amari Burney	2	7	4	11	1-10	1-10	1-0						
6	Shemar James	2	1	10	11					2				
33	Princely Umanmielen	2	3	4	7	•				1				
94	Tyreak Sapp	2	1	5	6	•				1				
16	Tre'Vez Johnson	2	4	1	5	•		•						
5	Kamari Wilson	2	1	3	4									
27	Jadarrius Perkins	2	2	2	4	•								
13	Donovan McMillon	2	1	2	3	•		•						
52	Antwaun Powell-Ryland Jr.	2	1	2	3	•				1				
24	Avery Helm	2	2	1	3	•								
3	Jason Marshall Jr.	2	2	1	3				1					
28	Devin Moore	2	2	1	3	•								
12	Justus Boone	2	2		2	1-7	1-7	•						
8	Jalen Kimber	2	1	1	2									
15	Anthony Richardson	2	2		2	•								
21	Desmond Watson	2	1	1	2	•								
4	David Reese	2		1	1									
17	Scooby Williams	2		1	1	•				1				
4	Justin Shorter	2	1		1									
45	Marco Ortiz	1		1	1							·		
92	Jalen Lee	2		1	1									
	Totals	2	66	84	150	7-24	3-18	2-0	4	12	0-0	0	0	1
	Opponents	2	56	82	138	5-17	1-8	2-83	6	7	1-47	3	0	0





2022-23 Florida Football Team Game Highs All games

Page 1/1 as of Sep 11, 2022

Florida - Game Highs

RUSHES	39	Utah (09/03/2022)
YARDS RUSHING	283	Utah (09/03/2022)
YARDS PER RUSH	7.3	Utah (09/03/2022)
TD RUSHES	4	Utah (09/03/2022)
PASS ATTEMPTS	35	Kentucky (09/10/2022)
PASS COMPLETIONS	17	Utah (09/03/2022)
YARDS PASSING	168	Utah (09/03/2022)
YARDS PER PASS	7.0	Utah (09/03/2022)
TD PASSES	0	Kentucky (09/10/2022)
	0	Utah (09/03/2022)
TOTAL PLAYS	65	Kentucky (09/10/2022)
TOTAL OFFENSE	451	Utah (09/03/2022)
YARDS PER PLAY	7.2	Utah (09/03/2022)
POINTS	29	Utah (09/03/2022)
SACKS BY	3	Kentucky (09/10/2022)
FIRST DOWNS	23	Utah (09/03/2022)
PENALTIES	7	Utah (09/03/2022)
PENALTY YARDS	38	Utah (09/03/2022)
TURNOVERS	2	Kentucky (09/10/2022)
PUNTS	5	Kentucky (09/10/2022)
PUNTING AVG	47.4	Kentucky (09/10/2022)
LONG PUNT	54	Kentucky (09/10/2022)
PUNTS INSIDE 20	3	Kentucky (09/10/2022)
LONG PUNT RETURN	3	Kentucky (09/10/2022)





2022-23 Florida Football Opponent Match Highs All games

Page 1/1 as of Sep 11, 2022

Opponent - Game Highs

Opponent - dame nighs		
RUSHES	39	Utah (09/03/2022)
YARDS RUSHING	230	Utah (09/03/2022)
YARDS PER RUSH	5.9	Utah (09/03/2022)
TD RUSHES	2	Utah (09/03/2022)
PASS ATTEMPTS	32	Utah (09/03/2022)
PASS COMPLETIONS	22	Utah (09/03/2022)
YARDS PASSING	216	Utah (09/03/2022)
YARDS PER PASS	8.4	Kentucky (09/10/2022)
TD PASSES	1	Kentucky (09/10/2022)
	1	Utah (09/03/2022)
TOTAL PLAYS	71	Utah (09/03/2022)
TOTAL OFFENSE	446	Utah (09/03/2022)
YARDS PER PLAY	6.3	Utah (09/03/2022)
POINTS	26	Kentucky (09/10/2022)
	26	Utah (09/03/2022)
SACKS BY	1	Kentucky (09/10/2022)
FIRST DOWNS	25	Utah (09/03/2022)
PENALTIES	3	Utah (09/03/2022)
PENALTY YARDS	15	Utah (09/03/2022)
TURNOVERS	1	Kentucky (09/10/2022)
	1	Utah (09/03/2022)
PUNTS	5	Kentucky (09/10/2022)
PUNTING AVG	46.5	Utah (09/03/2022)
LONG PUNT	48	Utah (09/03/2022)
PUNTS INSIDE 20	1	Kentucky (09/10/2022)
LONG PUNT RETURN	10	Utah (09/03/2022)





2022-23 Florida Football Team Match Lows All games

Page 1/1 as of Sep 11, 2022

Florida - Game Lows

DUCHEC	20	Kanturala, (00/10/2022)
RUSHES	30	2 2 2 3 (22.2.2.2.2.2.2.2.2.2.2.2.2.2.2.2.2.2.2
YARDS RUSHING	136	
YARDS PER RUSH	4.5	Kentucky (09/10/2022)
TD RUSHES	1	Kentucky (09/10/2022)
PASS ATTEMPTS	24	Utah (09/03/2022)
PASS COMPLETIONS	14	Kentucky (09/10/2022)
YARDS PASSING	143	Kentucky (09/10/2022)
YARDS PER PASS	4.1	Kentucky (09/10/2022)
TD PASSES	0	Kentucky (09/10/2022)
	0	Utah (09/03/2022)
TOTAL PLAYS	63	Utah (09/03/2022)
TOTAL OFFENSE	279	Kentucky (09/10/2022)
YARDS PER PLAY	4.3	Kentucky (09/10/2022)
POINTS	16	Kentucky (09/10/2022)
SACKS BY	0	Utah (09/03/2022)
FIRST DOWNS	12	Kentucky (09/10/2022)
PENALTIES	3	Kentucky (09/10/2022)
PENALTY YARDS	28	Kentucky (09/10/2022)
INTERCEPTIONS BY	1	Kentucky (09/10/2022)
	1	Utah (09/03/2022)
PUNTS	3	Utah (09/03/2022)
PUNTING AVG	40.0	Utah (09/03/2022)
LONG PUNT	42	Utah (09/03/2022)
PUNTS INSIDE 20	2	Utah (09/03/2022)
LONG PUNT RETURN	0	Utah (09/03/2022)





2022-23 Florida Football Opponent Match Lows All games

Page 1/1 as of Sep 11, 2022

Opponent - Game Lows

Opponent - dame Lows		
RUSHES	38	Kentucky (09/10/2022)
YARDS RUSHING	70	Kentucky (09/10/2022)
YARDS PER RUSH	1.8	Kentucky (09/10/2022)
TD RUSHES	1	Kentucky (09/10/2022)
PASS ATTEMPTS	24	Kentucky (09/10/2022)
PASS COMPLETIONS	13	Kentucky (09/10/2022)
YARDS PASSING	202	Kentucky (09/10/2022)
YARDS PER PASS	6.8	Utah (09/03/2022)
TD PASSES	1	Kentucky (09/10/2022)
	1	Utah (09/03/2022)
TOTAL PLAYS	62	Kentucky (09/10/2022)
TOTAL OFFENSE	272	Kentucky (09/10/2022)
YARDS PER PLAY	4.4	Kentucky (09/10/2022)
POINTS	26	1
	26	Utah (09/03/2022)
SACKS BY	0	Utah (09/03/2022)
FIRST DOWNS	17	Kentucky (09/10/2022)
PENALTIES	2	Kentucky (09/10/2022)
PENALTY YARDS	10	Kentucky (09/10/2022)
INTERCEPTIONS BY	0	Utah (09/03/2022)
PUNTS	2	Utah (09/03/2022)
PUNTING AVG	38.8	Kentucky (09/10/2022)
LONG PUNT	44	, (, - ,
PUNTS INSIDE 20	0	Utah (09/03/2022)
LONG PUNT RETURN	8	Kentucky (09/10/2022)





2022-23 Florida Football Individual Game Highs All games

Page 1/1 as of Sep 11, 2022

Florida - Individual Game Highs

- ioiida iiidiiidaa odiiio iiigiio		
RUSHES	12	Montrell Johnson Jr. vs Utah (09/03/2022)
YARDS RUSHING	106	Anthony Richardson vs Utah (09/03/2022)
TD RUSHES	3	Anthony Richardson vs Utah (09/03/2022)
LONG RUSH	45	Anthony Richardson vs Utah (09/03/2022)
PASS ATTEMPTS	35	Anthony Richardson vs Kentucky (09/10/2022)
PASS COMPLETIONS	17	Anthony Richardson vs Utah (09/03/2022)
YARDS PASSING	168	Anthony Richardson vs Utah (09/03/2022)
TD PASSES	none	
LONG PASS	28	Anthony Richardson vs Kentucky (09/10/2022)
RECEPTIONS	6	Xzavier Henderson vs Kentucky (09/10/2022)
	6	Xzavier Henderson vs Utah (09/03/2022)
YARDS RECEIVING	67	Ricky Pearsall vs Utah (09/03/2022)
TD RECEPTIONS	none	
LONG RECEPTION	28	Xzavier Henderson vs Kentucky (09/10/2022)
PUNTS	5	Jeremy Crawshaw vs Kentucky (09/10/2022)
PUNTING AVG	47.4	Jeremy Crawshaw vs Kentucky (09/10/2022)
LONG PUNT	54	Jeremy Crawshaw vs Kentucky (09/10/2022)
PUNTS INSIDE 20	3	Jeremy Crawshaw vs Kentucky (09/10/2022)
LONG PUNT RETURN	3	Xzavier Henderson vs Kentucky (09/10/2022)
LONG KICKOFF RETURN	22	Ja'Markis Weston vs Kentucky (09/10/2022)
TACKLES	12	Trey Dean III vs Utah (09/03/2022)
SACKS	1	Justus Boone vs Kentucky (09/10/2022)
	1	Amari Burney vs Kentucky (09/10/2022)
TACKLES FOR LOSS		Trey Dean III vs Kentucky (09/10/2022)



2022-23 Florida Football Individual Statistics All games

Rushing

Player	gp	att	gain	loss	net	avg	td	lg	avg/g
Montrell Johnson Jr.	2	19	138	1	137	7.2	1	40	68.5
Nay'Quan Wright	2	18	66	3	63	3.5	0	14	31.5
Anthony Richardson	2	17	118	8	110	6.5	3	45	55.0
Trevor Etienne	2	14	110	0	110	7.9	1	21	55.0
Team	2	1	0	1	-1	-1.0	0	0	-0.5
Total	2	69	432	13	419	6.1	5	45	209.5
Opponents	2	77	361	61	300	3.9	3	29	150.0

Passing

Player	gp	effic	comp-att-int	pct	yds	td	lg	avg/g
Anthony Richardson	2	90.0	31-59-2	52.5	311	0	28	155.5
Total	2	90.0	31-59-2	52.5	311	0	28	155.5
Opponents	2	129.8	35-56-2	62.5	418	2	55	209.0

Receiving

Player	gp	no.	yds	avg	td	lg	avg/g
Xzavier Henderson	2	12	91	7.6	0	28	45.5
Ricky Pearsall	2	6	106	17.7	0	24	53.0
Justin Shorter	2	4	51	12.8	0	16	25.5
Keon Zipperer	2	3	28	9.3	0	13	14.0
Montrell Johnson Jr.	2	2	17	8.5	0	14	8.5
Trevor Etienne	2	2	9	4.5	0	7	4.5
Dante Zanders	2	1	4	4.0	0	4	2.0
Daejon Reynolds	2	1	5	5.0	0	5	2.5
Total	2	31	311	10.0	0	28	155.5
Opponents	2	35	418	11.9	2	55	209.0

Punt Returns

Player	no.	yds	avg	td	lg
Xzavier Henderson	2	1	0.5	0	3
Total	2	1	0.5	0	3
Opponents	3	18	6.0	0	10

Interceptions

Player	no.	yds	avg	td	lg
Amari Burney	1	0	0.0	0	0
Gervon Dexter Sr.	1	0	0.0	0	0
Total	2	0	0.0	0	0
Opponents	2	83	41.5	1	65

Kick Returns

Player	no.	yds	avg	td	lg
Xzavier Henderson	4	67	16.8	0	19
Ja'Markis Weston	3	54	18.0	0	22
Trevor Etienne	2	30	15.0	0	19
Total	9	151	16.8	0	22
Opponents	2	35	17.5	0	18

Fumble Returns

Player	no.	yds	avg	td	lg
Total	0	0	0.0	0	0
Opponents	1	47	47.0	0	47

Scoring

				PA	T				
Player	td	fg	kick	rush	rcv	pass	dxp	saf	pts
Anthony Richardson	3	-	-	-	-	2	-	-	18
Adam Mihalek	-	2-2	3-3	-	-	-	-	-	9
Trevor Etienne	1	-	-	-	1	-	-	-	8
Montrell Johnson Jr.	1	-	-	-	-	-	-	-	6
Ja'Quavion Fraziars	-	-	-	-	1	-	-	-	2
Total	5	2-2	3-3	0	2	2	0	1	45
Opponents	6	4-5	4-4	0	0	0	0	0	52

Field Goals

Player	fg	pct.	01-19	20-29	30-39	40-49	50-99	lg	blk
Adam Mihalek	2-2	100.0	0-0	0-0	1-1	0-0	1-1	50	0
Opponents	4-5	80.0	0-0	2-2	1-2	1-1	0-0	43	0

FG Sequence

Team Name	Florida	Opponents
Kentucky	(39),(50)	(24),38,(26)
Utah		(43),(31)

Numbers in (parentheses) indicate field goal was made

Total Offense

Player	g	plays	rush	pass	total	avg/g
Anthony Richardson	2	76	110	311	421	210.5
Montrell Johnson Jr.	2	19	137	0	137	68.5
Trevor Etienne	2	14	110	0	110	55.0
Nay'Quan Wright	2	18	63	0	63	31.5
Team	2	0	-1	0	-1	-0.5
Total	2	128	419	311	730	365.0
Opponents	2	133	300	418	718	359.0

Punting

Player	no.	yds	avg	lg	tb	fc	i20	50+	blk
Jeremy Crawshaw	8	357	44.6	54	0	5	5	1	0
Total	8	357	44.6	54	0	5	5	1	0
Opponents	7	287	41.0	48	2	3	1	0	0

Kickoffs

Player	no.	yds	avg	tb	ob	retn	net	ydln
Adam Mihalek	9	563	62.6	6	1			
Total	9	563	62.6	6	1	2	38.3	26
Opponents	13	816	62.8	4	0	9	44.1	20





2022-23 Florida Football Individual Statistics All games

All Purpose

Player	g	rush	rcv	pr	kr	ir	total	avg/g
Xzavier Henderson	2	0	91	1	67	0	159	79.5
Montrell Johnson Jr.	2	137	17	0	0	0	154	77.0
Trevor Etienne	2	110	9	0	30	0	149	74.5
Anthony Richardson	2	110	0	0	0	0	110	55.0
Ricky Pearsall	2	0	106	0	0	0	106	53.0
Nay'Quan Wright	2	63	0	0	0	0	63	31.5
Ja'Markis Weston	2	0	0	0	54	0	54	27.0
Justin Shorter	2	0	51	0	0	0	51	25.5
Keon Zipperer	2	0	28	0	0	0	28	14.0
Daejon Reynolds	2	0	5	0	0	0	5	2.5
Dante Zanders	2	0	4	0	0	0	4	2.0
Team	2	-1	0	0	0	0	-1	-0.5
Total	2	419	311	1	151	0	882	441.0
Opponents	2	300	418	18	35	83	854	427.0





2022-23 Florida Football Combined Team Statistics All games

Team Results

_					
	Date	Opponent		Score	Att.
	09/03/2022	Utah	W	29-26	90799
*	09/10/2022	Kentucky	L	16-26	89993

Rushing

Player	gp	att	gain	loss	net	avg	td	lg	avg/g
Montrell Johnson Jr.	2	19	138	1	137	7.2	1	40	68.5
Anthony Richardson	2	17	118	8	110	6.5	3	45	55.0
Trevor Etienne	2	14	110	0	110	7.9	1	21	55.0
Nay'Quan Wright	2	18	66	3	63	3.5	0	14	31.5
Team	2	1	0	1	-1	-1.0	0	0	-0.5
Total	2	69	432	13	419	6.1	5	45	209.5
Opponents	2	77	361	61	300	3.9	3	29	150.0

Passing

Player	gp	effic	comp-att-int	pct	yds	td	lg	avg/g
Anthony Richardson	2	90.0	31-59-2	52.5	311	0	28	155.5
Total	2	90.0	31-59-2	52.5	311	0	28	155.5
Opponents	2	129.8	35-56-2	62.5	418	2	55	209.0

Receiving

Player	gp	no.	yds	avg	td	lg	avg/g
Xzavier Henderson	2	12	91	7.6	0	28	45.5
Ricky Pearsall	2	6	106	17.7	0	24	53.0
Justin Shorter	2	4	51	12.8	0	16	25.5
Keon Zipperer	2	3	28	9.3	0	13	14.0
Montrell Johnson Jr.	2	2	17	8.5	0	14	8.5
Trevor Etienne	2	2	9	4.5	0	7	4.5
Dante Zanders	2	1	4	4.0	0	4	2.0
Daejon Reynolds	2	1	5	5.0	0	5	2.5
Total	2	31	311	10.0	0	28	155.5
Opponents	2	35	418	11.9	2	55	209.0

Game Records

Record	Overall	Home	Away	Neutral
ALL GAMES	1-1	1-1	0-0	0-0
CONFERENCE	0-1	0-1	0-0	0-0
NON-CONFERENCE	1-0	1-0	0-0	0-0

Team Statistics

	UF	OPP
First Downs	35	42
Rushing	19	19
Passing	16	22
Penalty	0	1
Rushing Yardage	419	300
Rushing attempts	69	77
Average per rush	6.1	3.9
Average per game	209.5	150.0
TDs Rushing	5	3
Passing Yardage	311	418
Comp-Att-Int	31-59-2	35-56-2
Average per pass	5.3	7.5
Average per catch	10.0	11.9
Average per game	155.5	209.0
TDs Passing	0	2
Total offense	730	718
Average per play	5.7	5.4
Average per game	365.0	359.0
Kick returns: #-Yards	9-151	2-35
Punt returns: #-Yards	2-1	3-18
Int returns: #-Yards	2-0	2-83
Fumbles-Lost	3-1	1-0
Penalties-Yards	10-66	5-25
Punts-Avg	8-44.6	7-41.0
Time of possession / game	27:10	32:51
3rd-down conversion	11/28	12/26
4rd-down conversion	3/5	0/2
PAT-attempts	(3-3) 100%	(4-4) 100%
2-point conversion-attempts	(2-2) 100%	(0-3) 0%

Interceptions

Player	no.	yds	avg	td	lg
Amari Burney	1	0	0.0	0	0
Gervon Dexter Sr.	1	0	0.0	0	0
Total	2	0	0.0	0	0
Opponents	2	83	41.5	1	65





2022-23 Florida Football Combined Team Statistics All games

Field Goals

Playe r	fg	pct.	01-19	20-29	30-39	40-49	50-99	lg	blk
Ada m Mihal ek	2-2	100.0	0-0	0-0	1-1	0-0	1-1	50	0
Opp onen ts	4-5	80.0	0-0	2-2	1-2	1-1	0-0	43	0

Scoring

	PAT								
Player	td	fg	kick	rush	rcv	pass	dxp	saf	pts
Anthony Richardson	3	-	-	-	-	2	-	-	18
Adam Mihalek	-	2-2	3-3	-	-	-	-	-	9
Trevor Etienne	1	-	-	-	1	-	-	-	8
Montrell Johnson Jr.	1	-	-	-	-	-	-	-	6
Ja'Quavion Fraziars	-	-	-	-	1	-	-	-	2
Total	5	2-2	3-3	0	2	2	0	1	45
Opponents	6	4-5	4-4	0	0	0	0	0	52

Score by Periods

Team	1st	2nd	3rd	4th	ОТ	TOT
Florida	10	20	0	15	0	45
Opponents	7	19	16	10	0	52

Punting

Player	no.	yds	avg	lg	tb	fc	i20	50+	blk
Jeremy Crawshaw	8	357	44.6	54	0	5	5	1	0
Total	8	357	44.6	54	0	5	5	1	0
Opponents	7	287	41.0	48	2	3	1	0	0

Punt Returns

Player	no.	yds	avg	td	lg
Xzavier Henderson	2	1	0.5	0	3
Total	2	1	0.5	0	3
Opponents	3	18	6.0	0	10

Kick Returns

Player	no.	yds	avg	td	lg
Xzavier Henderson	4	67	16.8	0	19
Ja'Markis Weston	3	54	18.0	0	22
Trevor Etienne	2	30	15.0	0	19
Total	9	151	16.8	0	22
Opponents	2	35	17.5	0	18

All Purpose

Player	g	rush	rcv	pr	kr	ir	total	avg/g
Xzavier Henderson	2	0	91	1	67	0	159	79.5
Montrell Johnson Jr.	2	137	17	0	0	0	154	77.0
Trevor Etienne	2	110	9	0	30	0	149	74.5
Anthony Richardson	2	110	0	0	0	0	110	55.0
Ricky Pearsall	2	0	106	0	0	0	106	53.0
Nay'Quan Wright	2	63	0	0	0	0	63	31.5
Ja'Markis Weston	2	0	0	0	54	0	54	27.0
Justin Shorter	2	0	51	0	0	0	51	25.5
Keon Zipperer	2	0	28	0	0	0	28	14.0
Daejon Reynolds	2	0	5	0	0	0	5	2.5
Dante Zanders	2	0	4	0	0	0	4	2.0
Total	2	419	311	1	151	0	882	441.0
Opponents	2	300	418	18	35	83	854	427.0

Total Offense

Player	g	plays	rush	pass	total	avg/g
Anthony Richardson	2	76	110	311	421	210.5
Montrell Johnson Jr.	2	19	137	0	137	68.5
Trevor Etienne	2	14	110	0	110	55.0
Nay'Quan Wright	2	18	63	0	63	31.5
Total	2	128	419	311	730	365.0
Opponents	2	133	300	418	718	359.0

Team Defense

			Tackles		Sacks	Pass defense			Fumbles		blkd		
##	Player	gp	ua	а	tot	tfl/yds	no-yds	int-yds	brup	qbh	fr-yds	ff	kick saf
0	Trey Dean III	2	10	11	21	2.5-3	0.5-0		1				
51	Ventrell Miller	2	5	10	15	1.5-3			1	2			
22	Rashad Torrence II	2	9	5	14								





2022-23 Florida Football Combined Team Statistics All games

				Ta	ckles		Sacks	Pass	defens	se	Fumble	es	blk	d
##	Player	gp	ua	а	tot	tfl/yds	no-yds	int-yds	brup	qbh	fr-yds	ff	kick	saf
9	Gervon Dexter Sr.	2	5	7	12	0.5-1	0.5-1	1-0	1	1				
1	Brenton Cox Jr.	2	3	9	12	0.5-0				3				
6	Shemar James	2	1	10	11					2				
2	Amari Burney	2	7	4	11	1-10	1-10	1-0						
33	Princely Umanmielen	2	3	4	7					1				
94	Tyreak Sapp	2	1	5	6					1				
16	Tre'Vez Johnson	2	4	1	5									
5	Kamari Wilson	2	1	3	4									
27	Jadarrius Perkins	2	2	2	4									
3	Jason Marshall Jr.	2	2	1	3				1					
28	Devin Moore	2	2	1	3									
13	Donovan McMillon	2	1	2	3									
52	Antwaun Powell-Ryland Jr.	2	1	2	3					1				
24	Avery Helm	2	2	1	3									
8	Jalen Kimber	2	1	1	2									
21	Desmond Watson	2	1	1	2									
12	Justus Boone	2	2		2	1-7	1-7							
15	Anthony Richardson	2	2		2									
92	Jalen Lee	2		1	1									
17	Scooby Williams	2		1	1					1				
45	Marco Ortiz	1		1	1									
4	David Reese	2		1	1									
4	Justin Shorter	2	1		1									·
	Totals	2	66	84	150	7-24	3-18	2-0	4	12	0-0	0	0	1
	Opponents	2	56	82	138	5-17	1-8	2-83	6	7	1-47	3	0	0




2022-23 Florida Football Games Played All games

-	Player	GP-GS	Utah	UK
0	Trey Dean III	2/2	START	START
0	Ja'Quavion Fraziars	2/0	XXX	XXX
1	Ricky Pearsall	2/2	START	START
1	Brenton Cox Jr.	2/2	START	START
2	Amari Burney	2/2	START	START
2	Montrell Johnson Jr.	2/0	XXX	XXX
3	Xzavier Henderson	2/2	START	START
3	Jason Marshall Jr.	2/2	START	START
4	David Reese	2/0	XXX	XXX
4	Justin Shorter	2/2	START	START
5	Nay'Quan Wright	2/2	START	START
5	Kamari Wilson	2/0	XXX	XXX
6	Shemar James	2/2	START	START
7	Trevor Etienne	2/0	XXX	XXX
7	Chris McClellan	2/0	XXX	XXX
8	Jalen Kimber	2/0	XXX	XXX
8	Daejon Reynolds	2/0	XXX	XXX
9	Keon Zipperer	2/1	XXX	START
9	Gervon Dexter Sr.	2/2	START	START
10	Jack Miller III	0/0		
10	Miguel Mitchell	2/0	XXX	XXX
11	Jordan Young	0/0		
11	Jalen Kitna	0/0		
12	Justus Boone	2/0	XXX	XXX
12	Caleb Douglas	0/0		
13	Kyle Engel	0/0		
13	Donovan McMillon	2/0	XXX	XXX
14	Trent Whittemore	2/0	XXX	XXX
14	Chief Borders	2/0	XXX	XXX
15	Anthony Richardson	2/2	START	START
15	Derek Wingo	2/0	XXX	XXX
16	Tre'Vez Johnson	2/0	XXX	XXX
16	Thai Chiaokhiao-Bowman	2/0	XXX	XXX
17	Scooby Williams	2/0	XXX	XXX
17	Max Brown	0/0		
18	Dante Zanders		 START	 XXX
18		2/1	-	
19	Jack Anders Alex Gonzalez	0/0 0/0		
	•			
20	Corey Collier Jr.	2/0	XXX	XXX
21	Lorenzo Lingard	2/0	XXX	XXX
21	Desmond Watson	2/0	XXX	XXX
22	Kahleil Jackson	1/0	XXX	
22	Rashad Torrence II	2/2	START	START
23	Jaydon Hill	0/0	•••	
	Avery Helm	2/2	START	START
25	Ethan Pouncey	1/0		XXX
26	Jeremy Crawshaw	2/0	XXX	XXX
26	Kamar Wilcoxson	1/0		XXX
27	Jadarrius Perkins	2/0	XXX	XXX
28	Devin Moore	2/0	XXX	XXX
29	Isaac Ricks	0/0		
29	Trey Smack	0/0		
30	Diwun Black	2/0	XXX	XXX
30	Taylor Spierto	0/0		
31	Cruz Rushing	0/0		
33	Daniel Cross	0/0		
33	Princely Umanmielen	2/2	START	START
34	Andrew Savaiinaea	0/0		
35	William Sawyer	0/0		
22				



2022-23 Florida Football Games Played All games

##	Player	GP-GS	Utah	UK
36	Cornelius Barnes	0/0		
36	Bryce Capers	0/0		
37	Tyler Waxman	0/0		
37	Javion Toombs	0/0		
38	Carlson Joseph	0/0		
38	Cahron Rackley	0/0		
40	Jacob Watkins	0/0		
40	Gabriel Ortiz	0/0		
41	Justin Curtis	0/0		
42	Kenneth Anyaehie	0/0		
42	Rocco Underwood	2/0	XXX	XXX
44	Jack Pyburn	0/0		
45	Marco Ortiz	1/0	XXX	
45	Eddie Battle	0/0		
46	Jack Brady	0/0		
47	Justin Pelic	0/0		
48	Noah Keeter	2/0	XXX	XXX
49	Adam Mihalek	2/0	XXX	XXX
51	Ventrell Miller	2/2	START	START
52	Antwaun Powell-Ryland Jr.	2/0	XXX	XXX
52	Jalen Farmer	0/0		
53	Chase Whitfield	0/0		
54	O'Cyrus Torrence	2/2	 START	 START
56	Christian Williams	0/0		
57	David Conner	0/0		
58	Austin Barber		XXX	 XXX
59	Hayden Clem	2/0 0/0		
60		0/0		
	Jackson Crozier		•••	
61	Nicolas Flynn Riley Simonds	0/0 0/0		
65		2/2	 START	 START
66	Kingsley Eguakun Jaelin Humphries	1/0		XXX
66 67	Jake Slaughter Richie Leonard IV	1/0	XXX	 XXX
		2/0	XXX	
70	Michael Tarquin	2/2	START	START
72	Josh Braun Mark Pitts	0/0		•••
73		0/0		
74	Will Harrod	0/0		
75	Kamryn Waites	2/0	XXX	XXX
76	Richard Gouraige	2/2	START	START
77	Ethan White	2/2	START	START
78	Yousef Mugharbil	0/0		
79	Jordan Herman	0/0		
80	Zak Sedaros	0/0		
81	Arlis Boardingham	0/0		
82	Ja'Markis Weston	2/0	XXX	XXX
84	Nick Elksnis	2/0	XXX	XXX
85	Scott Isacks III	0/0		
86	Jordan Pouncey	2/0	XXX	XXX
87	Jonathan Odom	0/0		
88	Marcus Burke	1/0	XXX	
89	Hayden Hansen	0/0		
90	Chris Thomas Jr.	0/0		
92	Jalen Lee	2/2	START	START
93	Keenan Landry	0/0		
	Tyreak Sapp	2/0	XXX	XXX
94		: 0.0		:
94 95	Jamari Lyons	0/0		
	Jamari Lyons Travis Freeman	0/0		
95		:		







2022-23 Florida Football Total Tackles Game-by-Game All games

Total Tackles

Player	S-A	Total	lltah	UK
Trey Dean III	10-11	21	6-6	4-5
Ventrell Miller	5-10	15	3-6	2-4
Rashad Torrence II	9-5	14	5-2	4-3
Gervon Dexter Sr.	5-7	12	2-3	3-4
Brenton Cox Jr.	3-9	12	3-7	0-2
Amari Burney	7-4	11	6-1	1-3
Shemar James	1-10	11	0-4	1-6
Princely Umanmielen	3-4	7	0-3	3-1
Tyreak Sapp	1-5	6	0-3	1-2
Tre'Vez Johnson	4-1	5	3-0	1-1
Jadarrius Perkins	2-2	4	1-1	1-1
Kamari Wilson	1-3	4	0-2	1-1
Jason Marshall Jr.	2-1	3	1-0	1-1
Devin Moore	2-1	3	1-0	1-1
Avery Helm	2-1	3	0-1	2-0
Antwaun Powell-Ryland Jr.	1-2	3	1-1	0-1
Donovan McMillon	1-2	3	1-1	0-1
Justus Boone	2-0	2	-	2-0
Anthony Richardson	2-0	2	1-0	1-0
Desmond Watson	1-1	2	1-1	-
Jalen Kimber	1-1	2	1-1	-
Justin Shorter	1-0	1	-	1-0
Scooby Williams	0-1	1	-	0-1
David Reese	0-1	1	0-1	-
Marco Ortiz	0-1	1	0-1	DNP
Jalen Lee	0-1	1	0-1	-





2022-23 Florida Football Rushing/Receiving Game-by-Game All games

Rushing

Player	No-Yds/TD	Utah	UK
Montrell Johnson Jr.	19-137/1	12-75/1	7-62/0
Nay'Quan Wright	18-63/0	10-39/0	8-24/0
Anthony Richardson	17-110/3	11-106/3	6-4/0
Trevor Etienne	14-110/1	5-64/0	9-46/1

Receiving

Player	No-Yds/TD	Utah	UK
Xzavier Henderson	12-91/0	6-41/0	6-50/0
Ricky Pearsall	6-106/0	4-67/0	2-39/0
Justin Shorter	4-51/0	2-25/0	2-26/0
Keon Zipperer	3-28/0	1-7/0	2-21/0
Montrell Johnson Jr.	2-17/0	1-14/0	1-3/0
Trevor Etienne	2-9/0	2-9/0	-
Daejon Reynolds	1-5/0	1-5/0	-
Dante Zanders	1-4/0	-	1-4/0



2022-23 Florida Football Returns Game-by-Game All games

Punt Returns

Player	No-Yds	Utah	UK
Xzavier Henderson	2-1	-	2-1

Kick Returns

Player	No-Yds	Utah	UK
Xzavier Henderson	4-67	3-49	1-18
Ja'Markis Weston	3-54	2-32	1-22
Trevor Etienne	2-30	-	2-30

Interceptions Returns

Player	No-Yds	Utah	UK
Amari Burney	1-0	1-0	-
Gervon Dexter Sr.	1-0	-	1-0

Fumble Returns

Player No-Yds Utah UK





2022-23 Florida Football Sacks Game-by-Game All games

Player	UA-A	Total	Utah	UK
Amari Burney	1-0	1	-	1-10
Justus Boone	1-0	1	-	1-7
Trey Dean III	0-1	0.5	-	0.5-0
Gervon Dexter Sr.	0-1	0.5	-	0.5-1





2022-23 Florida Football Tackles For Loss Game-by-Game All games

Player	UA-A	Total	Utah	UK
Trey Dean III	2-1	2.5	1.0-2	1.5-1
Ventrell Miller	1-1	1.5	0.5-1	1.0-2
Amari Burney	1-0	1.0	-	1.0-10
Justus Boone	1-0	1.0	-	1.0-7
Brenton Cox Jr.	0-1	0.5	0.5-0	-
Gervon Dexter Sr.	0-1	0.5	-	0.5-1



2022-23 Florida Football Fumbles Game-by-Game All games

Fumbles

Player	No-Lost	Utah	UK
Montrell Johnson Jr.	1-1	1-1	-
Trevor Etienne	1-0	1-0	-
Anthony Richardson	1-0	-	1-0

Fumbles Forced

Player Number Utah UK

Fumbles Recovered

Player Number Utah UK





2022-23 Florida Football Passing Game-by-Game All games

Page 1/1 as of Sep 11, 2022

#15 Anthony Richardson	Comp	Att	Int	Pct	Yards	TD	Long	Sacked	Effic.
Utah	17	24	0	70.8	168	0	23	0-0	129.6
Kentucky	14	35	2	40.0	143	0	28	1-8	62.9
Totals	31	59	2	52.5	311	0	28	1-8	90.0





2022-23 Florida Football Red-Zone Results All games

Page 1/1 as of Sep 11, 2022

Florida Inside Opponent Red-Zone

	Times	Times	Total		Rush	Pass	FGs	Fa	iled t	0 S	core in	side	RZ			
Date	Opponent		Score	In RZ	Scored	Pts	TDs	TDs	TDs	Made	FGA	Down	Int	Fumb	Half	Game
09/03/2022	Utah	W	29-26	3	3	22	3	3	0	0	0	0	0	0	0	0
09/10/2022	Kentucky	L	16-26	1	1	8	1	1	0	0	0	0	0	0	0	0
	Totals 4 of	4 (10	0.0%)	4	4	30	4	4	0	0	0	0	0	0	0	0

Opponents Inside Florida Red-Zone

		Times	Times	Total		Rush	Pass	FGs	Fa	iled t	0 S	core in	side	RZ		
Date	Opponent		Score	In RZ	Scored	Pts	TDs	TDs	TDs	Made	FGA	Down	Int	Fumb	Half	Game
09/03/2022	Utah	W	29-26	6	4	23	3	2	1	1	1	1	1	0	0	0
09/10/2022	Kentucky	L	16-26	4	3	12	1	1	0	2	3	0	0	0	0	0
	Totals 7 of	10 (7	(0.0%)	10	7	35	4	3	1	3	4	1	1	0	0	0



2022-23 Florida Football Tackles Breakdown All games

All Tackles

Player	Total	Rush	Pass	Sack	ко	Punt	Int	Fumb	FF	Other
Trey Dean III	21	0	0	2.5	0	0	0	0	0	18.5
Ventrell Miller	15	0	0	1.5	0	0	0	0	0	13.5
Rashad Torrence II	14	0	0	0	0	0	0	0	0	14
Gervon Dexter Sr.	12	0	0	0.5	0	0	0	0	0	11.5
Brenton Cox Jr.	12	0	0	0.5	0	0	0	0	0	11.5
Shemar James	11	0	0	0	0	0	0	0	0	11
Amari Burney	11	0	0	1	0	0	0	0	0	10
Princely Umanmielen	7	0	0	0	0	0	0	0	0	7
Tyreak Sapp	6	0	0	0	0	0	0	0	0	6
Tre'Vez Johnson	5	0	0	0	0	0	0	0	0	5
Kamari Wilson	4	0	0	0	0	0	0	0	0	4
Jadarrius Perkins	4	0	0	0	0	0	0	0	0	4
Jason Marshall Jr.	3	0	0	0	0	0	0	0	0	3
Devin Moore	3	0	0	0	0	0	0	0	0	3
Donovan McMillon	3	0	0	0	0	0	0	0	0	3
Antwaun Powell-Ryland Jr.	3	0	0	0	0	0	0	0	0	3
Avery Helm	3	0	0	0	0	0	0	0	0	3
Jalen Kimber	2	0	0	0	0	0	0	0	0	2
Desmond Watson	2	0	0	0	0	0	0	0	0	2
Justus Boone	2	0	0	1	0	0	0	0	0	1
Anthony Richardson	2	0	0	0	0	0	0	0	0	2
Jalen Lee	1	0	0	0	0	0	0	0	0	1
Scooby Williams	1	0	0	0	0	0	0	0	0	1
Marco Ortiz	1	0	0	0	0	0	0	0	0	1
David Reese	1	0	0	0	0	0	0	0	0	1
Justin Shorter	1	0	0	0	0	0	0	0	0	1
Total	150	0	0	7	0	0	0	0	0	143

Rushing Tackles

- tabiling rackies										
Player	No.									
Total	0									

Passing Tackles

	Player	No.
l	Total	0

Special Teams Tackles

Player	Total	ко	Punt
Total	0	0	0

Kickoff return Tackles

Mickell I cealli	idelies
Player	No.
Total	0

Punt Return Tackles

Player	No.
Total	0





2022-23 Florida Football By Quarter Statistics All games

Page 1/1 as of Sep 11, 2022

3rd-Down Conversions

Date	Opponent Score		Overall 1		1st	1st Qtr		2nd Qtr		Qtr	4th Qtr		Overtime		
09/03/2022	Utah	W	29-26	7-12	58.3	3-5	60.0	0-1	0.0	1-2	50.0	3-4	75.0	0-0	0.0
09/10/2022	Kentucky	L	16-26	4-16	25.0	0-3	0.0	2-5	40.0	2-4	50.0	0-4	0.0	0-0	0.0
	Florida			11-28	39.3	3-8	37.5	2-6	33.3	3-6	50.0	3-8	37.5	0-0	0.0
Opponents				12-26	46.2	2-5	40.0	2-7	28.6	2-5	40.0	6-9	66.7	0-0	0.0

4th-Down Conversions

Date	Opponent		Score	Ov	erall	1s ⁻	t Qtr	2nd	Qtr	3rd	Qtr	4tł	n Qtr	Overt	ime
09/03/2022	Utah	W	29-26	2-2	100.0	1-1	100.0	0-0	0.0	0-0	0.0	1-1	100.0	0-0	0.0
09/10/2022	Kentucky	L	16-26	1-3	33.3	0-0	0.0	0-0	0.0	0-0	0.0	1-3	33.3	0-0	0.0
	Florida			3-5	60.0	1-1	100.0	0-0	0.0	0-0	0.0	2-4	50.0	0-0	0.0
Opponents			0-2	0.0	0-0	0.0	0-1	0.0	0-1	0.0	0-0	0.0	0-0	0.0	

Time of Possession

Date	Opponent		Score	Overall	1st Qtr	2nd Qtr	3rd Qtr	4th Qtr	Overtime
09/03/2022	Utah	W	29-26	27:43	11:25	04:45	03:51	07:42	00:00
09/10/2022	Kentucky	L	16-26	26:36	04:41	09:26	06:25	06:04	00:00
	Florida		Total	54:19	16:06	14:11	10:16	13:46	00:00
			Avg.	27:10	08:03	07:06	05:08	06:53	00:00
	Opponents		Total	65:41	10:28	19:15	18:05	17:53	00:00
			Avg.	32:51	05:14	09:38	09:03	08:56	00:00





2022-23 Florida Football Team Game-by-Game Comparison All games

Page 1/1 as of Sep 11, 2022

		First Downs				Rushing	Passing		Total Offense	Return	Turn-
Opponent	Score	Total	Rush	Pass	Pen	Number-Yards	Comp-AttInt	Yards	Plays-Yards	Yards	Overs
Utah	29-26	23 / 25	14 / 13	9 / 12	0/0	39-283 / 39-230	17-24-0 / 22-32-1	168 / 216	63-451 / 71-446	81 / 92	1/1
Kentucky	16-26	12 / 17	5/6	7 / 10	0/1	30-136 / 38-70	14-35-2 / 13-24-1	143 / 202	65-279 / 62-272	71 / 91	2/1
Totals	45-52	35 / 42	19 / 19	16 / 22	0/1	69-419 / 77-300	31-59-2 / 35-56-2	311 / 418	128-730 / 133-718	152 / 183	3 / 2

	3rd Down	4th Down	Time of	ТОР	Avg	Avg	Avg	Punting	Penalties	
Opponents	Conversion	Conversion	Possession	Margin	Yds/Rush	Yds/Pass	Yds/Play	Number-Avg	Number-Yards	Sacks
Utah	7-12 / 8-13	2-2 / 0-1	27:43 / 32:17	-04:34	7.3 / 5.9	7.0 / 6.8	7.2 / 6.3	3-40.0 / 2-46.5	7-38.0 / 3-15.0	0/0
Kentucky	4-16 / 4-13	1-3 / 0-1	26:36 / 33:24	-06:48	4.5 / 1.8	4.1 / 8.4	4.3 / 4.4	5-47.4 / 5-38.8	3-28.0 / 2-10.0	3/1
Totals	11-28 / 12-26	3-5 / 0-2	54:19 / 65:41	-11:22	6.1 / 3.9	5.3 / 7.5	5.7 / 5.4	8-44.6 / 7-41.0	10-66.0 / 5-25.0	3 / 1

Note: Game totals are displayed in the format TEAM/OPPONENT for each category





2022-23 Florida Football Results and Comparison All games

Page 1/1 **as of Sep 11, 2022**

	Date	Opponent		Score	Overall	Conf	Time	Attend
	09/03/2022	Utah	W	29-26	1-0	0-0	3:27	90799
*	09/10/2022	Kentucky	L	16-26	1-1	0-1	3:36	89993

		First Downs				Rushing	Passing		Total Offense	Return	Turn-
Opponent	Score	Total	Rush	Pass	Pen	Number-Yards	Comp-AttInt	Yards	Plays-Yards	Yards	Overs
Utah	29-26	23 / 25	14 / 13	9/12	0/0	39-283 / 39-230	17-24-0 / 22-32-1	168 / 216	63-451 / 71-446	81 / 92	1/1
Kentucky	16-26	12 / 17	5/6	7 / 10	0/1	30-136 / 38-70	14-35-2 / 13-24-1	143 / 202	65-279 / 62-272	71 / 91	2/1
Totals	45-52	35 / 42	19 / 19	16 / 22	0/1	69-419 / 77-300	31-59-2 / 35-56-2	311 / 418	128-730 / 133-718	152 / 183	3 / 2





2022-23 Florida Football All-Purpose Yards Game-by-Game All games

Player	Total	Utah	UK
Xzavier Henderson	159	90	69
Montrell Johnson Jr.	154	89	65
Trevor Etienne	149	73	76
Anthony Richardson	110	106	4
Ricky Pearsall	106	67	39
Nay'Quan Wright	63	39	24
Ja'Markis Weston	54	32	22
Justin Shorter	51	25	26
Keon Zipperer	28	7	21
Daejon Reynolds	5	5	-
Dante Zanders	4	-	4







131 Teams 10 Conferences 42 Bowls 25 Awards

collegepressbox is the official media website for Division I football

Access and download game notes, quotes, statistics, media guides, headshots, logos and more for all FBS schools, conferences, postseason games, awards and the College Football Playoff

For access, please register for an account at: collegepressbox.com/register



